STRATEGIC PLANNING, SUSTAINABILITY AND TRANSPORTATION COMMITTEE MEETING

Date: Tuesday 5 February 2019

Time: 6.30 pm

Venue: Town Hall, High Street, Maidstone

Membership:

Councillors D Burton (Chairman), Clark, Cox, Field, Garten, Mrs Grigg (Vice-Chairman), Munford, Parfitt-Reid and de Wiggondene-Sheppard

The Chairman will assume that all Members will read the reports before attending the meeting. Officers are asked to assume the same when introducing reports.

AGENDA Page No. 1. Apologies for Absence 2. Notification of Substitute Members 3. **Urgent Items** 4. Notification of Visiting Members 5. Disclosures by Members and Officers 6. Disclosures of Lobbying 7. To consider whether any items should be taken in private because of the possible disclosure of exempt information 8. Minutes of the meeting held on 8 January 2019 1 - 6 9. Presentation of Petitions (if any) 10. Questions and answer session for members of the public 11. Committee Work Programme 7 8 - 1012. Reports of Outside Bodies 13. 3rd Quarter Budget Monitoring 2018/19 11 - 26 14. 2018/19 Key Performance Indicators Update Quarter 3 27 - 3515. Strategic Plan 2019-45 Action Plan 36 - 51

Issued on Monday 28 January 2019

Continued Over/:

Alisan Brown



16.	Sports	Facilities	and	Playing	Pitch	Strategies	Approval
± 0.	Sports	i aciiicico	unu	1 14 9 11 19	1 10011	Judicalca	Apploval

52 - 322

17. Maidstone Local Plan Review: Call for Sites Information Pack including a New Garden Communities Prospectus

323 - 368

PUBLIC SPEAKING AND ALTERNATIVE FORMATS

If you require this information in an alternative format please contact us, call **01622 602899** or email **committee@maidstone.gov.uk**.

In order to speak at this meeting, please contact Democratic Services using the contact details above, by 5 p.m. one clear working day before the meeting (i.e. Friday $1^{\rm st}$ February 2019). If asking a question, you will need to provide the full text in writing. If making a statement, you will need to tell us which agenda item you wish to speak on. Please note that slots will be allocated on a first come, first served basis.

To find out more about the work of the Committee, please visit www.maidstone.gov.uk.

Should you wish to refer any decisions contained in these minutes **Genical Lemes**Committee, please submit a Decision Referral Form, signed by three Councillors, to the Head of Policy, Communications and Governance by: 22nd January 2019.

MAIDSTONE BOROUGH COUNCIL

<u>Strategic Planning, Sustainability and Transportation</u> <u>Committee</u>

MINUTES OF THE MEETING HELD ON TUESDAY 8 JANUARY 2019

Present: Councillors D Burton (Chairman), Clark, Cox, Field,

Garten, Mrs Grigg, Munford, Parfitt-Reid and

de Wiggondene-Sheppard

Also Present: Councillors English and Perry

135. APOLOGIES FOR ABSENCE

There were no apologies for absence.

136. NOTIFICATION OF SUBSTITUTE MEMBERS

There were no Substitute Members.

137. URGENT ITEMS

There were no urgent items.

138. NOTIFICATION OF VISITING MEMBERS

It was noted that the following Councillors were present as Visiting Members:

- Councillor English, who indicated that he wished to speak on Item 15. CIL Governance Report and Item 16. Reference from Planning Committee - Dayrooms on Gypsy and Traveller Sites.
- Councillor Perry, who indicated that he wished to speak on Item 16.
 Reference from Planning Committee Dayrooms on Gypsy and Traveller Sites.

139. DISCLOSURES BY MEMBERS AND OFFICERS

There were no disclosures by Members or Officers.

140. DISCLOSURES OF LOBBYING

There were no disclosures of lobbying.

141. TO CONSIDER WHETHER ANY ITEMS SHOULD BE TAKEN IN PRIVATE BECAUSE OF THE POSSIBLE DISCLOSURE OF EXEMPT INFORMATION

RESOLVED: That all items be taken in public as proposed.

142. MINUTES OF THE MEETING HELD ON 4 DECEMBER 2018

The Committee commented that the minutes did not reflect a discussion that had taken place, which concerned the production of a report to show the resources available to deliver the Local Plan.

RESOLVED: That the Minutes of the meeting held on 4 December 2018 be approved as a correct record and signed, subject to the following amendment to Item 126. Committee Work Programme:

"The Committee requested that an update on Local Plan Resourcing and the MITP was added to the Committee Work Programme and stated that it would be beneficial for the business cases to be shared with MBC."

143. PRESENTATION OF PETITIONS (IF ANY)

There were no petitions.

144. QUESTIONS AND ANSWER SESSION FOR MEMBERS OF THE PUBLIC

There were no questions from members of the public.

145. COMMITTEE WORK PROGRAMME

Mr Mark Egerton, Strategic Planning Manager, informed the committee that the Head of Planning and Development intended to respond to the Sevenoaks District Council Regulation 19 Local Plan using delegated authority.

The Committee commented that although it had been custom of practice to consider significant consultation responses at the Committee, it respected the delegated authority of the Head of Planning and Development. The committee requested that consideration of consultations be made in collaboration with the Chairman and Vice-Chairman of the Committee.

RESOLVED: That the Committee Work Programme be noted.

146. REPORTS OF OUTSIDE BODIES

RESOLVED: That the Reports of Outside Bodies be noted.

147. FEES & CHARGES 2019/20

Mr Mark Green, Director of Finance & Business Improvement, addressed the Committee. Mr Green explained that fees and charges were reviewed by budget managers annually, to account for aspects such as inflation. It was explained that the Local Land Charges had been increased above inflation rates to create a standardised price across the three Local Authorities in the shared service partnership.

The Committee commented that it was positive that parking charges had not been increased. The Committee also remarked that it was important to maintain value for the services that the Council provided, and that Maidstone Borough Council did not necessarily need to increase charges purely because other Local Authorities charged a higher amount.

RESOLVED: That the proposed discretionary fees and charges set out in Appendix 1 to this report are agreed.

<u>Voting</u>: For – 8 Against – 1 Abstentions – 0

148. MEDIUM TERM FINANCIAL STRATEGY & BUDGET PROPOSALS

Mr Green informed the Committee that the Medium Term Financial Strategy reflected the new Strategic Plan. This had been agreed on 12 December 2018 by Full Council. Mr Green stated that the budget needed to be balanced against the resource available, and the projections showed that there would be a budget gap in 2020/21, even if Council Tax was increased by the maximum amount. The budget proposals for the Committee included growth of £48,000 to facilitate infrastructure delivery. It also incorporated savings regarding enhanced efficiency and improved income generation. The proposed Park and Ride budget reflected the resolution of the Committee on 6 November 2018 to terminate the current service and work with potential providers to deliver a service whereby Maidstone Borough Council was responsible solely for the maintenance and upkeep of the car parks.

The Committee commented that it was difficult to make a judgement on the suitability of the budget without information pertinent to the resourcing that was required to fulfil the Local Plan deadlines in 2021. It was suggested that a growth item of £50,000 be recommended to the Policy and Resources Committee to provide in-house expertise for traffic modelling. This was due to a skills gap in the current team and previous instances of outsourcing this function. The Committee also noted that while there was a surplus in the last year regarding Planning Performance Agreements, this was not something that could be relied upon in coming years.

In response to questions from the Committee, Mr William Cornall, Director of Regeneration & Place, stated that while the role of an Infrastructure Delivery Officer was being scoped, there was currently no decision regarding potential line management arrangements for this post. Regarding traffic modelling, Mr Rob Jarman, Head of Planning and Development, explained that a single post would not be sufficient to cover all aspects of strategic modelling. It was more appropriate to buy in the relevant expertise when it was required. The cost of modelling could be met from Planning Performance Agreements, if the work arose from specific developments, or otherwise from the Local Plan budget.

RESOLVED: That the budget proposals for services within the remit of this Committee, as set out in Appendix A, be agreed for submission to Policy and Resources Committee, with the addition of a request for a growth item to fund an Officer/resource for additional expertise in transportation matters.

Voting: Unanimous

149. CIL GOVERNANCE REPORT

Mrs Tay Arnold, Planning Projects and Delivery Manager, outlined that previous reports to the Committee had considered the administrative process for non-strategic CIL. This report concerned the strategic element of CIL. The report proposed that an annual bidding process takes place, with an Officer Steering Group established to evaluate bids and make recommendations to the Strategic Planning, Sustainability and Transportation (SPST) Committee. The SPST Committee would then be responsible for decisions regarding the allocation of the strategic portion of CIL monies. In order to achieve this, the delegations to the SPST Committee would need to be referred to Full Council for amendment.

Councillor English spoke on this item as a Visiting Member.

The Committee commented that:

- The formation of an Officer only Steering Group represented a risk, as it meant that the Committee could be presented with recommendations that were not flexible.
- Officers were, however, best placed to form recommendations that adhered to relevant legislative requirements. Furthermore, the skillset of the proposed group was appropriate for the function. The Committee would therefore be responsible for ensuring that the recommendations adhered to policies.
- As this was a new process, a review of the governance arrangements, at an appropriate time, would be beneficial.
- Specific consideration needed to be given to the consultation process with the local community and local Members for areas where there was no Parish Councils.

In response to questions from the Committee, Mrs Arnold stated that;

- An assessment of other Councils operating a committee system showed that the fundamental arrangements for strategic CIL governance, as proposed in the report, were used universally.
- The proposed arrangements would not change the current delegated authority to Officers, as the SPST Committee would be the final decision maker for allocating strategic CIL funding.

- A review of the governance arrangements could be scheduled to complement the dates of the annual bidding process.
- Engagement with Parish Councils was to take place in February 2019. A separate session was due to take place with the North Loose Residents Association (NLRA) due to it being the only Forum with a made neighbourhood plan.

RESOLVED: That:

- 1. The SPST Committee agrees the governance proposals for managing the strategic portion of CIL as follows:
 - A. That a CIL steering group be established comprising the Director of Regeneration and Place (as Chair) and other appropriate Council officers;
 - B. That the SPST Committee should be the final decision making body for the strategic portion of CIL.
- 2. The SPST Committee agrees that the processes, as set out in the report, for the allocation of the strategic portion of CIL be agreed.
- 3. The governance arrangements be reviewed at an appropriate time.
- 4. These recommendations are referred to Full Council for approval, so that the appropriate delegations can be made to the SPST Committee.

Voting: For - 8 Against - 1 Abstentions - 0

150. <u>REFERENCE FROM PLANNING COMMITTEE - DAYROOMS ON GYPSY AND TRAVELLER SITES</u>

Councillor English spoke on this item as a Visiting Member, in his capacity as Chairman of the Planning Committee, to present the reference.

Mr Jarman explained to the Committee that there were pre-existing powers to refuse dayroom applications. It was apparent, however, that issues had arisen at the Planning Committee when these applications were considered. In order to assist with this, best practice and government guidelines could be investigated, with a view to forming guidance for accepting or refusing these applications.

The Committee commented that:

- There was value in this work, however, requesting ancillary work would result in reduced Officer capacity for other matters.
- There was a danger that Officers would be requested to produce guidance that reiterated information already available in Local Plan policies such as "Policy SP17 The Countryside" (SP17), "Policy

DM15 Gypsy, Traveller and Travelling Showpeople accommodation" (DM15) and "Policy DM30 Design principles in the countryside" (DM30).

- Although SP17 was an option for refusing these applications, there were no examples of this being used.
- It would be helpful to produce a policy in the long-term, however, a short-term solution would be to issue advice to Officers and the Planning Committee.

Mr Jarman explained to the Committee that the guidance would not focus on assessing need, as this was not tested for ancillary development for applications that were not located on gypsy and traveller sites. This was because the assessment for SP17 related to whether the structure was intrusive on the countryside.

RESOLVED: That:

- 1. The Head of Planning and Development is to arrange for the issuing of interim advice on the matter, including the use of Policy SP17 The Countryside.
- 2. The general matter of Dayrooms on Gypsy and Traveller sites be included in the review of the Local Plan, with a view to delivering policy to support the same.

Voting: For – 6 Against – 2 Abstentions – 1

Note: Councillor Clark requested that his abstention be noted.

151. DURATION OF MEETING

6.31 p.m. to 8.20 p.m.

2018/19 WORK PROGRAMME

	Committee	Month	Lead	Report Author
Strategic Plan - New KPIs	SPS&T	Mar-19	Angela Woodhouse	Anna Collier
MITP Update	SPS&T	Mar-19	William Cornall	Abi Lewis
Infrastructure Delivery Plan (IDP)	SPS&T	Mar-19	Rob Jarman	Tay Arnold/Helen Smith
Maidstone Buiding for Life 12	SPS&T	Mar-19	Rob Jarman	Rob Jarman
Local Plan Resourcing	SPS&T	Mar-19	Rob Jarman	ТВС
Town Centre Opportunity Areas: Planning Briefs	SPS&T	Apr-19	Rob Jarman	Sarah Lee/ Tav Arnold
Policy for Publishing Personal Details as Part of Consultation Processes	SPS&T	ТВС	Rob Jarman	Angela Woodhouse
Duty to Cooperate (delegations) / Other LPA Key Issues	SPS&T	ТВС	Rob Jarman	ТВС
CIL Non-Strategic Governance	SPS&T	ТВС	Rob Jarman	ТВС
Planning Performance Agreements Review	SPS&T	TBC	Rob Jarman	ТВС

Agenda Item 12

Strategic Planning, Sustainability and Transportation Committee

05/02/2019

External Board/Outside Body

External Board/Outside Body	Kent Downs AONB Joint Advisory Committee
Councillor(s) represented on the Outside Body/External Board	Patrik Garten
Report Author	Patrik Garten & Nick Johannsen (AONB Unit)
Date of External Board/Outside Body Meeting Attended	Next JAC meeting will be 13/06/19. This report provides an update relating to Maidstone relevant (in bold) projects, currently in progress.

Purpose of the External Board/Outside Body:

Joint Advisory Committee (JAC)

The Kent Downs relies on many stakeholders who have a role in managing the landscape, supporting local business and communities and enabling quiet recreation. The Joint Advisory Committee plays a pivotal role in helping realise the strategic vision for the Kent Downs AONB and oversee the Management Plan.

Its purpose is to provide advice to its members with statutory responsibilities for the effective management of the Kent Downs AONB. An Executive of representatives from the JAC, with some outside advisors, advises the work of the Kent Downs AONB Unit.

The Kent Downs AONB Unit is employed by Kent County Council and works on behalf of the JAC to carry out the preparation and review of the Management Plan, to advocate its policies and work in partnership to deliver a range of actions described in the Action Plan.

Funding partners & Members

Defra, Ashford Borough Council, Canterbury City Council, Dover District Council, Gravesham Borough Council, London Borough of Bromley, Medway Council, Maidstone Borough Council, Sevenoaks District Council, Folkestone & Hythe District Council, Swale Borough Council, Tonbridge &Malling Borough Council, Country Land and Business Association, Environment Agency, Kent Association of Local Councils, Action with Communities in Rural Kent, National Farmers Union, English Heritage.

Update:

Summary since our last report (November 2018)

- The Kent Downs AONB Unit worked with the Joint Advisory Committee to prepare and submit an official response to the Government's review of National Parks and AONBs. The response reflected Maidstone Borough Council's wish to achieve AONB status for parts of the Greensand Ridge.
- The AONB Unit has been taking forward significant external project funding bids which include to work with Visit Kent to secure 4m Euro investment in rural tourism in Kent and in particular the Kent Downs AONB and North Downs Way.
- The Unit has been taking forward the North Downs Way Discover England Fund to promote sustainable tourism to near European markets – Discover England Fund is supported by Visit England.
- The Unit has been working with partners to continue the preparations for the statutory review of the AONB Management Plan which is scheduled to be completed by December 2019.
- The Unit has been liaising with the South East LEP to seek that future investments through the Shared Prosperity Fund properly reflect the needs of rural as well as urban areas.
- The Unit has been working with Defra to develop new Environmental Land Management Schemes which are expected to replace the traditional area payments made to farmers and land owners and support pubic good.
- The Unit has been promoting Ash to Ash the significant new sculpture located in White Horse Wood (MBC area) and which is attracting new visitors.
- The Unit continues to provide advice and support to Maidstone Officers and Members on planning matters that affect the Kent Downs.

If Members would like to know more about the Kent Downs AONB Unit or the work of the Joint Advisory Committee they are very welcome to get in touch directly with Nick Johannsen, the Director. Nick.johannsen@kentdowns.org.uk 01303 815 170

Strategic Planning, Sustainability and Transportation Committee

05/02/19

External Board/Outside Body

External Board/Outside Body	Maidstone Quality Bus Partnership
Councillor(s) represented on the Outside Body/External Board	Councillor D Burton
Report Author	Councillor D Burton
Date of External Board/Outside Body Meeting Attended	24/01/19

Purpose of the External Board/Outside Body:

The Maidstone Quality Bus Partnership is a liaison forum for KCC, MBC and bus operators.

Update:

- Regular meeting took place on 24 January 2019.
- Usual report regarding performance and other issues. One issue in particular raised concerns with safety at King Street (High St end) bus stops. Buses doubling up leading to passengers disembarking into road.
- This Committee may be minded to review current number of stops in High Street/King St as a work item.
- Park and Ride it was noted the service ceases in May and alternative propositions are awaited.
- Bus operators reported to the QBP during a separate session.
- Date of next meeting 24th April 2019

Strategic Planning, Sustainability and Transportation Committee

5 February 2019

3rd Quarter Budget Monitoring 2018/19

Final Decision-Maker	Strategic Planning, Sustainability and Transportation Committee
Lead Head of Service/Lead Director	Mark Green, Director of Finance & Business Improvement
Lead Officer and Report Author	Ellie Dunnet, Head of Finance Paul Holland, Senior Finance Manager
Classification	Public
Wards affected	All

Executive Summary

This report sets out the financial position for this Committee at the end of Quarter 3 2018/19 against the revenue and capital budgets.

For this Committee, there is an overspend against the revenue budget of £234,000, but this is expected to worsen to an overspend of £389,000 by the end of this financial year.

The existing overspend is comprised of an overspend within Parking Services of £36,000 and an overspend of £198,000 on Planning Services.

There has been capital expenditure of £61,000 to date this year for the projects which sit within this Committee's remit. This represents slippage of £0.167m.

This report makes the following recommendations to this Committee:

That:

- 1. The revenue position at the end of the third quarter and the actions being taken or proposed to improve the position, where significant variances have been identified, be noted.
- 2. The capital position at the end of the third quarter is noted.

Timetable	
Meeting	Date
Strategic Planning, Sustainability and Transportation Committee	5 February 2019

3rd Quarter Budget Monitoring 2018/19

1. INTRODUCTION AND BACKGROUND

- 1.1 The Medium Term Financial Strategy for 2018/19 onwards was agreed by full Council on 7 March 2018. This report advises and updates the Committee on how each service has performed in regards to revenue and capital expenditure against the approved budgets within its remit.
- 1.2 The Director of Finance & Business Improvement is the Responsible Financial Officer, and has overall responsibility for budgetary control and financial management. However in practice, day to day budgetary control is delegated to service managers, with assistance and advice from their director and the finance section.
- 1.3 Attached at **Appendix 1** is a report detailing the position for the revenue and capital budgets at the end of the December 2018.

2. AVAILABLE OPTIONS

2.1 There are no matters for decision in this report. The Committee is asked to note the contents but may choose to take further action depending on the matters reported here.

3. PREFERRED OPTION AND REASONS FOR RECOMMENDATIONS

- 3.1 In considering the current position on the revenue budget and the capital programme at the end of December 2018 the committee can choose to note this information or it could choose to take further action.
- 3.2 The committee is requested to note the content of the report and agree on any necessary action to be taken in relation to the budget position.

4. RISK

- 4.1 This report is presented for information only and has no risk management implications.
- 4.2 The Council has produced a balanced budget for both capital and revenue expenditure and income for 2018/19. This budget is set against a backdrop of limited resources and a difficult economic climate. Regular and comprehensive monitoring of the type included in this report ensures early warning of significant issues that may place the Council at financial risk. This gives this committee the best opportunity to take actions to mitigate such risks.

5. CONSULTATION RESULTS AND PREVIOUS COMMITTEE FEEDBACK

5.1 No consultation has been undertaken in relation to this report.

6. NEXT STEPS: COMMUNICATION AND IMPLEMENTATION OF THE DECISION

- 6.1 The third quarter budget monitoring reports are being considered by the relevant Service Committees between October and December, including a full report to Policy & Resources Committee on 13 February 2019.
- 6.2 Details of the discussions which take place at service committees regarding budget management will be reported to Policy and Resources Committee where appropriate.

7. CROSS-CUTTING ISSUES AND IMPLICATIONS

Issue	Implications	Sign-off
Impact on Corporate Priorities	This report monitors actual activity against the revenue budget and other financial matters set by Council for the financial year. The budget is set in accordance with the Council's Medium Term Financial Strategy which is linked to the strategic plan and corporate priorities.	Director of Finance & Business Improvement
Risk Management	This has been addressed in section 4 of the report.	Director of Finance & Business Improvement
Financial	Financial implications are the focus of this report through high level budget monitoring. The process of budget monitoring ensures that services can react quickly to potential resource problems. The process ensures that the Council is not faced by corporate financial problems that may prejudice the delivery of strategic priorities.	Director of Finance & Business Improvement
Staffing	The budget for staffing represents a significant proportion of the direct spend of the council and is carefully monitored. Any issues in relation to	Director of Finance & Business Improvement

	employee costs will be raised in this and future monitoring reports.	
Legal	The Council has a statutory obligation to maintain a balanced budget and this monitoring process enables the committee to remain aware of issues and the process to be taken to maintain a balanced budget for the year.	Mid Kent Legal
Privacy and Data Protection	No specific issues arise.	Director of Finance & Business Improvement
Equalities	The budget ensures the focus of resources into areas of need as identified in the Council's strategic priorities. This monitoring report ensures that the budget is delivering services to meet those needs.	Director of Finance & Business Improvement
Crime and Disorder	No specific issues arise.	Director of Finance & Business Improvement
Procurement	No specific issues arise.	Director of Finance & Business Improvement

8. REPORT APPENDICES

The following documents are to be published with this report and form part of the report:

• Appendix 1: Third Quarter 2018/19 Revenue and Capital Monitoring – Strategic Planning, Sustainability and Transportation

9. BACKGROUND PAPERS

None

Third Quarter Budget Monitoring 2018/19

Strategic Planning, Sustainability and Transportation Committee 5 February 2019

Lead Officer: Mark Green

Report Author: Ellie Dunnet / Paul Holland

Strategic Planning, Sustainability and Transportation Committee

Contents

Executive Summary	.2
Revenue Spending	.3
Significant Variances	.8
Capital Spending	10

Executive Summary

This report is intended to provide Members with an overview of performance against revenue and capital budgets and outturn during the third quarter of 2018/19 for the services within this Committee's remit.

Robust budget monitoring is a key part of effective internal financial control, and therefore is one of the elements underpinning good corporate governance.

The aim of reporting financial information to service committees at quarterly intervals is to ensure that underlying trends can be identified at an early stage, and that action is taken to combat adverse developments or seize opportunities.

It is advisable for these reports to be considered in conjunction with quarterly performance monitoring reports, as this may provide the context for variances identified with the budget and general progress towards delivery of the Council's strategic priorities.

Headline messages for this quarter are as follows:

- For this Committee, there is an overspend against the revenue budget of £234,000, but this is expected to worsen to an overspend of £389,000 by the end of this financial year.
- The existing overspend is comprised of an overspend within Parking Services of £36,000 and an overspend of £198,000 on Planning Services
- The position for the Council as a whole at the end of the third quarter is an underspend against the revenue budgets of £1.0m. However this figure includes a number of large grants received that will be carried forward into 2019/20 and at this stage we expect to remain within budget for the year.
- There has been capital expenditure of £61,000 to date this year for the projects which sit within this Committee's remit. This represents slippage of £0.167m.
- Overall capital expenditure totaling £8.539m has been incurred during the first three quarters, against a revised budget of £24.246m.

Revenue Budget 3rd Quarter 2018/19

Revenue Spending

At the end of the third quarter, there is an overall negative variance of £234,000 against the revenue budget for this Committee. This comprises adverse variances of £36,000 on parking services, and £198,000 on planning and development. Based on current information, we are forecasting an overall adverse variance of £389,000 by the end of the year, arising from unachieved income from parking services and planning application income. As reported previously there has been a fall in the number of planning applications received during the year and for larger applications this trend is likely to continue because there is a recently adopted Local Plan in place, and it is now very likely that there will be a shortfall in income if large 'windfall' applications are not received. As was also previously noted a number of appeals have now been withdrawn and so the likelihood of additional spend in this area has now reduced. Members will recall that funds had been previously set-aside for possible appeals costs. There has also been a significant fall in income from both residents parking, due to a combination of less tickets being issued and the impact of a tribunal ruling, and from park and ride where income has fallen sharply.

As illustrated by the chart below in overall terms the Council is operating within budget, although the position for this committee is that there is a shortfall against the budgeted position at the end of December.

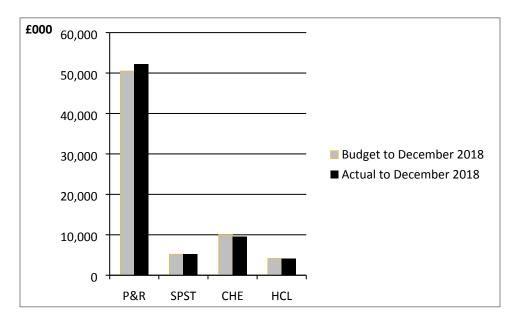


Chart 1 Performance against budget analysed by service committee (Expenditure)

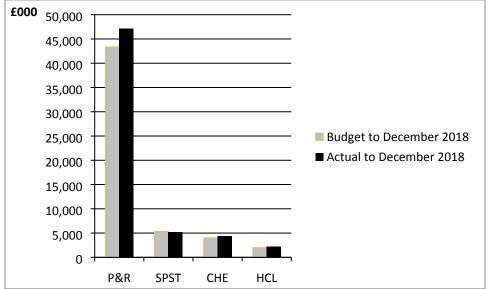


Chart 2 Performance against budget analysed by service committee (Expenditure)

The table on the following page details the budget and expenditure position for this Committee's services during the third quarter. These figures represent the net budget for each cost centre. The actual position includes expenditure for goods and services which we have received but not yet paid for. The budget now being used is the revised estimate for 2018/19.

The columns of the table show the following detail:

- a) The cost centre description;
- b) The value of the total budget for the year;
- The amount of the budget expected to be spent by the end of December 2018;
- d) The actual spend to that date;
- e) The variance between expected and actual spend;
- f) The forecast spend to year end; and
- g) The expected significant variances at 31 March 2019.

The table shows that of a net annual income budget of -£1.071m it was expected that net income of £782,000 would be achieved up until the end of December. At this point in time the budget is reporting an overspend of £234,000, and the current forecast indicates that the year-end position for this committee will worsen to an overspend of £389,000. The table separates the overall figures into the two main functions of this committee, Planning Services and Parking Services, in order to show the budget and outturn for each function.

Revenue Budget Summary Q3 2018/19

(a)	(b)	(c)	(d)	(e)	(f)	(g)
		Budget to				Forecast
		31			Forecast	Variance
	Budget for	December			31 March	31 March
Cost Centre	Year	2018	Actual	Variance	2019	2019
	£000	£000	£000	£000	£000	£000
Building Regulations Chargeable	-320	-243	-300	57	-390	70
Building Control	-1	-1	1	-1	-1	0
Street Naming & Numbering	-49	-37	-81	44	-90	41
Development Control Advice	-73	-54	-168	113	-173	100
Development Control Appeals	122	103	50	52	82	40
Development Control Majors	-682	-512	-361	-151	-482	-200
Development Control - Other	-837	-630	-514	-115	-687	-150
Development Control Enforcement	67	67	67	0	67	0
Nanning Policy	227	27	39	-12	227	0
Neighbourhood Planning	75	75	75	-0	75	0
Conservation	-11	-7	4	-11	-11	0
Town Centre Opportunity Area Project	0	0	0	-0	0	0
Land Charges	-289	-202	-172	-30	-244	-45
Development Management Section	912	688	804	-116	1,082	-170
Spatial Policy Planning Section	331	249	267	-19	331	0
Head of Planning and Development	140	111	102	9	140	0
Development Management Enforcement Section	264	182	147	35	252	13
Building Surveying Section	366	276	307	-31	398	-32
Mid Kent Planning Support Service	412	310	286	25	412	0
Heritage Landscape and Design Section	173	130	125	5	173	0
Planning Business Management	136	102	102	-1	136	0
Mid Kent Local Land Charges Section	46	24	19	6	46	0
Salary Slippage 2SPST	-74	-55	0	-55	-74	0
Sub-Total - Planning Services	935	602	800	-198	1,268	-334

Table 1 Revenue Budget Position, Q3 2018/19 – Strategic Planning, Sustainability and Transportation Committee

Appendix 1: Third Quarter Budget Monitoring Report 2018/19						
(a)	(b)	(c)	(d)	(e)	(f)	(g)
		Budget to				Forecast
		31			Forecast	Variance
	Budget for	December			31 March	31 March
Cost Centre	Year	2018	Actual	Variance	2019	2019
	£000	£000	£000	£000	£000	£000
Environment Improvements	17	13	23	-10	17	0
Name Plates & Notices	18	13	15	-2	18	0
On Street Parking	-364	-268	-274	7	-364	0
Residents Parking	-263	-192	-98	-94	-130	-133
Pay & Display Car Parks	-1,777	-1,290	-1,420	130	-1,897	120
Non Paying Car Parks	11	10	10	0	11	0
Off Street Parking - Enforcement	-75	-56	-87	32	-75	0
Mote Park Pay & Display	-174	-145	-124	-21	-174	0
Sandling Road Car Park	-1	-1	-3	3	-1	0
Park & Ride	237	188	278	-90	347	-110
Socially Desirable Buses	48	40	53	-13	48	0
Other Transport Services	-10	-7	-4	-4	-10	0
Rarking Services Section	327	310	285	25	285	42
Sub-Total - Parking Services	-2,005	-1,384	-1,347	-36	-1,925	-81
Total	-1,071	-782	-548	-234	-682	-389

Table 1 Revenue Budget Position, Q3 2018/19 – Strategic Planning, Sustainability and Transportation Committee

Significant Variances

Within these headline figures, there are a number of adverse and favourable variances for individual service areas. This report draws attention to the most significant variances, i.e. those exceeding £30,000 or expected to do so by the end of the year. The table below provides further detail regarding these variances, and the actions being taken to address them.

It is important that the potential implications of variances are considered at this stage, so that contingency plans can be put in place and if necessary, this can be used to inform future financial planning.

	Positive Variance	Adverse Variance	Year End Forecast
Planning Services	Q3	Q3 £000	Variance
Building Regulations Chargeable - Income is continuing to perform	57	1000	70
ahead of budget and is forecast to continue to do so for the	37		70
remainder of the year. Budget surpluses in this area will be			
transferred to earmarked reserves at the end of the year.			
Street Naming & Numbering - Income is continuing to perform	44		41
ahead of budget and is forecast to continue to do so for the	44		41
remainder of the year.			
	112		100
Development Control Advice - Fees received for pre-application	113		100
advice and from the recent introduction of Planning Performance			
Agreements have contributed towards a positive variance in this			
area.	F 2		40
Development Control Appeals - There has been a delay in bringing	52		40
a number of anticipated appeals forward which means that for this			
year the budget is likely to show a positive variance. This could lead			
to additional costs being incurred in 2019/20 though depending on			
the timing of the appeals.			
Development Control Majors - As previously advised fee income		-151	-200
has dramatically reduced this year due to a fall in the number of			
applications received. The forecast is for this trend to continue for			
the remainder of this year and the position could worsen			
depending on the number and timing of applications for major			
developments.			
Development Control Other – As with major applications fee		-115	-150
income has reduced for similar reasons, with the forecast for the			
position to worsen during the final quarter.			
Land Charges – The budget was increased at the start of the year to		-30	-45
reflect an increase in fees, but demand has fallen which has led to			
the negative variance.			

Development Management Section - The team has needed to use		-116	-170
agency staff to cover various vacant posts for the year to date.			
Development Management Enforcement Section – This is a	35		13
reflection of staff vacancies for the year to date.			

Table 2 Significant Variances – Planning Services (Strategic Planning, Sustainability and Transportation Committee)

	Positive Variance Q3	Adverse Variance Q3	Year End Forecast Variance
Parking & Transportation		£000	
Residents Parking – This variance is a combination of a lower number of penalty charge notices being issued, and an adverse ruling at a Traffic Penalty Tribunal where the adjudicator ruled that an incorrect contravention code had been used. This means that going forward a lower charge will be made which will further reduce income.		-95	-133
Pay & Display Car Parks - Pay and Display is £60,000 above budget after taking account of the increase in charges intended to fund the new 'Pay to Park' Park and Ride scheme. Season tickets continue to do well and are £53,000 over budget.	130		120
Off-Street Parking Enforcement – Income is currently above budget but is expected to reduce to a break even position by the end of the year.	32		0
Park & Ride – Following the trend from the first two quarters income levels continue to be disappointing and are forecast to continue this way for the remainder of the year		-89	-110

Table 3 Significant Variances – Parking & Transportation (Strategic Planning, Sustainability and Transportation Committee)

Capital Budget 3rd Quarter 2018/19

Capital Spending

The five year capital programme for 2018/19 onwards was approved by Council on 7 March 2018. Funding for the programme remains consistent with previous decisions of Council in that the majority of capital resources come from New Homes Bonus along with a small grants budget.

Progress made towards delivery of planned projects for 2018/19 is set out in the table below. The budget figure is the revised estimate for 2018/19 and includes resources which have been brought forward from 2017/18, which have been added to the agreed budget for the current year.

To date, there has been expenditure of £61,000 incurred against a budget of £0.228m. At this stage, it is anticipated that there will be slippage of £0.117m, although this position will be reviewed at the end of the year when the Committee will be asked to approve/note the carry forward of resources into the next financial year. The majority of the slippage relates to the Bridges Gyratory Scheme, where there are some residual costs around the landscaping elements of the scheme and flood defence works still to come.

Capital Budget Summary Q3 2018/19

Capital Programme Heading	Revised Estimate 2018/19 £000	Actual to December 2018 £000	Budget Remaining £000	Q4 Profile	Projected Total Expenditure £000	Projected Slippage to 2019/20 £000	Budget Not
Strategic Planning, Sustainability & Transportation							
Riverside Towpath Bridges Gyratory Scheme Total	40 188 228	61 61	40 127 167	40	10 101 111	30 87 117	

Table 4 Capital Expenditure, Q3 2018/19

Strategic Planning, Sustainability and Transportation Committee

5 February 2019

Key Performance Indicator Update Quarter 3 18/19

Final Decision-Maker	Strategic Planning, Sustainability and Transportation Committee
Lead Head of Service/Lead Director	Angela Woodhouse, Head of Policy, Communications and Governance
Lead Officer and Report Author	Anna Collier, Policy and Information Manager and Clare Harvey, Data Intelligence Officer
Classification	Public
Wards affected	All

Executive Summary

The Strategic Planning, Sustainability and Transportation Committee is asked to review the progress of Key Performance Indicators that relate to the delivery of the Strategic Plan 2015-2020. The Committee is also asked to consider the comments and actions against performance to ensure they are robust.

This report makes the following recommendations to Strategic Planning, Sustainability and Transportation Committee

1. That the summary of performance for Quarter 3 of 2018/19 for Key Performance Indicators (KPIs) be noted.

Timetable	
Meeting	Date
Strategic Planning, Sustainability and Transportation Committee	5 February 2019

Key Performance Indicator Update Quarter 3 18/19

1. INTRODUCTION AND BACKGROUND

- 1.1 Having a comprehensive set of actions and performance indicators ensures that the Council delivers against the priorities and actions set in the Strategic Plan.
- 1.2 Performance indicators are judged in two ways. Firstly on whether performance has improved, sustained or declined, compared to the same period in the previous year. This is known as direction. Where there is no previous data, no assessment of direction can be made.
- 1.3 The second way is to look at whether an indicator has achieved the target set and is known as performance indicator status. If an indicator has achieved or exceeded the- target they are rated green. If the target has been missed but is within 10% of the target it will be rated amber, and if the target has been missed by more than 10% it will be rated red.
- 1.4 Some indicators will show an asterisk (*) after the figure. These are provisional values that are awaiting confirmation. Data for some of the indicators were not available at the time of reporting. In these cases a date has been provided for when the information is expected.
- 1.5 Contextual indicators are not targeted but are given a direction. Indicators that are not due for reporting or where there is delay in data collection are not rated against targets or given a direction.

2. Quarter 3 Performance Summary

- 2.1 There are 27 key performance indicators (KPIs) which were developed with Heads of Service and unit managers, and agreed by the four Service Committees for 2018/19. 4 are reported to the Committee for this quarter.
- 2.2 Overall, 75% (3) of targeted KPIs reported this quarter achieved their target compared to 100% (4) in quarter 2 and 25% (1) in the same quarter last year.

RAG Rating	Green	Amber	Red	N/A	Total
KPIs	3	0	1	0	4
Direction	Up	No	Down	N/A	Total
		Change			
Last Year	2	2	0	0	4
Last Quarter	0	3	1	0	4

3. Performance by Priority

Priority 2: Securing a successful economy for Maidstone Borough

- 3.1 Planning has exceeded all the quarterly targets for the processing of planning applications. In quarter 3, 100% of major planning applications were processed within timescales. The last time this was achieved was in quarter 1 in 2017/18. The team have worked hard to ensure applications are progressed before the CIL deadline and the 100% out-turn is testament to this hard work.
- 3.2 Performance for the processing of minor planning applications was 93.27% against a target of 80%. This is an improvement of 24% on the 2017/18 quarter 3 out-turn.
- 3.3 Performance for the processing of other planning applications has been strong for several years and remains so at 96.91% for the quarter against a target of 90%. The new Technical Team has ensured resilience within the planning team and upskilling of team members to direct resources to areas of need.
- 3.4 The number of affordable homes delivered (gross) was 26 against a quarterly target of 45. However, the quarterly target for the first two quarters was exceeded and there have been a total of 154 affordable homes delivered for the first three quarters of the year, exceeding the year to date target of 135 by 19 homes.

4. Other Performance Data

- 4.1 In November 2018 the committee agreed two new Key Performance Indicators alongside the agreement of the new Local Enforcement Plan.
- 4.2 The committee's new set of Key Performance Indicators for 2019/20 will be agreed in April following agreement of the Council's Strategic Plan.
- 4.3 However to ensure Members are kept up to date in the intervening period the data has been reported below.
- 4.4 Please note the data presented is only for the last month of quarter 3 (December 2018) as following agreement of the indicators in November the reporting tool needed to be developed.

Indicator	Target	Actual	Status	Trend
Priority 1 cases are visited within 1 working day of the report being received and a response provided to the complainant within 1 working day	100%	100%		
Priority 2 cases are visited within 10 working days of the report being received	90%	100%		

and a response		
and a response		
provided to the		
complainant within 1		
working day.		

- 4.5 There were 166 live cases in December 2018. These cases are categorised as
 - 108 Business as Usual
 - 48 Cases outside the service's control
 - 10 Challenging cases
- 4.6 Cases outside the service's control are cases where action has either been taken and is now within the legal process e.g. an appeal or where a planning application has now been submitted.

5. RISK

5.1 This report is presented for information only. Committees, managers and heads of service can use performance data to identify service performance and this data can contribute to risk management.

6. CONSULTATION RESULTS AND PREVIOUS COMMITTEE FEEDBACK

6.1 The Key Performance Indicator Update is reported quarterly to the Service Committees; Communities Housing and Environment Committee, Strategic Planning, Sustainability and Transportation Committee, and Heritage Culture and Leisure Committee. Each Committee will receive a report on the relevant priority action areas. The report is also presented to the Policy & Resources Committee, reporting only on the priority areas of: A clean and safe environment, regenerating the Town Centre, and a home for everyone.

7. NEXT STEPS: COMMUNICATION AND IMPLEMENTATION OF THE DECISION

7.1 The Council could choose not to monitor the Strategic Plan and/or make alternative performance management arrangements, such as frequency of reporting. This is not recommended as it could lead to action not being taken against performance during the year, and the Council failing to deliver its priorities.

8. CROSS-CUTTING ISSUES AND IMPLICATIONS

Issue	Implications	Sign-off
Impact on Corporate Priorities	The key performance indicators and strategic actions	Policy and Information
	are part of the Council's	Manager

	overarching Strategic Plan 2015-20 and play an important role in the achievement of corporate objectives. They also cover a wide range of services and	
Risk Management	priority areas. The production of robust performance reports ensures that the view of the Council's approach to the management of risk and use of resources is not undermined and allows early action to be taken in order to mitigate the risk of not achieving targets and outcomes.	Policy and Information Manager
Financial	Performance indicators and targets are closely linked to the allocation of resources and determining good value for money. The financial implications of any proposed changes are also identified and taken into account in the Council's Medium Term Financial Plan and associated annual budget setting process. Performance issues are highlighted as part of the budget monitoring reporting process.	Section 151 Officer & Finance Team
Staffing	Having a clear set of targets enables staff outcomes/objectives to be set and effective action plans to be put in place	Head of Policy, Communications and Governance
Legal	There is no statutory duty to report regularly on the Council's performance. However, under Section 3 of the Local Government Act 1999 (as amended) a best value authority has a statutory duty to secure continuous improvement in the way in which its functions are	Team Leader (Corporate Governance), MKLS

		<u> </u>
	exercised having regard to a combination of economy, efficiency and effectiveness. One of the purposes of the Key Performance Indicators is to facilitate the improvement of the economy, efficiency and effectiveness of Council Services. Regular reports on the Council's performance assist in demonstrating best value and compliance with the statutory duty.	
Privacy and Data Protection	The data will be held and processed in accordance with the data protection principles contained in the Data Protection Act 2018 and in line with the Data Quality Policy, which sets out the requirement for ensuring data quality. There is a program for undertaking data quality audits of performance indicators.	Policy and Information Manager
Equalities	The Performance Indicators reported on in this quarterly update measure the ongoing performance of the strategies in place. If there has been a change to the way in which a service delivers a strategy, i.e. a policy change, an Equalities Impact Assessment is undertaken to ensure that there is no detrimental impact on individuals with a protected characteristic.	Equalities and Corporate Policy Officer
Public Health	We recognise that the recommendations will not negatively impact on population health or that of individuals.	Policy and Information Manager
Crime and Disorder	None identified	Policy and Information Manager
Procurement	Performance Indicators and	Policy and

Strategic Milestones monitor	Information
any procurement needed to	Manager
achieve the outcomes of the	
Strategic Plan.	

9. REPORT APPENDICES

The following documents are to be published with this report and form part of the report:

• Appendix 1: Key Performance Indicator Update Quarter 3 18/19

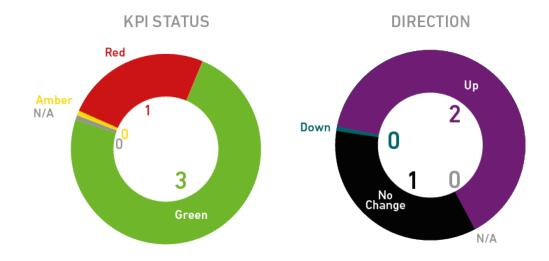
Performance Summary

This is the quarter 3 performance update on Maidstone Borough Council's Strategic Plan 2015-20. It sets out how we are performing against Key Performance Indicators that directly contribute to the achievement of our priorities. Performance indicators are judged in two ways; firstly, whether an indicator has achieved the target set, known as PI status. Secondly, we assess whether performance has improved, been sustained or declined, compared to the same period in the previous year, known as direction.

Key to performance ratings

RAG Rating				
	Target not achieved			
Δ	Target slightly missed (within 10%)			
Ø	Target met			
	Data Only			

Direction				
1	Performance has improved			
-	Performance has been sustained			
!	Performance has declined			
N/A	No previous data to compare			



RAG Rating	Green	Amber	Red	N/A	Total
KPIs	3	0	1	0	4
Direction	Up	No Change	Down	N/A	Total
Last Year	2	1	0	0	4
Last Quarter	0	3	1	0	4



Priority 2: Securing a successful economy for Maidstone Borough

A Home for Everyone

	Q3 2018/19				
Performance Indicator	Value	Target	Status	Long Trend	Short Trend
Processing of planning applications: Major applications (NI 157a)	100.00%	88.00%	>	•	•
Processing of planning applications: Minor applications (NI 157b)	93.27%	80.00%	>		•
Processing of planning applications: Other applications (NI 157c)	96.91%	90.00%			
Number of affordable homes delivered (gross)	26	45		•	•

Strategic Planning, Sustainability and Transportation Committee

5 February 2019

Strategic Plan Actions 2019-2024

Final Decision-Maker	Council
Lead Head of Service/Lead Director	Alison Broom Chief Executive
Lead Officer and Report Author	Angela Woodhouse Head of Policy Communications and Governance and Anna Collier Policy and Information Manager
Classification	Public
Wards affected	All

Executive Summary

Following agreement of a new vision, priorities and outcomes by Council in December 2018 this report sets out the proposed high level key actions the Council will take in the short term to deliver against the outcomes.

This report makes the following recommendations to Strategic Planning, Sustainability and Transportation Committee

1. To consider the high level key actions as identified in Appendix A and provide feedback to the Policy and Resources Committee

Timetable	
Meeting	Date
Heritage, Culture and Leisure Committee	29 January 2019
Strategic Planning, Sustainability and Transportation Committee	5 February 2019
Communities Housing and the Environment Committee	12 February 2019
Policy and Resources Committee	13 February 2019
Council	27 February 2019

Strategic Plan Actions 2019-2024

1. INTRODUCTION AND BACKGROUND

- 1.1 In December 2018 Council agreed the new vision, priorities and outcomes for the Borough until 2045.
- 1.2 The formation of the new vision, priorities and outcomes has been reached following an intensive process of engagement, research and involvement which included a number of councillor workshops and public and partner consultation to ensure what was developed reflects the key issues facing the borough in the long term.
- 1.3 This report identifies proposed high level key actions that the Council will take in the short to medium term to ensure that the Council is on course to achieve the agreed outcomes. The focus is on significant projects and changes to the Council's approach and work programmes. The intention is not to include every business as usual activity in the high level key action plan. Each council service produces an operational service plan and this is where actions to maintain or evolve these services is articulated.

Key Actions

- 1.4 Proposed key actions can be seen in the sections beginning with "between 2019-24 we will place particular importance on" under each priority in Appendix A.
- 1.5 The vision in the Strategic Plan is to 2045, so key actions reflect the Council's focus of resources in the short to medium term (1-5 years). Actions will be regularly reviewed to ensure that the Council's resources are always focused in the right areas, reflecting the needs of the borough at the time.
- 1.6 The actions identified are brief and strategic, following assessment of the Council's current plans, our ambitions and the resources needed. It should be noted that not every outcome will have actions at this point in time as the Council has finite resources and the plan stretches until 2045 allowing some topics to be addressed now and others to be considered at a later date, in other words the action plan acknowledges that the Council will not be able to tackle all the outcomes straight away. The proposed actions reflect current promises and outcomes where current issues are most acute for example housing. Some areas for example community development currently have limited resource and will require careful planning and further work as well as looking at funding before we can progress.
- 1.7 The Council has a comprehensive range of topic specific strategies each of which has an associated action plan. Our Stragic Plan document will include a full strategy map. As noted above operational actions will be covered in departments' service plans which will be refreshed (as is our usual practice) in February/March 2019 to coincide with the new municipal year; they will

reflect the budget provision for 2019/20 and any preparations needed for operational changes or budget changes agreed for the period beyond.

Cross cutting objectives

1.8 Where actions will have an impact on a cross cutting objective/s this has been identified by the use of a symbol. A key of the symbol can be seen in the table below, this is also reflected on the Council's one page summary of the visions and priorities in the plan for consistency.

Heritage is respected	
Health inequalities are addressed and reduced	
Deprivation is reduced and social mobility is improved	1 min
Biodiversity and Environmental sustainability is respected	***

As projects progress impact on crosscutting objectives may change. This will be assessed as part of the Council's existing decision making process.

Monitoring of Actions

- 1.9 Members will be able to keep oversight of progress of these key actions through the service Committees in a number of ways:
 - Quarterly and annual key performance indicators
 - Strategy and briefing updates
 - 6 monthly strategic plan updates.

2. AVAILABLE OPTIONS

- 2.1 The Committee is asked to review the strategic plan at Appendix A and identify any improvements and/or amendments for consideration by the Policy and Resources Committee. The Vision, Priorities and Outcomes have already been approved by Council and cannot be amended.
- 2.2 A number of options are open to the committee:
 - Review and make amendments
 This would allow the committee to influence the document prior to submission to Council and make suggestions for improvement to Policy and Resources for example additional actions or changes to actions under the priorities.

- Review and make no amendments
 This would demonstrate that the committee is content with the document.
- Choose not to review the plan
 This course of action is not recommended as the Committee would be forfeiting influencing a key strategic document outlining actions for services within its remit for 2019/20 onwards.
- Recommend a rewrite of the Plan and/or request further work
 Careful consideration will need to be given to this option as this may compromise the timetable for the plan.

3. PREFERRED OPTION AND REASONS FOR RECOMMENDATIONS

3.1 The Committee is recommended to review the plan and make recommendations to the Policy and Resources Committee as appropriate. A key role for the committee is ensuring that the Council delivers its strategic objectives with regard to Strategic Planning, Sustainability and Transportation.

4. RISK

4.1 The Strategic Plan sets out the Council's priorities and how they will be delivered informing the council's risk register which will pick up any actions from the Strategic Plan. A Member and Officer corporate risk workshop was delivered on 22 January 2019 to review and identify risks in relation to the new plan and the product of this will be reported to the Policy and Resources Committee with monitoring by Audit, Governance and Standards Committee in the usual way.

5. CONSULTATION RESULTS AND PREVIOUS COMMITTEE FEEDBACK

5.1 As the Committee will be aware from previous reports and discussions on the new Strategic Plan, consultation has been undertaken with residents, Parish Councils, Councillors and Committees to develop the agreed vision, priorities and outcomes. This report provides an opportunity to comment on the actions that have now been developed prior to consideration by Policy and Resources.

6. NEXT STEPS: COMMUNICATION AND IMPLEMENTATION OF THE DECISION

6.1 The Service Committees will all have an opportunity to comment on and influence the strategic plan actions. Policy and Resources Committee will

7. CROSS-CUTTING ISSUES AND IMPLICATIONS

Issue	Implications	Sign-off
Impact on Corporate Priorities	The plan sets out the short to medium term high level key actions to achieve the outcomes associated with Council's corporate priorities.	Head of Policy, Communications and Governance
Risk Management	Refer to section 4.	Head of Policy, Communications and Governance
Financial	This report sets out the key actions the Council will take in the short term to deliver Strategic Plan outcomes. The Medium Term Financial Strategy (MTFS), approved by Council on 12 December 2018, sets out how the Strategic Plan will be delivered in financial terms. The actions described here are consistent with the MTFS.	Section 151 Officer & Finance Team
Staffing	The Plan will inform the Council's Service Plans which in turn inform individual appraisals setting out the direction and key tasks for staff.	Head of Policy, Communications and Governance
Legal	There are no legal implications	
Privacy and Data Protection	We recognise the plan actions will impact what information the Council holds on our residents. As projects are developed which involve the collection and/or processing of personal data the project managers/owners of specific tasks will ensure that privacy impact assessments have been	Head of Policy, Communications and Governance

	undertaken	
Equalities	As decisions are made on each of the projects and actions equality impact assessments will be undertaken as needed	Head of Policy, Communications and Governance
Public Health	The plan has actions to improve health and wellbeing of our residents	Head of Policy, Communications and Governance
Crime and Disorder	The plan sets out high level priorities for community safety	Head of Policy, Communications and Governance
Procurement	No implications	

8. REPORT APPENDICES

• Appendix A: Draft Strategic Plan 2019-2045

9. BACKGROUND PAPERS

Report to Council: New Strategic Plan Vision, Priorities and Outcomes 2019-2045 http://aluminum:9080/documents/s63863/New%20Strategic%20Plan%20Vision%20Objectives%20and%20Outcomes%202019-45.pdf

Front Cover: Strategic Plan 2019-2045

Artwork to be added

Contents

- Page 3: Leader and Chief Executives' foreword TBC
- Page 4: Vision and priorities on a page
- Page 5: Embracing Growth and Enabling Infrastructure
- Page 6: Safe, Clean and Green
- Page 7: Homes and Communities
- Page 8: Thriving Place
- Page 9: Strategy Map TBC

Leader and Chief Executive's Foreword, to be added prior to submission to Policy and Resources Committee

Our Strategic Plan

2019-2045



Embracing Growth and Enabling Infrastructure

We want Maidstone Borough to work for the people who live, visit and work; now and in the future. We want a Borough where there is a variety of jobs, housing need is met and infrastructure is in place to meet the growing needs of our residents and economy. We also want to ensure we lead and shape our place as it grows, including leading master planning and investing to bring about high quality housing and jobs in the Borough.

Snapshot

- As of 2017 we had 167,700 people living in the Borough
- Our population is forecast to grow by 24.3% between 2016 and 2036
- From 2011/12-2017/18 a total of 5,291 new homes have been built in the Borough
- In 2017/18 the employment rate was 78.5% (83,400 people) up from the same period in the previous year by 3.9%
- In 2018 the average home broadband speed was around 46.2Mbps, up from 36.2Mbps in 2017
- Better transport systems is the second highest priority for our residents

Our Outcomes:

- The Council leads master planning and invests in new places which are well designed
- Key employment sites are delivered
- Housing need is met including affordable housing
- Sufficient infrastructure is planned to meet the demands of growth

- Engaging with our communities on the Local Plan review 🐯 🔂 🚳
- The Council will take a proactive role in creating and investing in new places 🜚 🔂 🚳 📵
- Expanding the Council's role in the delivery of affordable and market rent housing
- Working with partners to get infrastructure planned, funded and delivered
- Intervening where necessary in the market, to deliver key employment sites

Safe, Clean and Green

We will keep Maidstone an attractive and clean place for all. Maidstone is a safe place to live and we want our residents to feel safe. We want to protect and where possible enhance our environment and make sure our parks, green spaces, streets and public areas are looked after, well managed and respected.

Snapshot

- Over 50% of waste is recycled
- The town centre and its immediate surrounds have been designated as an Air Quality Management Area
- Maidstone has 30 large parks, four of which are Green Flag parks and 80
 Neighbourhood greenspaces
- Just over 40% of residents use amenity green space once a week
- Overall, 70.5% of respondents were very or fairly satisfied with their local area as a place to live
- 93% of residents feel safe in their own home, but 22% don't feel safe walking in their local area at night

Our Outcomes:

- People feel safe and are safe
- A Borough that is recognised as clean and well cared for by everyone
- An environmentally attractive and sustainable Borough
- Everyone has access to high quality parks and green spaces

- Taking action against those who don't respect our public spaces, streets, green spaces and parks are a spaces
- Improving community safety by working with our partners to make people less vulnerable to crime
- Raising resident satisfaction with the cleanliness of the Borough
- Improving air quality 🔒

Homes and Communities

We want to have a place that people love and where they can afford to live. This means ensuring that there is a good balance of different types of homes, including affordable housing. We will have safe and desirable homes that enable good health and wellbeing for our communities. We will address homelessness and rough sleeping to move people into settled accommodation. We will work with our partners to improve the quality of community services and facilities including for health care and community activities. Residents will be encouraged and supported to volunteer and play a full part in their communities.

Snapshot

- In 2018 we provided emergency accommodation for in excess 30 people sleeping rough
- On average people could expect to pay 9 times their annual earnings in 2018 compared to 7 times in 2007
- Only 22% of residents agree their neighbourhood is a place where homes are affordable
- Three of our wards rank in the top 10% for deprivation in Kent

Our Outcomes:

- A diverse range of community activities is encouraged
- Existing housing is safe, desirable and promotes good health and well-being
- Homelessness and rough sleeping are prevented
- Community facilities and services in the right place at the right time to support communities

- Reducing rough sleeping in a sustainable way
- Reducing the use of temporary accommodation for homeless families
- Improving housing through use of our statutory powers to promote good health and wellbeing 🖜 🔠
- Increasing our interventions with Houses of Multiple Occupation
- Supporting the health service to improve access to primary care including local care hubs

A Thriving Place

Maidstone is a Borough that is open for business, attractive for visitors and is an enjoyable and prosperous place to live for our residents. Maidstone is the Business Capital of Kent; we will continue to grow our local economy with high employment, good local jobs and thriving local businesses. We want our town and village centres to thrive and be fit for the future. We will lead investment in the County town and rural service centres through our regeneration projects and working with partners. We are proud of our heritage and will continue to grow our leisure and cultural offer.

Snapshot

- We attract over 4.5 million visits a year with over £284 million spend in the local economy
- 45% of residents view the economy as thriving or on the way up
- Maidstone has the highest total GVA (£3,842m) of all the Kent districts
- Unemployment (job seeker allowance claimants) is 1.1% (Nov 2018)
- 1160 more businesses have started up or located to the Borough since 2010

Our Outcomes:

- A vibrant leisure and culture offer, enjoyed by residents and attractive to visitors
- Our town and village centres are fit for the future
- Skills levels and earning potential of our residents are raised
- Local commercial and inward investment is increased

- Reviewing and delivering leisure and cultural services that are fit for the future
- Building the innovation centre at Kent Medical Campus, promoting inward investment in the borough (b)
- Working with partners to redevelop the Maidstone East site and modernise the bus station in the County Town
- Developing and delivering plans for the five opportunity sites in the town centre and the Staplehurst regeneration project 🐯 🖤
- Working with parishes and community groups on neighbourhood plans

How we do things

- Community Engagement and Leadership
- Partnership working
- Proactive Investment
- Outcome focussed commissioning and service delivery

We recognise that our vision is ambitious and the outcomes we are seeking to achieve will require us to work with our partners and key stakeholders in the Borough. We are keen to take an active role in shaping the Borough through investing our resources in housing and regeneration as well as leading the development of new communities. We will do all this whilst engaging and listening to our communities.

We are a confident organisation, so whilst central government funding has reduced, we are prepared to generate resources locally to fulfil our ambitions and aspirations to deliver our priorities. Building on our strengths - assets, knowledge and expertise and our track record for innovation and improvement we are creating a financially sustainable future so that we can continue with our undiminished plans.

Our Values:

Service

It is important to understand that everything we do impacts on our customers, both internal and external. We will listen to and understand their needs, then take action to provide the right service in a positive and professional manner.

Teamwork

Working together to achieve our objectives and goals in a way that utilises the talents and creativity of everyone in our organisation.

Responsibility

Knowing that we work in an environment that encourages us to take ownership for our actions. Making the right choices and decisions that lead to a satisfactory outcome for all.

Integrity

Having the courage to act on our convictions to build trust and honesty within the organisation. Working with our partners and customers to create a feeling of openness and transparency in all that we do.

Value

Taking care and weighing up our options, aiming to get the maximum effect for every penny of public money we spend.

Equality

Valuing our differences and understanding how they can contribute to a better working environment and services that are fair and easy to access.

Strategy Map – to be added

Strategic Planning, Sustainability and Transportation Committee

5 February 2019

Sports Facilities and Playing Pitch Strategies - Approval

Final Decision-Maker	Strategic Planning, Sustainability and Transportation Committee
Lead Head of Service/Lead Director	Rob Jarman, Head of Planning and Development
Lead Officer and Report Author	Mark Egerton, Strategic Planning Manager and Sue Whiteside, Principal Planning Officer
Classification	Public
Wards affected	All wards

Executive Summary

Following this Committee's consideration of the findings of earlier drafts of the Sports Facilities and Playing Pitch Strategies, and the views of Heritage, Culture and Leisure Committee, the strategies were subject to final consultation with key stakeholders. This report summarises the representations received that have led to amendments to the strategies. The amended strategies are provided at Appendices 1 and 2, and colour hard copies of the documents are available at The Link. Links to the records of comments and actions arising from the consultation are provided as background documents 1 and 2. An Equalities Impact Assessment is attached at Appendix 3. The Committee's approval of the final strategies as part of the evidence base for the review of the Maidstone Borough Local Plan is sought.

This report makes the following recommendations to Strategic Planning, Sustainability and Transportation Committee:

That:

- 1. The Sports Facilities Strategy be approved as part of the Council's evidence base for the review of the Maidstone Borough Local Plan.
- 2. The Playing Pitch Strategy be approved as part of the Council's evidence base for the review of the Maidstone Borough Local Plan.

Timetable	
Meeting	Date
Strategic Planning, Sustainability and Transportation Committee	5 February 2019

Sports Facilities and Playing Pitch Strategies - Approval

1. INTRODUCTION AND BACKGROUND

- 1.1 The National Planning Policy Framework requires local authorities to provide the social, recreational and cultural facilities and services the community needs (NPPF, paragraph 92). Planning policies and decisions should provide for new and improved sports venues, and also guard against the loss of facilities.
- 1.2 The Sports Facilities Strategy and the Playing Pitch Strategy form part of the Council's evidence base for the review of the Maidstone Borough Local Plan, and will inform development management decisions. They also provide the Council with an evidence base for future budgetary needs or grant funding applications.
- 1.3 The strategies have been prepared by consultants Ploszajski Lynch Consulting Limited, and developed in consultation with a cross-section of key stakeholders, including sports providers/users and governing bodies. They take account of spare capacity on sites, and examine rising or falling trends in demand for individual sporting activities. The data has helped to build a picture of the level of provision, looking at four key elements: the quantity, quality, accessibility and availability of Maidstone Borough's indoor and outdoor sports facilities and playing pitches.
- 1.4 A base date of mid-2016 is used to calculate the quantitative need for additional new facilities arising from the borough's population growth to 2031, as set out in the Maidstone Borough Local Plan. The mid-2016 data can be used as a base for future updates of the strategies, for example, to reflect growth beyond 2031 that may arise as a result of the review of the Local Plan. The strategies should also be regularly reviewed to reflect rising and falling trends in demand for sports facilities.
- 1.5 The strategies will be delivered by a variety of means and by a number of organisations that have contributed to their development. New and improved sports provision may be funded through CIL or S106 contributions from new development. It will also be important to consider alternative means of providing for the borough's needs, for example, a proportion of needs may be met through an upgrade or expansion of existing sites to extend play time, by providing for alternative secure access arrangements to schools to extend opening times, or by applying for grant funding that may be available for the delivery of new and improved facilities.
- 1.6 Reports were presented to this Committee on 10 July 2018 and to Heritage, Culture and Leisure Committee (HCL) on 4 September 2018, offering Members an early opportunity to consider the findings of the strategies. An oral update was given to this Committee on 11 September 2018 explaining, among other things, that the strategies had been well received by HCL Committee, and confirming arrangements for stakeholder consultation on the draft strategies. These technical evidence documents were brought to

the attention of the Committee because of potential budgetary implications for the Council, which will be dependent on the relevant Committees' decisions to implement (or otherwise) the actions and recommendations contained within the strategies. Consequently, this Committee referred the 10 July report to the 21 November 2018 Policy and Resources Committee, to consider capital budget allocations for sports provision. The reference was noted, and budgets will be considered following HCL Committee's completion of its review of sports provision in the borough.

- 1.7 Key stakeholder consultation, to ensure that the data included in the strategies was factually correct, commenced on 18 September for Members, and on 1 October for other stakeholders. Both consultations closed on 9 November 2018. Those consulted included:
 - Maidstone Borough Councillors and Parish Councils;
 - Maidstone Leisure Trust;
 - Local sports facilities providers;
 - Neighbouring local authorities;
 - Sport England, Kent Sport and the governing bodies of sport
 - Local sports clubs; and
 - Schools.
- 1.8 As previously agreed by this Committee, the representations submitted during the consultation, together with the consultants' responses and updates to the strategies, have been published. Links to the records of comments and actions are provided at background documents 1 and 2 of this report. The strategies (provided at Appendices 1 and 2) have been amended accordingly.
- 1.9 There are two key changes to quantitative needs, emboldened in the table below.

Facility or Pitch	Needs	
Sports Halls	1.6 x 4-badminton sized sports halls	
Swimming Pools	1 x 25m 4-lane pool	
Health & Fitness Facilities	187 equipment stations	
Squash Courts	No projected additional needs	
Indoor & Outdoor Tennis	No projected additional needs	
Indoor & outdoor Bowls	No projected additional needs	
Athletic Tracks	No projected additional needs	
Football	4 x Adult pitches	
	4 x Youth 11v11 pitches	
	4 x Youth 9v9 pitches	
	2 x Mini-soccer 7v7 pitches	
	2 x Mini-soccer 5v5 pitches	
	0.77 0.84 x 3G turf pitch	
Cricket	3 x grass pitches or 3 1 x artificial turf wickets	
Rugby Union	1.5 x pitches	
Rugby League	1.5 x pitches	
Hockey	0.6 x artificial grass pitches	
American Football	No projected additional needs	
Lacrosse	0.5 x pitch and 0.1 artificial grass pitch	
Undated quantitative needs for new enorts facilities and snorts nitches		

Updated quantitative needs for new sports facilities and sports pitches

- 1.10 There are several amendments to the qualitative assessment of sports facilities/pitches arising from the additional information provided during the stakeholder consultation. These include:
 - Football grass pitches: the removal of Kent Police HQ, Shepway Green and The Maplesden Noakes School from the qualitative assessment, and the addition of Marden Playing Field.
 - Cricket facilities: a change in the quality of Marden Cricket Club practice nets from poor to good.
 - Tennis courts: Addition of Harrietsham Tennis Club; and improvements in the qualitative assessments for Freedom Leisure Maidstone and Marden tennis court.
 - Outdoor bowls clubs: addition of Lenham Bowls Club.
- 1.11 There are also a number of wide-ranging changes to the action plans in each of the strategies. These cover issues, actions, lead and partner organisations, cost estimates, and priorities. The changes are fully set out in the records of comments and actions (background documents 1 and 2), but to illustrate the types of amendments made, examples include:
 - Jubilee Playing Field, Staplehurst: additional issue/action/costs for a 3G football pitch.
 - William Pitt Field, Lenham: additional issue/action/costs/lead/priority (high) for the possible relocation of pitches to a new site in Lenham, with delivery priority increased to high.
 - Yalding Cricket Club: additional issue/action/costs for upgraded changing facilities and provision of practice nets.
 - Staplehurst Tennis Club: additional issue/action/costs/lead/priority (high) for refurbishment of two courts and provision of two courts with floodlights.
- 1.12 The strategies have been updated as a result of the representations received, and the Committee's approval of the Sports Facilities Strategy and the Playing Pitch Strategy as part of the evidence base for the review of the Maidstone Borough Local Plan is sought (the strategies are provided at Appendices 1 and 2, and colour hard copies of the documents are available at The Link).

2. AVAILABLE OPTIONS

2.1 Option A: The Committee could decide not to approve the Sports Facilities and Playing Pitch Strategies as part of the Council's evidence base. The risks associated with Option A at this point are low, but these will increase over time as the review of the Maidstone Borough Local Plan progresses through its preparation and consultation stages to examination, when the Inspector will consider whether the evidence supporting the local plan is adequate and up-to-date. Further, Option A does not provide the Council with an evidence base for future budgetary needs or grant funding applications.

2.2 Option B: The Committee could decide to approve the Sports Facilities and Playing Pitch Strategies as part of the Council's evidence base.

3. PREFERRED OPTION AND REASONS FOR RECOMMENDATIONS

3.1 Option B is the preferred Option. The Sports Facilities and Playing Pitch Strategies provide a sound up-to-date evidence base to support the review of the Maidstone Borough Local Plan. The strategies also provide the Council with an evidence base for future budgetary needs or grant funding applications.

4. RISK

4.1 The risks associated with this proposal, including the risks if the Council does not act as recommended, have been considered in line with the Council's Risk Management Framework. That consideration is shown in this report at paragraph 2.1. Officers are satisfied that the risks associated are within the Council's risk appetite and will be managed as per the Policy.

5. CONSULTATION RESULTS AND PREVIOUS COMMITTEE FEEDBACK

5.1 The key stakeholders listed in paragraph 1.7 have contributed to the preparation of the Sports Facilities and Playing Pitch Strategies, and were consulted on the penultimate iteration of the strategies to ensure the data collected was factually correct and up-to-date. Links to the results of the consultation are provided as background documents 1 and 2, and the consequential amendments to the strategies are set out in the report.

6. NEXT STEPS: COMMUNICATION AND IMPLEMENTATION OF THE DECISION

6.1 If the recommendation is agreed, the strategies will inform the review of the Maidstone Borough Local Plan. The strategies have been published on the Council's website, pending the decision of this Committee.

7. CROSS-CUTTING ISSUES AND IMPLICATIONS

Issue	Implications	Sign-off
Impact on Corporate Priorities	Accepting the recommendations will materially improve the Council's ability to achieve corporate priorities by encouraging good health and wellbeing, and by ensuring the borough has good leisure	Rob Jarman, Head of Planning and Development

	facilities to meet the needs of residents and attract visitors. In particular, the Sports Facilities and Playing Pitch Strategies support the new strategic priority to create a thriving place, with a vibrant leisure and culture offer. The reasons other choices will be less effective are set out in section 2.	
Risk Management	Risks are already covered in the report – refer to paragraphs 2.1 and 4.1.	Rob Jarman, Head of Planning and Development
Financial	The strategies identify the need for new spending to deliver new and improved sports facilities and pitches to meet the borough's future needs to 2031. The strategies will be delivered by a variety of means, including allocations as part of the review of the Local Plan, and by a number of organisations. New/improved sports provision may be funded through CIL or S106 contributions from new development, or by applying for grant funding that may be available. It will also be important to consider alternative means of providing for the borough's needs, such as the upgrade or expansion of existing sites to extend play time, or by providing for alternative secure access arrangements to schools to extend opening times.	Section 151 Officer & Finance Team
Staffing	The recommendations arising from the strategies that will be considered as part of the review of the Local Plan can be delivered within the current staffing structure.	Rob Jarman, Head of Planning and Development

Legal	There are no specific legal implications arising from the recommendations in this report.	Cheryl Parks Mid Kent Legal Services (Planning)
Privacy and Data Protection	Accepting the recommendations will increase the volume of data held by the Council. Data will be held in line with the General Data Protection Regulations and locally adopted policies.	Cheryl Parks Mid Kent Legal Services (Planning)
Equalities	It is recognised that the recommendations may have varying impacts on different communities within Maidstone. Therefore a separate equalities impact assessment has been completed, attached at Appendix 3.	Policy & Information Manager
Public Health	It is recognised that the recommendations will have a positive impact on population health and that of individuals.	Rob Jarman, Head of Planning and Development
Crime and Disorder	There are no specific implications for a negative impact on crime and disorder arising from the recommendation in this report.	Rob Jarman, Head of Planning and Development
Procurement	The procurement of consultants has followed the Council's financial procedures rules.	Rob Jarman, Head of Planning and Development Section 151 Officer

8. REPORT APPENDICES

The following documents are to be published with this report and form part of the report.

- Appendix 1: Sports Facilities Strategy
- Appendix 2: Playing Pitch Strategy
- Appendix 3: Equalities Impact Assessment

9. BACKGROUND PAPERS

- Background document 1: Sports Facilities Strategy Record of Comments and Actions
 https://www.maidstone.gov.uk/ data/assets/pdf file/0007/242638/Sports-Facilities-Strategy-Record-of-Comments-and-Actions.pdf
- Background document 2: Playing Pitch Strategy Record of Comments and Actions
 https://www.maidstone.gov.uk/ data/assets/pdf file/0006/242637/Playing-Pitch-Strategy-Record-of-Comments-and-Actions.pdf

Ploszajski Lynch Consulting Ltd.



Maidstone Borough Council Sports Facilities Strategy

January 2019

CONTENTS

1	INTRODUCTION	1
2	ASSESSING SPORTS FACILITIES NEEDS	4
3	THE LOCAL CONTEXT	8
4	STRATEGIC INFLUENCES	16
5	SPORTS HALLS	24
6	SWIMMING POOLS	38
7	HEALTH AND FITNESS FACILITIES	49
8	SQUASH COURTS	58
9	INDOOR AND OUTDOOR TENNIS	65
10	INDOOR AND OUTDOOR BOWLS	77
11	ATHLETICS TRACKS	88
12	POLICIES AND RECOMMENDATIONS	94
13	APPLYING AND REVIEWING THE STRATEGY	97

1 INTRODUCTION

1.1 Introduction

In Spring 2016 Ploszajski Lynch Consulting Ltd. (PLC) was commissioned by the Maidstone Borough Council (MBC) to produce a Sports Facilities Strategy (SFS) for the borough. This is part of a wider assessment of sport and leisure provision in the borough which also includes a playing pitch assessment.

1.2 Strategic drivers

The primary purpose of the SFS is to provide a strategic framework which ensures that the provision of indoor and outdoor sports facilities meets the local needs of existing and future residents within Maidstone Borough. Development in the Borough has brought an increase in sports provision which is able to meet some of the needs of the area. However future development is likely to put a strain on the sporting infrastructure of Maidstone. The SFS will help to secure and safeguard sport in Maidstone now and in the future.

1.3 The aim and objectives of the strategy

1.3.1 Aim

The aim of the SFS is to provide Maidstone Borough Council with an assessment of all relevant indoor and outdoor built sport facilities in the Borough. This will provide a baseline for current and future supply and demand assessments and also set out a vision with a strategic approach to sport and recreation provision in the Borough in the short, medium and long term (to 2031).

The strategy will also establish the principles to help inform where future resources should be focussed to ensure that proposed provision of indoor and outdoor sport facilities will meet future demand and reflect sustainable development objectives.

1.3.2 Objectives

The objectives of the SFS are to:

- Provide an evidence base for use in planning, investment and sports development decisions.
- Refer to, and be in general accordance with, relevant national (including the National Planning Policy Framework), regional, sub-regional and local policies and priorities.
- Provide a clear picture of existing supply, surpluses, deficits and anticipated future demand for sports facilities.
- Assess the current supply of indoor and outdoor sports facilities, with insight into the
 quality of these facilities and services, identifying possible future supply, including broad
 location and opportunities for opening up private sites for community use.

- Make reference to provision of facilities immediately adjacent to the Borough to ensure a full picture of local provision is available.
- Identify ways to increase opportunities for participation in sport and physical activity.
- Consult with key established user groups such as local teams, the local Sport and Physical Activity Alliance, the governing bodies of sport (NGB's), schools and education establishments and local key partners to apply local feedback to contextualise the results.

1.4 The scope of the strategy

1.4.1 The facilities included

The sports facilities included in the Strategy are:

- Sports halls.
- Swimming pools.
- Health and fitness facilities.
- Squash courts.
- Indoor and outdoor tennis facilities.
- Indoor and outdoor bowls facilities.
- Athletics tracks.

1.4.2 The facilities excluded

Facilities for sports not included in the Strategy are as follows, with the rationale for their exclusion. Consideration will be given to including these and the facilities needs of any other appropriate emerging sports when the strategy is next reviewed:

- Climbing facilities (on the basis that there is only one specialist facility in the district, although another is planned).
- Cycling facilities (on the basis that most participation involves the use of the public rights of way network rather than specialist provision).
- Golf courses (on the basis that there is no public or voluntary sector involvement in local provision).
- Specialist gymnastics facilities (on the basis that there is only one specialist facility in the district at Pegasus Gymnastics Club, plus the Dhama Gym Club which uses non-specialist sports hall provision at Maidstone Leisure and is therefore included under the sports halls assessment).

- Specialist trampolining facilities (on the basis that there is only one commercial facility in the borough at Gravity Trampoline Parks and other activity is delivered within non-specialist sports halls and is therefore included under the sports halls assessment).
- Rowing and Watersports (on the basis that there is only on rowing club in the borough Maidstone Invicta and only one Watersports centre in Mote Park).
- Village halls and community centres (on the basis that whilst they cater for a wide variety of recreational-level sport and physical activity, they are non-specialist sports facilities).

1.5 The study methodology

The methodology for the study follows the 'Assessing Needs and Opportunities Guidance' (2014) approach (ANOG), developed by Sport England. The process involves two parts and three stages as follows:

- **Part One -** Undertaking the assessment.
 - **Stage A:** Prepare and tailor the assessment.
 - Stage B: Gather information on supply and demand.
 - **Stage B:** Bring the information together.
- Part Two Stage C: Applying the assessment.

1.6 Strategy format

The structure of the Strategy document is as follows:

- Assessing sports facilities needs in Maidstone.
- The local context for facilities provision.
- Strategic influences on facilities provision.
- Sports halls.
- Swimming pools.
- Health and fitness facilities.
- Squash courts.
- Indoor and outdoor tennis facilities.
- Indoor and outdoor bowls facilities.
- Athletics tracks.
- Policies and recommendations.
- Applying and reviewing the strategy.

2 ASSESSING SPORTS FACILITIES NEEDS IN MAIDSTONE

2.1 Introduction

This section explains the basis upon which the current sports facilities needs in Maidstone have been identified, along with the approach for identifying the additional provision that will be needed as a result of population growth.

The methodology applied to assess the needs and opportunities for sports facilities follows Sport England's recommended approach, advocated in "Assessing Needs and Opportunities Guidance" (2014).

2.2 Preparing and tailoring the approach

MBC convened a project steering group led by officers from the Planning and Development department and involving officers from Culture and Leisure and Grounds Maintenance and the Maidstone Leisure Trust, to devise:

- The aims and objectives of the review of sports and leisure facilities in the borough.
- The scope of the exercise, including the types of facilities to include, the geographical scope and the overall timeframe for the assessment.
- The local and wider strategic context.
- The project management arrangements for the study, including the decision to engage assistance from external consultants.

A project brief was produced, approved and signed-off to complete Stage A of the process.

2.3 Assessing sports facilities supply

The assessment of sports facilities supply at Stage B of the study involved four main elements:

- **Quantity:** Establishing what facilities there are in the borough, with details of their dimensions, technical information like playing surfaces and floodlighting. This included consideration of facilities not currently in use, not available to the community and significant provision in neighbouring areas that serves some needs of Maidstone residents.
- **Quality:** Auditing the quality of all aspects of all facilities. This involved assessing each facility in terms of its condition (its age, appeal, fabric and ancillary provision like changing and car parking factors that will influence its attractiveness to users) and fitness for purpose (its technical specifications and ability to accommodate an appropriate standard of play).
- Accessibility: Determining spatial distribution of provision in the borough by GIS mapping of each facility type, including catchment analysis appropriate to the scale and role of each facility.

Availability: Identifying how much each facility is used, whether there is any existing spare
capacity and if there is any scope to increase capacity. This involved consideration of
programming and usage data, opening times and pricing levels, which was secured through
consultation with facility providers and operators.

The information was collated and analysed in a facilities supply report, which was evaluated and approved by the project steering group.

2.4 Assessing sports facilities demand

The assessment of sports facilities demand at Stage B of the study involved five main elements:

- **Local population profile:** Establishing the local demography, including the size, age profile, affluence/deprivation, health indices and growth projections.
- **Sports participation:** Identifying local sports participation characteristics, through analysing the results of Sport England's 'Active People' survey, market segmentation data, local facilities usage figures and a survey of local clubs to establish membership patterns and trends.
- *Unmet, displaced and future demand:* In addition to current expressed demand, analysis of unmet (demand which exists but cannot currently be satisfied), displaced (demand from within the borough that is satisfied elsewhere) and future demand (based on projected population and participation increases) was identified.
- **Local participation priorities:** Establishing and local priorities for the use of sports facilities, such as those relating to corporate health and well-being policies.
- **Sport-specific priorities:** Determining through consultation with Kent Sport, the governing bodies of sport and a local sports clubs survey, whether there are any sport-specific priorities for Maidstone.

The information was collated and analysed in a facilities demand report, which was evaluated and approved by the project steering group.

2.5 Assessing the balance between sports facilities supply and demand

To complete Stage B of the process, the supply and demand information was brought together for each type of facility to establish:

- **Quantity:** Are there enough facilities with sufficient capacity to meet needs?
- **Quality:** Are the facilities fit for purpose for the users?
- *Accessibility:* Are the facilities in the right physical location for the users?
- **Availability:** Are the facilities available for those who want to use them?

Where appropriate for some types of facility, the assessment included the use of Sport England planning tools, in particular:

- Facilities Planning Model: The Facilities Planning Model (FPM) comprises a spatial assessment of sports hall and swimming pool provision based on the nature of demand within an area and the available supply, taking into account issues such as capacity (hours of availability in the peak period) and accessibility.
- **Sports Facilities Calculator:** The Sports Facility Calculator (SFC) has been developed by Sport England to help local planning authorities quantify how much additional demand for the key community sports facilities (swimming pools, sports halls, indoor bowls and artificial grass pitches) is generated as a result of new growth linked to specific development locations

The information was collated and analysed in a supply and demand assessment report, which was evaluated, approved and signed-off by the project steering group to complete Stage B of the process.

2.6 Applying the assessment - Developing the strategy

The results of the assessment were applied to produce a Sports Facilities Strategy for the borough, which included:

- Options for provision: The options for meeting current and future facilities needs were identified under Sport England's recommended headings of 'Protect', 'Provide' and 'Enhance'.
- **Policy recommendations:** Arranged under the headings of 'Protect', 'Provide' and 'Enhance', planning policy recommendations were developed to ensure that the implementation of the strategy will be supported by the provisions of the Local Plan.
- **Action plan:** An action plan was developed for each type of sports facility, linking identified issues with specific actions, including the organisations responsible for lead and support roles, the resource implications and the respective priorities.
- **Delivery:** Mechanisms for securing developer contributions towards the costs of meeting additional facilities arising from housing growth in the borough were developed.
- *Monitoring and review:* The arrangements for ensuring that the SFS remains robust and up-to-date were specified.

2.7 Sources of information

Information was gathered throughout the process from a wide range of consultees including:

- **Sport England:** Guidance on the assessment methodology.
- *Maidstone Borough Council:* Consultation with officers from Leisure, Planning and Grounds Maintenance on their respective areas of responsibility.

- *Maidstone Leisure Trust:* Data on usage of the key facilities at Maidstone Leisure Centre.
- Other local sports facilities providers: Consultation with organisations such as the YMCA and commercial health and fitness operators on usage levels and spare capacity.
- Neighbouring local authorities: Information on their sports facilities assessments and
 the impact of any cross-border issues was obtained from Ashford Borough Council,
 Medway Council, Swale District Council, Tonbridge and Malling Borough Council and
 Tunbridge Wells Borough Council.
- *Kent Sport:* Information on local and wider strategic priorities.
- Governing bodies of sport: Information on local and wider strategic priorities and local supply and demand information.
- **Sports clubs:** Information on sports facilities provision and use, current and future needs and opinions on quality.
- **Parish Councils:** Information on the quantity and quality of facilities that they provide.
- **Schools:** Information on sports facilities provision and use, plus attitudes towards community use.

2.8 Summary

Assessing sports facilities needs in Maidstone borough using the approach advocated by Sport England in its 'Assessing Needs and Opportunities Guidance' has ensured that the exercise is both robust and evidence-based and as a result complies with the provisions of the Government's planning policy framework.

3 THE LOCAL CONTEXT FOR FACILITIES PROVISION

Key findings:

- Overall sports participation rates: Historically, sports participation rates in Maidstone
 were higher than the respective county and regional averages. However, the more recent
 'Active Lives' Survey suggests that rates have fallen back recently to lower than the wider
 geographical averages.
- **Geographical variations in participation:** There are significant differences in sports participation between the urban (where rates are lower) and rural (where rates are higher) parts of the borough, which will impact upon demand patterns.
- **Population growth:** The borough's population is projected to increase by 22,380 people by 2031. This will create significant additional demand for sports facilities.
- **Dominant' market segments:** Swimming and fitness activities feature highly in the sporting preferences of the 'dominant' market segments in Maidstone, which will inflate local demand for facilities that provide for these sports.
- *Facilities supply:* Sports facilities are provided by a mosaic of owners and operators from the public, voluntary and commercial sectors, which highlights the need for and benefits of a strategic approach to co-ordinating provision.

3.1 Introduction

This section identifies the context within which sports facilities provision is made in Maidstone.

3.2 Background

Maidstone is the county town of Kent and occupies a central location in the county. It stands on the River Medway which links the town to the Thames estuary. The Borough of Maidstone is one of the most attractive areas in the country in which to live, work or to visit, lying between the North Downs and the Weald. The borough's easy access to both the attractions of rural Kent and of London means that Maidstone itself and the nearby towns and villages are highly desirable locations. Maidstone is at the centre of a good transport network with good rail and motorway access to London, the Channel ports and thence to Europe.

3.3 Population

The key population statistics are as follows:

3.3.1 Current population

Maidstone is the most populous of the Kent districts. The 2011 census measured the population as 155,143. 107,627 people live in the town of Maidstone, with the remainder located in surrounding villages. According to Kent County Council's *Business Intelligence Statistical Bulletin'* (2017) the population of the borough increased to 166,400 by the middle of 2016, an increase of 11,257 (7%).

3.3.2 Age structure

Maidstone has a relatively elderly age structure. The borough has a slightly lower proportion of people aged under 25 years (29.4%) compared with Kent as a whole (29.8%).

3.3.3 Ethnicity

Maidstone's population is comparatively ethnically homogeneous with 94% of residents classifying themselves as White. 3.2% classify themselves as Asian with 0.9% being Black African or Black Caribbean.

3.3.4 Population growth

MBC's 'Strategic Housing Market Assessment' (2015) confirmed the objectively assessed housing need for the borough over the period 2011 to 2031 as 17,660 dwellings. Of these 8,335 have already been built or granted planning permission. This scale of development will increase the borough's population by 22,380 to 177,523 people by 2031. This will represent an increase of 14.4% over the 2011 census figure.

3.4 Deprivation

According to the Government's 2015 Indices of Multiple Deprivation, Maidstone is a comparatively prosperous area. It ranks 206th out of 326 English local authorities in terms of overall deprivation. However, this overall rating does hide some local inequalities. Public Health England estimates that 4,100 children (14.3%) in the borough live in poverty.

3.5 Health

Local health indices are recorded in Public Health England's 'Health Profile for Maidstone' (2015). These show that in general the health of people in Maidstone is better than in England as a whole:

- Life expectancy at birth is higher than the national averages by 0.8 years for men and 0.5 years for women. However, there is a life expectancy gap of 5.4 years for men and 3.8 years for women between the most and least deprived parts of the Borough.
- 17.3% of year 6 children in Maidstone are obese, compared with a national average of 19.1%.
- Only 18.9% of adults in the Borough are obese, compared with a national average of 23%.

3.6 'Active People' survey

Sport England's 'Active People' surveys 9 and 10 identified the following key measures of adult (16+) participation in sport and physical activity in Maidstone:

3.6.1 Overall participation

Overall rates of regular adult participation in sport and physical activity (at least one session of 30 minutes of moderate intensity exercise per week) in Maidstone in 2015/16 were 39.3%, which is above the Kent average of 35.4% and above the 38.3% figure for the south-east as a whole.

3.6.2 Volunteering

The percentage of the population volunteering to support sport for at least one hour a week in Maidstone is 11.5% which is below both the south-east average of 13.6% and the national average of 12.6%.

3.6.3 Club membership

The percentage of the population belonging to a sports club in Maidstone is 26.9% above the south-east average of 24.5% and the national average of 22%

3.6.4 Coaching

The percentage of the Maidstone population receiving sports coaching in the last twelve months was 13.1% in 2015/16, below the south-east average of 18.1% and the England average of 15.6%.

3.6.5 Organised competition

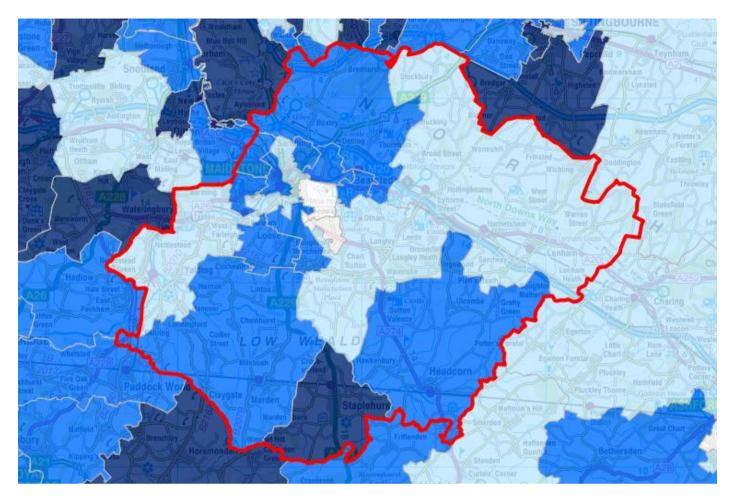
The percentage of the Maidstone population taking part in a sporting competition in the last twelve months was 16.1% in 2015/16, above the south-east figure of 15.6% and the national average of 13.3%.

3.6.6 Satisfaction

The percentage of adults who are very or fairly satisfied with sports provision in Maidstone in 2015/16 was 62.2%, below the south-east figure of 64.3% and in line with the England average of 62.2%.

3.6.7 Geographical variations

Whilst overall rates of participation in the borough are relatively high, as the map overleaf identifies, there are large variations at Middle Super Output Area (MSOA) level, with two areas in the south of Maidstone town in the lowest quartile nationally and one around Staplehurst in the highest quartile.



Lowest quartile
Low middle quartile
Upper middle quartile
Highest quartile

3.6.8 Individual sports

The 'Active People' survey also measures levels of participation in individual sports at local authority level and the results for Maidstone, compared with the figures for the South East and England are tabulated below

Sport	Maidstone	South East	England
Swimming	11.7%	12.2%	11.5%
Gym	9.9%	10.9%	10.9%
Health and fitness	7.2%	6.6%	6.7%
Cycling	7.0%	9.5%	8.1%
Running	6.2%	6.7%	6.5%

3.7 'Active Lives' survey

In 2017, Sport England replaced the 'Active People' survey with the 'Active Lives' survey, which broadens the definition of engagement in sport and physical activity, with a greater focus on measuring inactivity. The definitions used in the survey are as follows:

- **Sport and physical activity:** This includes bouts of at least 10-minutes of moderate or higher intensity sports activities, walking and cycling for leisure or travel, fitness activities and dance.
- Active: The 'Active' population is defined as those doing at least 150 minutes of the above activities per week.
- *Fairly active:* The 'Fairly active' population is defined as those doing at between 30 and 149 minutes of the above activities per week.
- *Inactive:* The 'Inactive' population is defined as those doing at 30 minutes or less of the above activities per week.

The key data for Maidstone from the 2018 survey is set out below:

Area	Active	Fairly active	Inactive
Maidstone	60.7%	15.3%	24.0%
Kent	62.9%	13.3%	22.8%
South-East	65.2%	12.5%	22.3%
England	61.8%	12.5%	25.7%

3.8 Market Segmentation

Sport England has analysed 19 adult sporting market segments, to better understand specific motivations for sports participation and barriers to doing more sport and physical activity. The data provides a useful way of anticipating demand for individual types of activity, based upon the extent to which each segment is over or under represented in the local population.

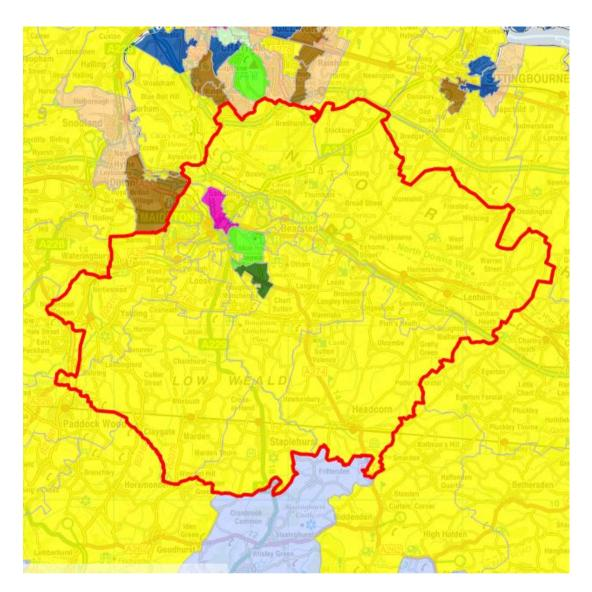
Sport England classifies all market segments with more than 7% of the adult population as 'dominant' and their sporting preferences therefore influence facilities demand in the area. The 'dominant' market segments in Maidstone are listed below:

Segment name	Characteristics	Sports that appeal
Settling down males	• Age 26-45	• Canoeing
	• Married	• Skiing
	Owner-occupied	• Cricket
	•Employed full-time	• Golf
	● 50% have children	Cycling
	• Social class ABC1	• Squash
• 32% do 3x30 minutes exercise per w		• Football
	• 27% do no exercise	

Segment name	Characteristics	Sports that appeal
Stay at home mums	• Age 26-45	• Swimming
	Married	• Tennis
	Owner-occupied	 Badminton
	• Employed part-time/at home	Cycling
	Children	• Aerobics
	• Social class ABC1	 Horse riding
	• 25% do 3x30 minutes exercise per week	• Pilates
	• 33% do no exercise	• Exercise bike
Comfortable mid-life	• Age 36-65	• Sailing
males	• Married	• Gym
	Owner-occupied	• Football
	Employed full-time	 Jogging
	• 50% have children	• Badminton
	• Social class ABC1	• Golf
	• 26% do 3x30 minutes exercise per week	Cycling
	• 39% do no exercise	• Cricket
Empty nest career	• Age 46-55	• Swimming
ladies	• Married	• Yoga
	Owner-occupied	• Walking
	Employed full-time	 Horse riding
	No dependent children	• Aqua aerobics
	• Social class ABC1	• Pilates
	• 25% do 3x30 minutes exercise per week	• Step machine
	• 44% do no exercise	• Gym
Early retirement	• Age 56-65	Swimming
couples	• Married	• Sailing
	Owner-occupied	• Walking
	Retired/employed full-time	• Golf
	No dependent children	• Aqua aerobics
	• Social class ABC1	Shooting
	• 19% do 3x30 minutes exercise per week	• Bowls
	• 54% do no exercise	• Fishing

• Geographical variations: The 'dominant' market segment in each Middle Super Output Area in Maidstone is mapped overleaf. 'Settling Down Males' (marked in yellow) are the 'dominant' segment in all but three areas of Maidstone town.

74



3.9 The local sports facilities supply network

Sports facilities provision in Maidstone comprises a mixed economy involving the public, voluntary and commercial sectors. The key providers are as follows:

- *Maidstone Leisure Trust:* The Leisure Trust manages the major community leisure facility in the borough at Maidstone Leisure Centre.
- **YMCA:** The YMCA provides a community-focussed sports centre in Maidstone with a range of indoor and outdoor facilities.
- **Schools:** Schools in the public and private sectors are major sports facilities providers in the borough, although not all provision is community accessible.
- **Sports clubs:** Voluntary sector sports clubs provide and run a range of mostly smaller facilities, in particular tennis courts and bowls greens.

- *Commercial providers:* The commercial sector is very active in Maidstone, from major national operators like David Lloyd, though to small local businesses. Health and fitness facilities comprise the main form of commercial provision, but some facilities also include tennis courts.
- *Parish councils:* Parish councils make some limited provision in the rural parts of the borough, principally tennis courts.

3.10 The implications for sports facilities provision

The implications of the local context for sports facilities provision in Maidstone are as follows:

- **Relative affluence:** Maidstone is a relatively affluent area and this is typically associated with higher rates of participation in sport and physical activity.
- *Population growth:* The borough's population is projected to increase by 22,380 people by 2031. This will create significant additional demand for sports facilities.
- Overall sports participation rates: Based upon the 'Active People' survey data, general participation rates in sport and physical activity are higher than the respective county and regional averages. However, the more recent 'Active Lives' Survey suggests that rates have fallen back recently to lower than the wider geographical averages.
- *Geographical variations in participation:* Analysis of participation rates at Middle Super Output Area level reveal significant differences between the urban and rural parts of the borough, which will impact upon demand patterns.
- **'Dominant' market segments:** Swimming and fitness activities feature highly in the sporting preferences of the 'dominant' market segments in Maidstone, which will inflate local demand for facilities that provide for these sports.
- *Facilities supply:* Sports facilities are provided by a mosaic of owners and operators from the public, voluntary and commercial sectors, which highlights the need for and benefits of a strategic approach to co-ordinating provision.

4 STRATEGIC INFLUENCES ON FACILITIES PROVISION

Key findings:

- *Maidstone Strategic Plan:* Encouraging the good health and well-being of Maidstone residents is a key action area. The key challenge for all sports facilities providers is to ensure that their 'offer' is sufficiently relevant and attractive to engage a wider participation base, including people who are currently inactive.
- *Maidstone Planning policy:* A robust, evidence-based assessment of sports facilities needs in the borough is required to inform planning policy, including the Local Plan Review and this SFS will provide this.
- County priorities: Kent Sport's Strategic Framework includes a priority for improving sports facilities provision based on strategic and community need, including those on school sites and highlights the need to tackle inactivity and encourage under-represented groups.
- **National sports policy shifts:** The move in national sports policy towards prioritising new participants will create a challenge for sport to ensure that the traditional facilities 'offer' is sufficiently relevant and attractive to engage a wider participation base, including people who are currently inactive.
- Governing body of sport priorities: There are no major identified strategic facilities needs
 or opportunities in Maidstone, but some potential to link with funding programmes that
 might enhance local provision.

4.1 Introduction

This section examines the influence of relevant policies and priorities on sports facilities provision in Maidstone, including the impact of national strategies.

4.2 Maidstone Council's Strategic Plan

The Council's work is guided by 'The Strategic Plan 2015-2020'. The 2017/8 refresh of the plan sets out the vision for the area 'that our residents live in decent homes, enjoy good health and a pleasant environment, with a successful economy that is supported by reliable transport networks'. The vision is being delivered through several Action Areas of which the most relevant to the SFS are:

- Ensuring there are good leisure and cultural attractions.
- Encouraging the good health and wellbeing

Success in these areas will be measured by customer satisfaction with the council's leisure and cultural attractions and some, unspecified health indicators.

4.3 Maidstone Local Plan

The Local Plan sets out local planning policies and identifies how land is used, determining what will be built where. Adopted local plans provide the framework for development and must be positively prepared, justified, effective and consistent with national policy. The Maidstone Borough Local Plan was adopted in October 2017 and sets out the spatial vision for the future as supporting the wider vision of the borough:

- The council's vision for the borough is set out in the Strategic Plan (2015) and its 2017/18 refresh. The Maidstone Borough Local Plan is the spatial expression of the council's vision.
- Policy DM20 deals with Community Facilities, including sports provision and states that:
 - Residential development which would generate a need for new community facilities or for which spare capacity in such facilities does not exist, will not be permitted unless the provision of new, extended or improved facilities (or a contribution towards such provision) is secured as appropriate by planning conditions, through legal agreements or through the Community Infrastructure Levy'.
 - Proposals which would lead to a loss of community facilities will not be permitted unless demand within the locality no longer exists or a replacement facility acceptable to the council is provided'.
 - 'The council will seek to ensure, where appropriate, that providers of education facilities make provision for dual use of facilities in the design of new schools, and will encourage the dual use of education facilities (new and existing) for recreation and other purposes'.

4.4 Kent Health and Wellbeing Strategy

Maidstone Borough Council is a member of the West Kent CCG Health and Wellbeing Board. This board is responsible for delivery in that area of the wider 'Kent Joint Health and Wellbeing Strategy 2014-2017' (2014). The health vision as set out in the strategy is 'to improve health and wellbeing outcomes, deliver better coordinated quality care, improve the public's experience of integrated health and social care services, and ensure that the individual is involved and at the heart of everything we do'. The strategy makes no mention of sport and physical activity is promoted only as a way of decreasing obesity. No specific targets for participation are set out.

4.5 Kent Sport's Strategic Framework

Kent Sport (the Kent and Medway County Sports Partnership) produced a 'Towards an Active County - Strategic Framework' (2017), with nine key themes for sport and physical activity in the county to 2021:

- Supporting the inactive to become active: Based upon at least 30 minutes of moderate intensity exercise per week.
- Maximising the benefits of sport and physical activity to other social agendas: This includes physical wellbeing, mental wellbeing, social and community development, individual development and economic development.

- *Increasing participation:* In sport and physical activity and providing appropriate opportunities to help ensure habits become resilient and the core market is sustained.
- **Providing appropriate opportunities for children and young people:** To be active as they transition through different stages of their lives.
- Addressing the inequalities: In sport and physical activity engagement, with a particular
 focus on those in lower socio-economic groups, women and girls, disabled people and older
 people.
- *Improving facilities:* For sport and physical activity, ensuring they attract new customers, meet customer need and provide a good customer experience.
- **Supporting the voluntary sector and volunteering:** Ensuring diversity amongst volunteers.
- Supporting and developing talented performers:
- *Maximising the use of major events:* To promote participation and volunteering opportunities.

Specific facilities objectives are as follows:

- Facilities should be welcoming and provide a varied programme, including traditional and non-traditional sport/physical activities, to encourage and support a diverse range of people to become active or engaged in sport. This should include investigating new and innovative facilities and equipment, and should also take account of access, cultural, or gender requirements of users.
- Partners should promote the outdoors environment, including the countryside, as a means for people to become and stay active.
- Partners should consider and promote the use of local community assets (e.g. community halls and open spaces) in order to provide local, accessible opportunities that people can build into their everyday life.
- The training of facility staff and volunteers should be undertaken to ensure high standards in health and safety, customer service and awareness of the needs of inactive people and under-represented groups, to ensure facilities cater for a wide range of customers.

4.6 The Government's Planning Policies

In July 2018, the Government published revisions to the 'National Planning Policy Framework' (2018), setting out its economic, environmental and social planning policies for England. Taken together, these policies articulate the Government's vision of sustainable development, which should be interpreted and applied locally to meet local aspirations. The policies of greatest relevance to sports facilities provision and retention are as follows:

- **Sustainable development:** 'The purpose of the planning system is to contribute to the achievement of sustainable development. Sustainable development means development that meets the needs of the present without compromising the ability of future generations to meet their own needs'.
- **Health and well-being:** 'Local planning authorities should work with public health leads and health organisations to understand and take account of the health status and needs of the local population, including expected future changes, and any information about relevant barriers to improving health and well-being'.
- Open space, sports and recreational facilities: 'Access to good quality opportunities for sport and recreation can make an important contribution to the health and well-being of communities. The planning system has a role in helping to create an environment where activities are made easier and public health can be improved. Planning policies should identify specific needs and quantitative or qualitative deficits or surpluses of sports and recreational facilities in the local area. The information gained from this assessment of needs and opportunities should be used to set locally derived standards for the provision of sports and recreational facilities'.
- Existing open space, sports and recreational buildings and land should not be built on unless:
 - An assessment has been undertaken which has clearly shown the open space, buildings or land to be surplus to requirements; or
 - The need for and benefits of the development clearly outweigh the loss'.

The Government also issued 'National Planning Practice Guidance' in 2014 and the following is of particular relevance to sports facilities:

- **Sport and recreation provision:** 'Open space should be taken into account in planning for new development and considering proposals that may affect existing open space. It can provide health and recreation benefits to people living and working nearby'.
 - 'Authorities and developers may refer to Sport England's guidance on how to assess the need for sports and recreation facilities'.
 - Local planning authorities are required to consult Sport England in certain cases where development affects the use of land as playing fields. Where there is no requirement to consult, local planning authorities are advised to consult Sport England in cases where development might lead to loss of, or loss of use for sport, of any major sports facility, the creation of a site for one or more playing pitches, artificial lighting of a major outdoor sports facility or a residential development of 300 dwellings or more'.

- Health and well-being: 'Local planning authorities should ensure that health and wellbeing, and health infrastructure are considered in local and neighbourhood plans and in planning decision making'.
 - 'Development proposals should support strong, vibrant and healthy communities and help create healthy living environments which should, where possible, include making physical activity easy to do'.
 - 'Opportunities for healthy lifestyles must be considered (e.g. planning for an environment that supports people of all ages in making healthy choices, helps to promote active travel and physical activity and promotes high quality open spaces and opportunities for play, sport and recreation).

4.7 The Government's Sports Strategy

The Government's sports strategy 'Sporting Future: A New Strategy for an Active Nation' (2015) sets the context for a national policy shift. It contains the following material of relevance to sports facilities provision in Maidstone:

- The Strategy seeks to 'redefine what success looks like in sport' by concentrating on five key outcomes: physical wellbeing, mental wellbeing, individual development, social and community development and economic development.
- The benefit of engaging those groups that typically do little or no activity is immense. Future funding will therefore focus on those people who tend not to take part in sport, including women and girls, disabled people, those in lower socio-economic groups and older people.

4.8 Sport England Strategy

Sport England's strategy 'Towards an Active Nation' (2016) contains a significant policy shift to encourage more currently inactive people to become active, with a relative move away from support for programmes aimed at existing participants. Elements of particular relevance to sports facilities provision in Maidstone are as follows:

- More money and resources will be focused on tackling inactivity because this is where the gains for the individual and for society are greatest.
- There will be greater investment in children and young people from the age of five to build positive attitudes to sport and activity as the foundations of an active life.
- Sport England will work with those parts of the sector that serve existing participants to help them identify ways in which they can become more sustainable and self-sufficient.

4.9 Governing Bodies of Sport Strategies

A number of the governing bodies of sport have produced facilities strategies, which are summarised below, to assess their implications for provision in Maidstone borough:

Sport	Facilities priorities	Implications for Maidstone
Athletics	A hierarchy of facilities is proposed in UK Athletics <i>Facilities Strategy</i> 2014 - 2019' (2014) including:	Existing athletics track provision means that
	• Club Training Venue - Track and field facilities (indoor and outdoor) that have a strong anchor club with 100+ track and field members. To support site sustainability, Club Venues should have excellent social and ancillary provision and facilities that actively encourage multi-sport usage.	there are no immediate needs for smaller-scale facilities.
	• Compact Athletics Facility - A new generation of affordable and sustainable indoor and outdoor athletics satellite facilities that provide a stepping stone into Club Venues. They are designed to fit available spaces and budgets and provide functional, inspiring, facilities at which people of all ages and abilities can improve their fitness and confidence and develop the fundamental athletics movement skills.	
Badminton	Badminton England's 'National Facilities Strategy (2012) lists the specific requirements of facilities used for badminton: • The hall should have a sprung floor as a minimum.	Maidstone is identified as a priority area.
	 The lighting must be suitable (no lights above the courts and no natural light). 	
	 There should be appropriate space around the court for safety. The walls must be the right colour (green or blue). 	
	• The ceiling must be the appropriate height (6.7m). Priority areas are identified for 'Community Badminton Networks'.	
Basketball	The British Basketball Federation's <i>Transforming Basketball Together in Britain 2016 - 2028</i> ' (2016) contains an objective to 'develop a clear facilities strategy for basketball, creating community hubs including, where appropriate, arenas that sit at the heart of communities and are homes for the leading elite and community clubs'.	Maidstone is not identified as a priority area.
Gymnastics	British Gymnastics' Facility Strategy 2017 - 2021' (2017) identifies a range of gymnastics facilities options:	Opportunities to create or enhance local
	• Standalone dedicated facilities - Achievable for most clubs. Can provide for participation and competition.	gymnastics provision.
	Multi-venue dedicated facilities - For large club-based organisations looking to further expand opportunities.	
	• Dedicated facility as part of a multi-sport venue - Most likely to be local authority-based projects.	
	• Non-dedicated space as part of leisure centre - Ideal for club delivery and mass participation activities.	
	• Satellite venues - Opportunities for clubs to scale up their programmes and increase activity options.	
	• Non-dedicated spaces in leisure centres - Ideal for introductory level, mass participation programmes.	

Sport	Facilities priorities 2013 - 2017	Implications for
		Maidstone
Squash	England Squash and Racketball's 'Game Changer: Participation	Maidstone is not
	Strategy' (2015) states that 'although we support the development	identified as a priority
	of facilities, our resources cannot create a significant impact on	area.
	the thousands of courts in the country. Our past efforts to	
	support court development have been beneficial but limited'.	
Swimming	Swim England's Towards a Nation Swimming: A Strategic Plan for	There is potential to
	Swimming in England 2017 - 2021' (2017) has no facilities priorities	optimise and rationalise
	but includes a commitment to 'working with providers to create a	*
	swimming environment that is more inclusive and exceeds the	through co-ordinated
	expectations of swimmers'.	programming.
Table	Table Tennis England's 'Facilities Strategy 2015 - 2025' (2015)	Equipment packages may
tennis	identifies that table tennis takes place in a variety of settings:	enhance local
	• Formal club-led environments - Consisting of dedicated	participation
	table tennis facilities (equipped for and predominantly used by	opportunities.
	table tennis), school halls, community halls, church halls,	
	multisport clubs and leisure centres.	
	• Informal social environments - Including bars, workplaces,	
	parks, sport-specific clubs and community spaces.	
	To support sustainable clubs, the priorities are:	
	Establish a minimum of one accessible, high quality dedicated	
	multi-table facility in every active county.	
	Support current clubs to ensure long-term security of use of	
	their facilities and to develop facilities or access multisport and	
	multi-use environments.	
	To support the social recreational game, the priorities are:	
	• Support the implementation of free-to-use outdoor tables,	
	prioritising centres of population.	
	Establish a network of social table tennis venues offering	
	vibrant informal environments for all.	
Tennis	The Lawn Tennis Association's 'Transforming Tennis Together'	Significant opportunities
	programme will invest £125 million over 10-years to improve	to improve local
	local tennis facilities, with a target to:	facilities, linked to tennis
	• Increase the number of covered and floodlit courts by 50%.	participation
	• Install online booking and entry systems so everyone can book	programmes.
	a tennis court easily from their mobile phone, computer or	
	tablet.	
	• Refurbish courts, clubhouses and other social spaces to ensure	
	players have a great experience every time they visit.	
	• Support other innovative and creative ideas that meet local	
	demand.	
	ucmanu.	

4.10 The implications for sports facilities provision

The implications of the key strategic influences on sports facilities provision in Maidstone are:

- *Maidstone Strategic Plan:* Encouraging the good health and well-being of Maidstone residents is a key action area. The key challenge for many sports is to ensure that their 'offer' is sufficiently relevant and attractive to engage a wider participation base, including people who are currently inactive.
- *Maidstone Planning policy:* A robust, evidence-based assessment of sports facilities needs in the borough is required to inform planning policy, including the Local Plan review and this SFS will provide this to help ensure good future provision.
- **County priorities:** It is an identified priority to ensure that appropriate facilities provision is made to support an increase in sport and physical activity.
- National sports policy shifts: The move in national sports policy towards prioritising new participants will create a challenge for sport to ensure that the traditional facilities 'offer' is sufficiently relevant and attractive to engage a wider participation base, including people who are currently inactive.
- Governing body of sport priorities: There are no major identified strategic facilities needs or opportunities in Maidstone, but some potential to link with funding programmes that might enhance local provision.

5 SPORTS HALLS

Key findings:

- **Quantity:** There are nine community-accessible sports halls in Maidstone, plus one other facility without public access. There is no current spare peak-time sports hall capacity in the borough. Additional demand by 2031 will amount to the equivalent of 1.6 four-badminton court sized sports halls with full community access.
- **Quality:** The quality of most aspects of most sports halls is rated as 'average' or better. Only two sports halls comply with (or exceed) the dimensions recommended by Sport England for halls that can cater for a full range of multi-sports use.
- **Accessibility:** All the main populated areas of the borough are within 15-minutes driving time of a community-accessible sports hall with 'pay-and-play' access.
- Availability: Seven of the nine sports halls in the borough are on school sites, with limited midweek daytime access and only four halls offer regular weekend availability. None of the school facilities has secured community use.

5.1 Introduction

This section examines the provision of sports halls in Maidstone. Sports halls are defined as indoor halls with multi-sport markings and minimum dimensions equivalent to three badminton courts (27m x 18m). Sports halls cater for a wide range of sporting needs, including aerobics, indoor athletics, badminton, basketball, boxing, indoor cricket, five-a-side football, gymnastics, handball, korfball, netball, roller skating, table tennis, trampolining and volleyball.

5.2 Quantity

5.2.1 Sports halls with community use

The location and dimensions of sports halls with community use in Maidstone is as follows:

Facility	Address	Dimensions	Year built
Cornwallis Academy	Hubbard Lane, Coxheath ME17 4HX	33m x 18m	2011
Lenham School	Ham Lane, Lenham ME17 2LL	33m x 17m	1972
Maidstone Grammar School	Barton Road, Maidstone ME15 7BT	33m x 17m	1965
Maidstone Leisure Centre	Mote Park, Maidstone ME15 8NQ	32m x 26m	1991
New Line Learning Academy	Ham Lane, Lenham ME17 2LL	31m x 26m	2010
St Augustine Academy	Boughton Lane, Maidstone ME15 9QL	36.6m. x 18.3m	2007
Sydney Wooderson Sports Centre	North Street, Sutton Valence ME17 3HN	45m x 23m	2005
The Maplesden Noakes School	Buckland Road, Maidstone ME16 0TJ	33m x 18m	2008
YMCA	Melrose Close, Maidstone ME15 6BD	34.5m x 20m	2011

5.2.2 Sports halls without community use

The location and dimensions of the sports hall without community use in Maidstone is as follows:

Facility	Address	Dimensions	Year built
St. Simon Stock School	Oakwood Park, Maidstone ME16 0JP	34.5m x 20m	2005

5.3 Quality

5.3.1 The criteria assessed

The quality of sports halls was assessed by a non-technical visual inspection during a site visit to all facilities. The criteria that were evaluated were as follows:

- *Playing area:* The overall condition, playing surface, clear span roof height, lighting, spectator provision, equipment and fitness for purpose.
- *Changing facilities:* The capacity, condition and fitness for purpose.
- **Disability access:** The extent of full disabled access to the facility, including the provision of access ramps, dedicated changing, toilets and car parking.
- *Maintenance and cleanliness:* The quality of maintenance and cleanliness standards.
- General access: Including car parking, signposting, external lighting and proximity to public transport.

5.3.2 The basis of the ratings

The facilities were rated on a five-point scale, where 5 equates to 'very good' (highlighted in green below), 4 to 'good' (also highlighted in green below), 3 to 'average' (highlighted in yellow below), 2 to 'poor' (highlighted in red below) and 1 to 'very poor' (also highlighted in red below). The ratings for the sports halls in Maidstone are shown in the table below.

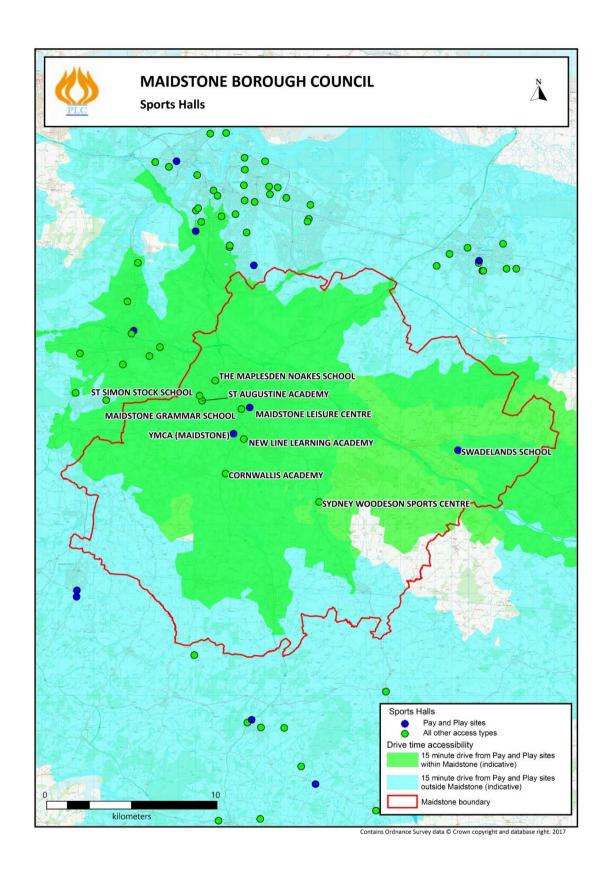
Facility	Playing area	Changing	Disability Access	Maintenance	General access
Cornwallis Academy	4	3	3	5	5
Lenham School	4	3	3	4	3
Maidstone Grammar School	4	4	4	5	4
Maidstone Leisure Centre	4	4	5	3	3
New Line Learning Academy	4	3	4	4	4
St Augustine Academy	4	2	2	3	4
Sydney Wooderson Sports Centre	5	4	3	5	2
The Maplesden Noakes School	3	3	2	4	3
YMCA	4	4	3	4	3

5.4 Accessibility

The map overleaf shows the location of all sports halls in Maidstone:

86

- Based on Sport England research, the 'effective catchment' for sports halls (defined as the time/distance travelled and the prevailing mode of transport used by up to 90% of facility users) is 15 minutes driving time.
- Sports halls with 'pay and play' access are marked in blue, with their 15-minute drive time catchments, which are denoted in green for facilities within the borough and in pale blue for those in neighbouring areas with catchments that overlap the borough boundary.
- Sports halls with only block-booked access are marked in green.



5.5 Availability

The table below identifies the opening hours, usage arrangements, pricing, booking arrangements and used capacity in the peak periods.

Facility	Opening hours and basis of use	Pricing and booking arrangements	Peak period usage levels
Cornwallis	Mon-Fri 6pm -10pm	Whole hall £30	75%
Academy	Block bookings only	Badminton court £7.50	
		Bookings by phone.	
Lenham School	Mon-Fri 5pm - 9pm	Whole hall £30	90% Mon - Thurs
	Sat 8am - 4pm	Badminton Court £7.50	50% other times
	Sun 10am - 4pm	Bookings in person, on-line or by phone.	
Maidstone	Mon-Fri 6pm - 10pm	Whole hall £35	80%
Grammar School	Weekends by arrangement	Badminton court £10	
	'Pay-and-play' and block	Bookings in person, or by phone after	
	bookings	enquires on-line.	
Maidstone Leisure	Mon-Fri 6.30am -10pm	Whole hall (peak) £105	85%
Centre	Sat-Sun 8am - 8pm	Badminton court £13.50	
	'Pay-and-play' and block	Bookings in person, on-line or by phone.	
	bookings		
New Line Learning	Mon-Fri 6pm - 10pm	Whole hall £40	80%
Academy	Block bookings only	Badminton court £7.50	
	· •	Bookings in person or by phone.	
St Augustine	Mon-Fri 6pm - 10pm	Whole Hall £30	100%
Academy	Block bookings only	Bookings in person or by phone.	
Sydney Wooderson	Mon-Fri 6pm - 8pm	Whole hall £40	100%
Sports Centre	Block bookings only	Bookings by phone.	
The Maplesden	Mon - Fri. 6pm - 9.30pm	Whole hall £30	90%
Noakes School	Sat 9am - 3.30pm	Badminton court £10	
	Block bookings only	Bookings in person, or by phone after	
	,	enquires on-line.	
YMCA	Mon - Fri 6.25am - 10pm	Membership £41 per annum	95%
	Sat - Sun 8am - 6pm	Whole hall £45	
	Membership required, then	, .	
	'pay-and-play' and block	Bookings in person, or by phone.	
	bookings available.		

5.6 Key findings on supply

The key findings are as follows:

- With seven of the nine sports halls in the borough on school sites, there is limited midweek daytime access to sports halls and only four halls offer regular weekend availability.
- Only two of the community-accessible sports halls comply with (or exceed) the dimensions of 34.5m x 20m recommended in Sport England's *'Sports Halls Design and Layouts'* (2012) for halls that can cater for a full range of multi-sports use.

- Halls on school sites are typically provided as 33m x 17m or 33m x 18m to meet education needs, but have some limitation scattering for sports such as netball, handball, hockey and korfball.
- All the main populated areas of the borough are within 15-minutes driving time of a community-accessible sports hall with 'pay-and-play' access.
- Five of the halls are only available for block bookings by clubs or individuals, which mitigates against casual participants who may wish to play on an irregular or intermittent basis.
- Pricing is generally fairly consistent, with a full hall rate of £30 to £40 per hour at most facilities. Whilst the charges at Maidstone Leisure Centre are higher, the hall is 50% larger than the 'standard' four badminton court dimensions and under the Trust's membership scheme, a single badminton court can be hired for £10.50 which is comparable to charges elsewhere.
- Peak time utilisation rates are universally high. Sport England recognises a measure of 'comfortable capacity', where a sports hall is regarded as effectively fully utilised when peak usage levels reach 80%. This reflects the fact that changeover periods between bookings, particularly those that involve removing and/or installing equipment, will reduce the usage time available. Seven of the nine sports halls in Maidstone are used to above 'comfortable capacity'.

5.7 The views of stakeholders

Badminton England commented as follows:

- We do not have our own Capital Investment funding but we are keen to work with providers and leisure operators to ensure affordable, accessible and appropriate facilities are available locally to play our sport. We have partnerships with five of the major national leisure operators (Places Leisure, Fusion, Parkwood, Freedom Leisure, Everyone Active) and continually exploring how we work with local operators to improve experience'.
- Within Kent Maidstone is a key area for us and the County Association (Kent Badminton Ltd) are particularly keen to see improved provision and opportunities available in the County Town'.
- Working together this development work will see increased participation, particularly at junior level and hence increased demand on facilities and court access. We are particularly focused in supporting and developing our Core Market which will see more clubs and players joining clubs'.
- To support this, we have funding available to support existing clubs grow which have proven very popular and successful - as well as supporting the setup of new clubs. Some of the demand for this is created by the continued expansion of our primary programme -Racket Pack - which is seeing an increased number of primary-aged pupils take up and play badminton'

In Maidstone there are currently four clubs that play at the Memorial Hall, St Augustine's Academy, Bower Grove School and slightly further afield at the RBLI (in Tonbridge). However, these are all senior clubs so we will be looking to increase the provision for junior clubs in the near future that will obviously increase demand on courts. Maidstone Leisure Centre offers pay and play and our recreational adult programme (No Strings Badminton) as does the Maidstone YMCA. The number of courts available in the area is good but as a number of these are in educational establishments, they are not always the easiest to access'.

5.8 Current demand for sports halls

5.8.1 Expressed demand

Expressed community use demand for sports halls in Maidstone is as follows:

Facility	Peak hours available	Peak hours utilised	% Peak utilisation
Cornwallis Academy	20	15	75%
Lenham School	32	22	69%
Maidstone Grammar School	20	16	80%
Maidstone Leisure Centre	32	27	85%
New Line Learning Academy	20	16	80%
St Augustine Academy	20	20	100%
Sydney Wooderson Sports Centre	10	10	100%
The Maplesden Noakes School	24	22	90%
YMCA	32	30	95%
TOTALS	210	178	85%

5.8.2 Displaced demand

Displaced demand relates to users of sports halls from within the study area which takes place outside of the area. The following sports halls with community 'pay-and-play' accessibility are located in adjacent local authority areas, close enough to the borough boundary to provide usage opportunities for Maidstone residents.

Facility	Address	Distance from
		Maidstone
		boundary
Angel Leisure Centre	Angel Lane, Tonbridge TN9 1SF	3 miles
Kings Rochester Sports Centre	Maidstone Road, Rochester ME1 3QJ	3 miles
Lordswood Leisure Centre	North Dane Way, Chatham ME5 8AY	1 mile
Putlands Sports Centre	Mascalls Court Rd., Paddock Wood TN126NZ	2 miles
Swallows Leisure Centre	Central Avenue, Sittingbourne ME10 4NT	4 miles
Tunbridge Wells Sports Centre	St. John's Road, Tunbridge Wells TN4 9TX	2 miles
Weald Sports Centre	Angley Road, Cranbrook TN17 2PN	3 miles

Sport England's Facilities Planning Model (FPM) 2017 run for sports halls in Maidstone, which is examined in greater detail below, estimates that 27.7% of all sports hall demand in the borough is exported to facilities in neighbouring areas.

5.8.3 Unmet demand

Sport England's Facilities Planning Model (FPM) also included an assessment of unmet demand for sports halls in the borough. This involves two components:

- Demand that cannot be met within a sports hall catchment due to excess demand for that facility.
- Demand that cannot be met because it is located outside the catchment of a sports hall.

The FPM estimates that 7.2% of all demand for sports halls in Maidstone is currently unmet, which is equivalent to demand for 3.4 badminton courts (equivalent to slightly less than one sports hall). 95.4% of the unmet demand is attributable to the population living beyond the catchment of a sports hall.

5.9 Local sports participation priorities

There are no specific local sports participation priorities in Maidstone, other than a general policy commitment to promote health and well-being through increased levels of physical activity. Sports halls have a role to play in this, given the breadth of appeal of the wide range of indoor sports and activities that they can accommodate.

5.10 Sport-specific priorities

Analysis of sport-specific strategies (summarised in section 4.9 above) and consultation with Kent Sport and the governing bodies of sport produced a limited range of priorities in relation to local sports hall provision:

- Basketball: Maidstone Warriors Basketball Club operates at the YMCA sports hall where it runs youth and disability sessions and Aylesford School which lies outside the borough.
- *Table Tennis:* Table Tennis England responded that Maidstone is not a priority area and that local clubs are primarily based in village and community halls rather than larger sports halls
- Volleyball: Maidstone Volleyball Club is based at Maidstone Leisure Centre and is working with the Maidstone Leisure Trust to attract young players.

5.11 Future demand for sports halls

5.10.1 Population growth

MBC's 'Strategic Housing Market Assessment' (2015) confirmed the objectively assessed housing need for the borough over the period 2011 to 2031 as 17,660 dwellings. Of these 8,335 have already been built or granted planning permission. This scale of development will increase the borough's population by 22,380 to 177,523 people by 2031. This will represent an increase of 14.4% over the 2011 census figure.

5.10.2

Participation rates

One factor in considering future sports participation rates is to track historical trends, as a guide to possible future developments.

• National trends: Sport England's 'Active People' survey has recorded adult (16+) weekly participation rates for each sport at national level on an annual basis since 2005. The results for those sports that use sports halls are tabulated below. Badminton, Basketball and Tennis have also experienced statistically significant decreases, whilst Netball and Table Tennis have both achieved statistically significant increases:

Sport	2005/06	2007/08	2008/09	2009/10	2010/11	2011/12	2012/13	2013/14	2014/15	2015/16	% Change
Badminton	1.29%	1.24%	1.20%	1.24%	1.20%	1.26%	1.16%	1.13%	1.04%	0.97%	-0.32%
Basketball	0.39%	0.45%	0.46%	0.36%	0.36%	0.35%	0.36%	0.31%	0.36%	0.35%	-0.04%
Gymnastics	0.14%	0.15%	0.12%	0.12%	0.11%	0.12%	0.11%	0.09%	0.10%	0.15%	+0.01%
Judo	0.04%	0.05%	0.04%	0.06%	0.03%	0.06%	0.04%	0.05%	0.04%	0.04%	No change
Netball	0.27%	0.29%	0.32%	0.34%	0.31%	0.37%	0.28%	0.35%	0.36%	0.42%	+0.15%
Table Tennis	0.17%	0.18%	0.20%	0.30%	0.32%	0.23%	0.25%	0.22%	0.23%	0.24%	+0.07%
Tennis	1.12%	1.18%	1.27%	1.04%	0.88%	1.03%	0.94%	0.97%	0.97%	0.90%	-0.22%
Volleyball	0.08%	0.12%	0.09%	0.09%	0.07%	0.06%	0.07%	0.06%	0.07%	0.08%	No change

• **Local trends:** Sport England's 'Active People' survey has recorded adult (16+) weekly participation rates for Maidstone an annual basis since 2005. The results are tabulated below and show that whilst rates have fluctuated over the survey periods, there is an overall increase between 2005 and 2016, although due to the small sample sizes at local authority level (550 people), this is not regarded as statistically significant:

2005/06	2007/08	2008/09	2009/10	2010/11	2011/12	2012/13	2013/14	2014/15	2015/16	% Change
34.9%	39.2%	34.5%	36.3%	35.0%	36.1%	32.1%	37.0%	35.6%	39.3%	+4.7%

5.10.3 Future projections

Sport England has developed the Sport Facility Calculator (SFC), to help to quantify how much additional demand for key community facilities like sports halls, will be generated by population increases. The SFC uses Sport England survey data on who uses facilities and applies this to the population profile of the local area. This builds up a profile of usage, which can be then applied to estimate how much demand any given population would generate.

This demand is then converted into the quantity of facilities needed and expressed as badminton courts to define sports hall needs. For the purposes of projecting future demand in Maidstone, population growth of 22,380 by 2031 was assumed, along with current participation rates, since there have been no statistically significant increases since 2005, either locally in Maidstone or collectively for the sports that use sports halls. Based upon this, the SFC calculates demand for an additional 6.2 badminton courts, which is equivalent to 1.6 four-badminton court sized sports halls with full community access.

5.12 Key findings on demand

The key findings are as follows:

- Expressed demand for sports halls in Maidstone is high. In the peak demand periods, seven of the nine sports halls in Maidstone are used to above Sport England's calculated 'comfortable capacity' figure of 80%.
- Sport England's Facilities Planning Model (FPM) 2017 run for sports halls in Maidstone, estimates that 27.7% of all sports hall demand in the borough is exported to facilities in neighbouring areas.
- The FPM estimates that 7.2% of all demand for sports halls in Maidstone is currently unmet, which is equivalent to demand for 3.4 badminton courts (equivalent to slightly less than one sports hall). 95.4% of the unmet demand is attributable to the population living beyond the catchment of a sports hall.
- Sport England's Sport Facility Calculator projects demand for an additional 6.2 badminton courts by 2031, which is equivalent to 1.6 four-badminton court sized sports halls with full community access.

5.13 The balance between sports hall supply and demand

Four criteria have been assessed to evaluate the balance between sports hall supply and demand in Maidstone:

- **Quantity:** Are there enough facilities with sufficient capacity to meet needs now and in the future?
- **Quality:** Are the facilities fit for purpose for the users now and in the future?
- **Accessibility:** Are the facilities in the right physical location for the users now and in the future?
- **Availability:** Are the facilities available for those who want to use them now and in the future?

5.14 Quantity

5.13.1 Current needs

Current sports halls in Maidstone are assessed to be at operating at over 'comfortable capacity', with a small shortfall in provision based upon the following evaluation:

- *Used peak capacity:* Average peak utilisation rates for sports halls in Maidstone are 85%, which is above Sport England's 'comfortable capacity' figure of 80%. This suggests that the current number of community-accessible sports halls is inadequate to meet current needs, with a small capacity shortfall.
- **Satisfied demand:** The FPM supports this conclusion, calculating that 92.8% of demand for sports halls in Maidstone is met by current provision. The unmet demand is assessed to be equivalent to 3.4 badminton courts (0.85 of a sports hall).

- **Exported demand:** The FPM calculates that 27.7% of all sports hall demand in the borough is exported to facilities in neighbouring areas. This reflects both the lack of capacity in sports halls in Maidstone and the availability of some accessible spare capacity in adjacent local authorities.
- **Sports hall dimensions:** Only two of the sports halls comply with (or exceed) the dimensions of 34.5m x 20m recommended in Sport England's 'Sports Halls Design and Layouts' (2012) for halls that can cater for a full range of multi-sports use. This does not cause immediate problems at present, because the smaller halls can cater adequately for recreational style play, but the needs of netball, handball, hockey and korfball, which rely on the larger halls should be kept under review and all new facilities should comply with the larger dimensions.
- *Unavailable facilities:* A sports hall at St. Simon Stock School in Maidstone is currently unavailable for community use and the school has indicated that this position is unlikely to change. It does, however, represent one option for addressing the current deficit.
- Changes in supply: There are no known proposals to provide additional sports halls in the borough at present. However, seven of the nine existing sports halls are on school sites with no formal community use agreements, so access could in theory be withdrawn at any time.

5.13.2 Future needs

The quantity of sports halls required to meet future needs has been assessed as equivalent to 1.6 four-badminton court sized sports halls with full community access, based upon the following evaluation:

- **Demand increases:** The borough's population is projected to increase by 22,380 to 177,523 people by 2031. This will represent an increase of 14.4% over the 2011 census figure.
- **Participation trends:** Based on national and local sports participation trends, for the purposes of forecasting future demand the likeliest scenario is for participation rates to remain at their current levels.
- **Additional needs:** Based upon a population increase of 22,380 people in the borough by 2031 and sports participation rates remaining at current levels, Sport England's Sport Facility Calculator projects demand for an additional 6.2 badminton courts, which is equivalent to 1.6 four-badminton court sized sports halls with full community access.

5.15 Quality

5.14.1 Current quality

There are no critical quality issues relating to sports halls in Maidstone, although the position should be kept under review based upon the following evaluation:

- Existing quality issues: Most sports halls rate from 'average' to 'good' across all quality categories, with the exception of 'poor' ratings for changing and disabled access at St. Augustine Academy, general access to the Sydney Wooderson Sports Centre and disability access at the Maplesden Noakes School. None of these quality issues has a significant impact upon either capacity or usage levels at present.
- **Ageing facilities:** The Maidstone Grammar School and Lenham School sports halls were built in 1965 and 1972 respectively and have not been extensively refurbished since. Both facilities are likely to be reaching the end of their planned life expectancy, which will reduce the available supply unless they are replaced.

5.14.2 Future quality

By the end of the plan period in 2031, the Maidstone Leisure Centre sports hall will be at the end of its design life. The current management contract with Maidstone Leisure Trust expires in 2024, which may provide an opportunity to assess the options.

5.16 Accessibility

5.15.1 Current accessibility

Some parts of the borough lie beyond the catchment of the nearest sports hall based upon the following evaluation:

- **Geographical spread:** All the main populated areas of the borough are within 15-minutes driving time of a community-accessible sports hall with 'pay-and-play' access. There is one small area in the south-east of the borough near Ulcombe that is more than 15-minutes' drive from a community-accessible sports hall, although Sydney Wooderson Sports Centre is within 15-minutes for use involving block bookings by clubs.
- *Unmet demand:* The FPM estimates that 7.2% of all demand for sports halls in Maidstone is currently unmet, which is equivalent 728 visits per week in the peak period. This equates to demand for 3.4 badminton courts (equivalent to 0.85 of a sports hall). 95.4% of the unmet demand is attributable to the population living beyond the catchment of a sports hall.
- **Location of unmet demand:** The FPM calculates that the unmet demand is spread thinly across the district, rather than being focussed in a particular area.

5.15.2 Future accessibility

To ensure that there is adequate accessibility to sports halls in the future, an appropriate level of developer contributions will be required to upgrade existing facilities and/or to provide new ones, appropriately located in relation to the new population.

5.17 Availability

5.16.1 Current availability

There are a number of current impediments to sports hall availability in Maidstone:

- **Pay and play' availability:** Because of the management arrangements at many of the sports halls on school sites in Maidstone, five of the halls are only available for block bookings by clubs or individuals, which mitigates against casual participants who may wish to play on an irregular or intermittent basis.
- Off-peak availability: With seven of the nine sports halls in the borough on school sites, there is limited midweek daytime access to sports halls and only four halls offer regular weekend availability.

5.16.2 Future availability

Addressing the current availability issues in the future will either involve providing sports halls on non-education sites, with appropriate management arrangements, or looking at innovative solutions to facilitate daytime community access to school sports halls.

5.18 The options for securing additional sports hall capacity

The options for securing existing and additional sports hall capacity to meet current and future needs are as follows:

5.17.1 Protect

Protecting existing sports halls through the Local Plan will be key both to securing local provision by ensuring that planning policy supports the retention of existing sports halls, including any without current community access, unless the loss of a facility would involve its replacement with a facility of at least the equivalent size, quality and accessibility.

5.17.2 Provide

Ensuring that extra sports hall capacity is achieved by:

- Providing new facilities in conjunction with new housing developments, either on-site or through developer contributions that reflect the additional sports hall demand arising from the additional population. To facilitate this, sports halls should be listed as 'relevant infrastructure' under CIL regulation 123.
- Encouraging the provision of sports halls that meet Sport England's recommended dimensions (34.5m x 20m), to offer maximum flexibility of use.

5.17.3 Enhance

Enhancing existing sports hall capacity by:

- Securing formal Community Use Agreements at existing and proposed future facilities on school sites, to enhance community accessibility.
- Encouraging schools with existing community use to extend opening hours, particularly those with limited or no weekend use at present.

- Negotiating community access to the existing sports hall at St. Simon Stock School.
- Supporting schools to improve their management of community use arrangements, to improve 'pay-and-play' access to sports halls.

5.19 Action Plan

5.19.1 Introduction

The tables below set out the action plan for sports halls to guide the implementation of the strategy. The capital cost estimates are based upon Sport England's Facility Costs - Second Quarter of 2018' (2018).

5.19.2 Key strategic actions

Issues	Action	Lead	Partners	Estimated costs	Priority
Protection of	Include a policy in the Local Plan	MBC	-	-	High
existing sports halls	to protect all existing sports halls.				
Community access to sports halls	Pursue formal Community Use agreements at all existing and any future proposed sports halls on education sites.	MBC	Academies and schools	Possible funding for improvements to physical accessibility (e.g. dedicated entrance, site security etc.)	High
Funding for future sports hall needs	Include sports halls as 'relevant infrastructure' under CIL regulation 123.	MBC	-	-	High

5.19.3 Site-specific actions

Site	Issues	Action	Lead	Partners	Estimated costs	Priority
Cornwallis Academy	 No weekend community access. No 'pay-and-play' use. No formal Community Use Agreement. 	 Encourage Academy to provide weekend access and 'pay-and-play' use. Pursue a formal Community Use Agreement. 	MBC	Cornwallis Academy	-	High
Lenham School	No formal Community Use Agreement.	Pursue a formal Community Use Agreement.	MBC	Lenham School	-	Low
Maidstone Grammar School	 Limited weekend access. No formal Community Use Agreement. 	 Encourage School to extend weekend access. Pursue a formal Community Use Agreement. 	MBC	Maidstone Grammar School	-	Medium
Maidstone Leisure Centre	 An ageing facility. Current management agreement expires in 2024. 	Feasibility study to establish the case for replacement or refurbishment of all on-site facilities.	MBC	Maidstone Leisure Trust	£20,000	Medium

Site	Issues	Action	Lead	Partners	Estimated costs	Priority
New Line Learning Academy	 No weekend community access. No 'pay-and-play' use. No formal Community Use Agreement. 	 Encourage Academy to provide weekend access and 'pay-and-play' use. Pursue a formal Community Use Agreement. 	MBC	New Line Learning Academy	-	High
St Augustine Academy	 'Poor quality' changing and disabled access. No weekend community access. No 'pay-and-play' use. No formal Community Use Agreement. 	 Support the Academy in seeking external funding to improve facilities. Encourage Academy to provide weekend access and 'pay-and-play' use. Pursue a formal Community Use Agreement. 	MBC	St Augustine Academy	£100,000	High
St. Simon Stock School	No community access.	 Encourage School to allow community access. Pursue a formal Community Use Agreement. 	MBC	St. Simon Stock School	-	High
Sydney Wooderson Sports Centre	 'Poor' quality general access. No weekend community access. No 'pay-and-play' use. No formal Community Use Agreement. 	 Support the School in seeking external funding to improve general access. Encourage School to provide weekend access and 'pay-and-play' use. Pursue a formal Community Use Agreement. 	MBC	Sutton Valance School		High
The Maplesden Noakes School	access. No formal Community Use Agreement.	 Support the School in seeking external funding to improve facilities. Encourage the school to provide Sunday access. Pursue a formal Community Use Agreement. 	MBC	The Maplesden Noakes School	£50,000	Medium
YMCA	No current issues	No action required	-	-	-	-

6 SWIMMING POOLS

Key findings:

- **Quantity:** There are nine swimming pools at five sites with community use in Maidstone which comply with the minimum dimensions, plus four smaller pools. Four of the five swimming pool sites in Maidstone are used to above 'comfortable capacity' at peak times. Additional demand by 2031 will amount to the equivalent of one 25m x 4-lane pool with full community access.
- Quality: The quality of most aspects of most pools is 'very good' or 'good'.
- Accessibility: Some areas on the edge of the borough are more than 20-minutes' drive
 from the Maidstone Leisure Centre pools, although there is some access in these areas to
 pools with unrestricted access in neighbouring local authorities and to membership-only
 pools.
- **Availability:** Only the Maidstone Leisure Centre pools offer 'pay-and-play' public access in the borough, with the remaining facilities accessible on a membership only basis.

6.1 Introduction

This section examines the provision of swimming pools in Maidstone. Swimming pools are defined as indoor facilities with minimum pool length of 20 metres, although smaller teaching and diving pools are included in the assessment where they are integral to a facility with a main pool.

6.2 Quantity

6.2.1 Swimming pools with community use

The location and dimensions of swimming pools with community use in Maidstone is as follows:

Facility	Address	Dimensions	Year built
David Lloyd Club (Maidstone)	Barker Road, Maidstone ME16 8LW	25m x 10m	2007
Freedom Leisure Maidstone	St. Peter's Street, Maidstone ME16 0SX	20m x 10m	2004
Maidstone Leisure Centre	Mote Park, Maidstone ME15 8NQ	25m x 15m	1991
		25m x 10m	
		15m x 15m	
		9m x 9m	
		9m x 9m	
Sydney Wooderson Sports Centre	North St., Sutton Valence ME17 3HN	25m x 12m	2008
Velocity Health and Fitness (Maidstone)	Forstal Road, Maidstone ME14 3AQ	25m x 10m	2016

6.2.2 Additional smaller pools

The location and dimensions of the smaller swimming pools that serve some supplementary needs in Maidstone is as follows:

Facility	Address	Dimensions	Year built
Feel Good Health Club	Ashford Road, Maidstone ME17 1RE	16m x 8m	2005
LivingWell Health Club	Bearsted Road, Maidstone ME14 5AA	19m x 9m	1998
Marriott Leisure Club	Ashford Road, Maidstone ME17 4NQ	16m x 12m	2008
Topnotch Health Club	London Road, Maidstone ME16 0DT	18m x 5m	2009

6.3 Quality

6.3.1 The criteria assessed

The quality of swimming pools was assessed by a non-technical visual inspection during a site visit to all facilities. The criteria that were evaluated were as follows:

- **Pool area(s):** The overall condition, lighting, aquatic activities provided for, temperature, spectator provision and fitness for purpose.
- *Changing facilities:* Capacity, condition and fitness for purpose.
- **Disability access:** Provision for disabled access throughout the facility.
- *Maintenance and cleanliness:* The quality of maintenance and cleanliness standards.
- General access: Car parking, lighting, signposting and proximity to public transport.

6.3.2 The basis of the ratings

The facilities were rated on a five-point scale, where 5 equates to 'very good' (highlighted in green below), 4 to 'good' (also highlighted in green below), 3 to 'average' (highlighted in yellow below), 2 to 'poor' and 1 to 'very poor'. The ratings for the swimming pools in Maidstone are shown in the table below.

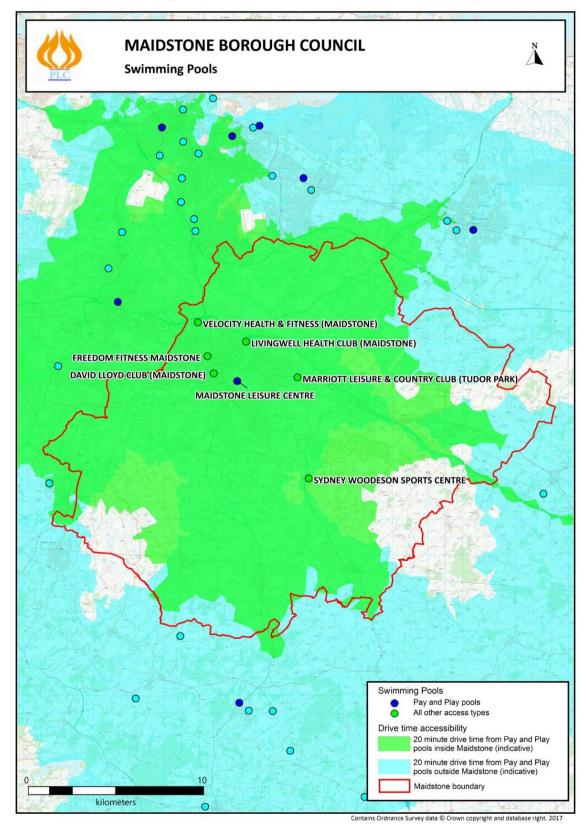
Facility	Pool area	Changing	Disability	Maintenance	General
			Access		access
David Lloyd Club (Maidstone)	5	5	5	5	3
Freedom Leisure Maidstone	5	5	5	5	4
Maidstone Leisure Centre	5	4	5	5	4
Sydney Wooderson Sports Centre	5	4	4	5	3
Velocity Health and Fitness (Maidstone)	5	4	4	5	4

6.4 Accessibility

The map below shows the location of all swimming pools in Maidstone:

• Based on Sport England research, the 'effective catchment' for indoor swimming pools (defined as the time/distance travelled and the prevailing mode of transport used by up to 90% of facility users) is 20 minutes driving time.

- Pools with open access are marked in blue, with their 20-minute drive time catchments, which are denoted in green for facilities within the borough and in pale blue for those in neighbouring areas with catchments that overlap the borough boundary.
- Pools with membership-only and other restrictive access are marked in green.



6.5 Availability

The table below identifies the opening hours, usage arrangements, pricing and used capacity in the peak periods.

Facility	Opening hours and basis of use	Pricing	Peak usage
David Lloyd	Mon - Fri 6am - 10pm	£60 per month for adults	70%
Club (Maidstone)	Sat - Sun 8am - 6pm		
	Membership only		
Freedom Leisure	Mon - Fri 6.30am - 10.30pm	£47 per month for adults	70%
Maidstone	Sat - Sun 8am - 6pm		
	Membership only		
Maidstone Leisure	Mon-Fri 6.30am -10pm	Adult casual swim peak £6.65	75%
Centre	Sat-Sun 8am - 8pm	Adult casual swim off-peak £5.65	
	'Pay-and-play' with membership	Junior casual swim peak £4.60	
	arrangement offering discounts	Junior casual swim off-peak £3.60	
		Family swim £19.75	
		Monthly Swim direct debit £25.95	
Sydney	Mon 6.30pm - 8.30pm	Price be negotiation with club and	100%
Wooderson	Sat - Sun 1.00pm - 6.00pm	swim school users.	
Sports Centre	Block bookings only		
Velocity Health	Mon - Fri 6am - 10pm	£58 per month for adults	65%
and Fitness	Sat - Sun 8am - 8pm		
(Maidstone)	Membership only		

6.6 Key findings on supply

The key findings are as follows:

- There are nine swimming pools at five sites with community use in Maidstone which comply with the minimum dimensions, plus four smaller pools.
- Only the Maidstone Leisure Centre pools offer 'pay-and-play' public access in the borough, with the remaining facilities accessible on a membership only basis.
- Membership charges conform with market norms and include some discounts for junior membership, but might still be regarded as prohibitive to lower income groups.
- The quality of most features of most pools is 'very good' or 'good'.
- Some areas on the periphery of the borough are more than 20-minutes' drive from the Maidstone Leisure Centre pools, although there is some access in these areas to pools with unrestricted access in neighbouring local authorities and to membership-only pools.
- Peak time utilisation rates are universally high. Sport England recognises a measure of 'comfortable capacity', where a swimming pool is regarded as effectively fully utilised when peak usage levels reach 70%. Four of the five swimming pool sites in Maidstone are used to above 'comfortable capacity'.

6.7 The views of stakeholders

British Triathlon commented that 'Maidstone Harriers train at David Lloyd in Maidstone. Triathlon clubs struggle for pool time, it is the same across the region'.

6.8 Current demand for swimming pools

6.7.1 Expressed demand

Expressed community use demand for swimming pools in Maidstone is as follows:

Facility	% Peak utilisation
David Lloyd Club (Maidstone)	70%
Freedom Leisure Maidstone	70%
Maidstone Leisure Centre	75%
Sydney Wooderson Sports Centre	100%
Velocity Health and Fitness (Maidstone)	65%
TOTALS	76%

Sport England's Facilities Planning Model (FPM) 2017 run for swimming pools in Maidstone, estimates that expressed demand in the borough is equivalent to 10,707 visits per week in the peak period.

6.7.2 Displaced demand

Displaced demand relates to users of swimming pools from within the study area which takes place outside of the area. The following pools with community 'pay-and-play' accessibility are located in adjacent local authority areas, close enough to the borough boundary to provide usage opportunities for Maidstone residents.

Facility	Address	Distance from	
		Maidstone	
		boundary	
Angel Leisure Centre	Angel Lane, Tonbridge TN9 1SF	3 miles	
Kings Rochester Sports Centre	Maidstone Road, Rochester ME1 3QJ	3 miles	
Swallows Leisure Centre	Central Avenue, Sittingbourne ME10 4NT	4 miles	
Tunbridge Wells Sports Centre	St. John's Road, Tunbridge Wells TN4 9TX	2 miles	
Weald Sports Centre	Angley Road, Cranbrook TN17 2PN	3 miles	

The FPM run for swimming pools in Maidstone calculates that the borough is a net importer of swimming demand. It estimates that 14.7% of all swimming demand (1,434 visits per week in the peak period) is exported to facilities in neighbouring areas, whilst 2,215 visits per week in the peak period are imported. This indicates that most local demand can be accommodated within the borough, with some external demand also included.

6.7.3 Unmet demand

Sport England's Facilities Planning Model (FPM) also included an assessment of unmet demand for swimming pools in the borough. This involves two components:

- Demand that cannot be met within a pool catchment due to excess demand for that facility.
- Demand that cannot be met because it is located outside the catchment of a pool.

The FPM estimates that 8.6% of all demand for swimming pools in Maidstone is currently unmet, which is equivalent to demand for 153sq.m of pool space (equivalent to 0.47 of a 25m x 6-lane pool). 99.6% of the unmet demand is attributable to the population living beyond the catchment of a swimming pool.

6.9 Local sports participation priorities

There are no specific local sports participation priorities in Maidstone, other than a general policy commitment to promote health and well-being through increased levels of physical activity. Swimming pools have a role to play in this, given the breadth of appeal to all age groups.

6.10 Sport-specific priorities

Consultation with Swim England and Kent Sport identified the following:

- Swim England: The governing body of swimming assesses pool supply against a standard of 11sq.m of pool space per 1,000 population. This calculation assesses current supply at the peak time in Maidstone to be the equivalent of 1,462sq.m. The standard indicates a demand for 1,809sq.m of water space, suggesting a shortfall of 347sq.m (equivalent to 1.07 25m x 6-lane pools). Swim England is also concerned that there is only a single 'pay-and-play' pool in the borough. Maidstone Leisure Centre is a strategically important but ageing swimming facility. Any loss or closure of this building would have serious consequences for the future of the sport in the borough.
- *Kent Sport:* The County Sports Partnership also commented on the importance of the Maidstone Leisure Centre to swimming in the borough, particularly for 'pay-and-play'.

6.11 Future demand for swimming pools

6.10.1 Population growth

MBC's 'Strategic Housing Market Assessment' (2015) confirmed the objectively assessed housing need for the borough over the period 2011 to 2031 as 17,660 dwellings. Of these 8,335 have already been built or granted planning permission. This scale of development will increase the borough's population by 22,380 to 177,523 people by 2031. This will represent an increase of 14.4% over the 2011 census figure.

6.10.2 Participation rates

One factor in considering future sports participation rates is to track historical trends, as a guide to possible future developments. Sport England's 'Active People' survey has recorded adult (16+) weekly participation rates for swimming at national and local level on an annual basis since 2005. The results are tabulated below and show that participation rates have fallen over the past decade, both in England and Maidstone:

Sport	2005/06	2007/08	2008/09	2009/10	2010/11	2011/12	2012/13	2013/14	2014/15	2015/16	% Change
England	8.04%	7.83%	7.57%	7.50%	6.62%	6.81%	6.77%	6.16%	5.70%	5.67%	-2.37%
Maidstone	8.05%	8.52%	6.38%	7.63%	-	-	8.57%	5.61%	-	-	-2.44%

6.10.3 Future projections

Sport England has developed the Sport Facility Calculator (SFC), to help to quantify how much additional demand for key community facilities like swimming pools, will be generated by population increases. The SFC uses Sport England survey data on who uses facilities and applies this to the population profile of the local area. This builds up a profile of usage, which can be then applied to estimate how much demand any given population would generate.

This demand is then converted into the quantity of facilities needed and expressed as pool water space to define swimming pool needs. For the purposes of projecting future demand in Maidstone, population growth of 22,380 by 2031 was assumed. Whilst swimming participation rates have fallen over the past decade, given the appeal of the sport to a broad cross-section of the community, it has been assumed that participation rates will remain static for the period until 2031. Based upon this, the SFC calculates demand for an additional 238sq.m of pool space by 2031, which is equivalent to one 25m x 4-lane pool with full community access.

6.12 Key findings on demand

The key findings are as follows:

- Expressed demand for swimming pools in Maidstone is high. In the peak demand periods, four of the five pool sites in Maidstone are used to above Sport England's calculated 'comfortable capacity' figure of 70%.
- Sport England's FPM estimates that only 14.7% of all swimming pool demand in the borough is exported to facilities in neighbouring areas.
- The FPM estimates that 8.6% of all demand for pools in Maidstone is currently unmet, which is equivalent to demand for just under half of a standard sized pool. 99.6% of the unmet demand is attributable to the population living beyond the catchment of a sports hall, rather than a lack of capacity in local facilities.
- Sport England's Sport Facility Calculator projects demand for an additional 238sq.m of pool space by 2031, which is equivalent to one 25m x 4-lane pool with full community access.

6.13 The balance between swimming pool supply and demand

Four criteria have been assessed to evaluate the balance between swimming pool supply and demand in Maidstone:

- **Quantity:** Are there enough facilities with sufficient capacity to meet needs now and in the future?
- Quality: Are the facilities fit for purpose for the users now and in the future?
- **Accessibility:** Are the facilities in the right physical location for the users now and in the future?
- **Availability:** Are the facilities available for those who want to use them now and in the future?

6.14 Quantity

6.13.1 Current needs

Current swimming pools in Maidstone are assessed to be at operating at over 'comfortable capacity', with a small shortfall in provision based upon the following evaluation:

- *Used peak capacity:* Average peak utilisation rates for pools in Maidstone are 76%, which is above Sport England's 'comfortable capacity' figure of 70%. This suggests that there is a small capacity shortfall at present.
- **Satisfied demand:** The FPM supports this conclusion, calculating that 91.4% of demand for pools in Maidstone is met by current provision. The unmet demand is assessed to be equivalent to 0.47 of a swimming pool.
- **Exported demand:** The FPM calculates that the borough is a net importer of swimming demand. It estimates that 1,434 visits per week in the peak period is exported to facilities in neighbouring areas, whilst 2,215 visits per week in the peak period are imported. This indicates that most local demand can be accommodated within the borough, with some external demand also included.
- *Unmet demand:* The FPM estimates that 8.6% of all demand for swimming pools in Maidstone is currently unmet, which is equivalent to demand for 153sq.m of pool space (equivalent to 0.47 of a 25m x 6-lane pool). 99.6% of the unmet demand is attributable to the population living beyond the catchment of a swimming pool.
- **Changes in supply:** By the end of the plan period in 2031, Maidstone Leisure Centre will be at the end of its design life. Whilst the leisure pool was refurbished in 2010 and one of the learner pools in 2013, the current management contract with Maidstone Leisure Trust expires in 2024, which may provide an opportunity to assess the options

6.13.2 Future needs

The quantity of swimming pools required to meet future needs has been assessed as an additional 238sq.m of pool space by 2031, which is equivalent to one 25m x 4-lane pool with full community access, based upon the following evaluation:

- **Demand increases:** The borough's population is projected to increase by 22,380 to 177,523 people by 2031. This will represent an increase of 14.4% over the 2011 census figure.
- **Participation trends:** Based on national and local sports participation trends, for the purposes of forecasting future demand the likeliest scenario is for participation rates to remain at their current levels.
- Additional needs: Sport England's Sport Facility Calculator projects demand for 238sq.m of additional pool space by 2031, which is equivalent to one 25m x 4-lane pool with full community access

6.15 Quality

6.14.1 Current quality

There are no critical quality issues relating to swimming pools in Maidstone, although the position should be kept under review.

6.14.2 Future quality

Maidstone Leisure Centre was built in 1991, so will be 50 years old by the end of the plan period in 2031 and in need of refurbishment. Whilst the leisure pool was refurbished in 2010 and one of the learner pools in 2013, The current management contract with Maidstone Leisure Trust expires in 2024, which may provide an opportunity to assess the options.

6.16 Accessibility

6.15.1 Current accessibility

Some parts of the borough lie beyond the catchment of the nearest swimming pool based upon the following evaluation:

- **Geographical spread:** Some areas in the south-west, south-east and east of the borough are beyond the catchment of the Maidstone Leisure Centre pools, although there is some access in these areas to pools with unrestricted access in neighbouring local authorities and to membership-only pools.
- *Unmet demand:* The FPM estimates that 8.6% of all demand for swimming pools in Maidstone is currently unmet, which is equivalent to demand for 153sq.m of pool space (equivalent to 0.47 of a 25m x 6-lane pool). 99.6% of the unmet demand is attributable to the population living beyond the catchment of a swimming pool.

• **Location of unmet demand:** The FPM calculates that the unmet demand is spread thinly across the district, rather than being focussed in a particular area.

6.15.2 Future accessibility

To ensure that there is adequate accessibility to swimming pools in the future, an appropriate level of developer contributions will be required to upgrade existing facilities and/or to provide new ones, appropriately located in relation to the new population.

6.17 Availability

6.16.1 Current availability

Only Maidstone Leisure Centre offers 'pay-and-play' swimming on a non-membership basis, which mitigates against casual participants who may wish to swim on an irregular or intermittent basis.

6.16.2 Future availability

Ensuring that there are sufficient 'pay-and-play' swimming opportunities to meet future demand will entail the development of additional pool capacity. This may involve the redevelopment/expansion of Maidstone Leisure Centre or the development of a more geographically dispersed new network of provision. As at present, some additional capacity is likely to be provided by the commercial leisure sector.

6.18 The options for securing additional swimming pool capacity

The options for securing existing and additional swimming pool capacity to meet current and future needs are as follows:

6.17.1 Protect

Protecting existing pools through the Local Plan will be key both to securing local provision by ensuring that planning policy supports the retention of existing swimming pools, including those with membership-only access, unless the loss of a facility would involve its replacement with a facility of at least the equivalent size, quality and accessibility.

6.17.2 Provide

Ensuring that extra swimming pool capacity is achieved by:

- Providing new facilities in conjunction with new housing developments, either on-site or through developer contributions that reflect the additional swimming demand arising from the additional population. To facilitate this, swimming pools should be listed as 'relevant infrastructure' under CIL regulation 123.
- Encouraging the provision of swimming pools with a minimum length of 20m by commercial leisure providers to offer maximum flexibility of use.

6.17.3 Enhance

Enhancing existing swimming pool capacity by negotiating with:

- Commercial operators to provide casual swimming for non-members in off-peak periods.
- Negotiating additional community access, including casual swimming to the existing pool at the Sydney Wooderson Sports Centre.

6.19 Action Plan

6.19.1 Introduction

The tables below set out the action plan for swimming pools to guide the implementation of the strategy. The capital cost estimates are based upon Sport England's Facility Costs - Second Quarter of 2018' (2018).

6.19.2 Key strategic actions

Issues	Action	Lead	Partners	Estimated costs	Priority
Protection of	Include a policy in the Local Plan	MBC	-	-	High
existing swimming	to protect all existing swimming				
pools	pools.				
'Pay-and-play'	Encourage the operators of	MBC	Private health	-	Medium
access to	commercial pools to provide off-		clubs		
commercial pools	peak 'pay-and-play' access.				
Funding for future	Include swimming pools as	MBC	-	-	High
swimming pool	'relevant infrastructure' under CIL				
needs	regulation 123.				

6.19.3 Site-specific actions

Site	Issues	Action	Lead	Partners	Estimated	Priority
					costs	
David Lloyd	No 'pay-and-play' use.	Encourage the operator to	MBC	David Lloyd	-	Medium
Club		provide off-peak 'pay-and-		Club		
(Maidstone)		play' access.		(Maidstone)		
Freedom	No 'pay-and-play' use.	Encourage the operator to	MBC	Freedom	-	Medium
Leisure		provide off-peak 'pay-and-		Leisure		
Maidstone		play' access.		Maidstone		
Maidstone	 An ageing facility. 	Feasibility study to establish	MBC	Maidstone	£20,000	Medium
Leisure Centre	Current management	the case for replacement or		Leisure Trust		
	agreement expires in	refurbishment of all on-site				
	2024.	facilities.				
Sydney	Limited community	Encourage Academy to	MBC	Sutton Valance	-	High
Wooderson	access.	provide more access and		School		
Sports Centre	 No 'pay-and-play' use. 	ʻpay-and-play' use.				
	No formal Community	• Pursue a formal				
	Use Agreement.	Community Use				
	0	Agreement.				
Velocity	No 'pay-and-play' use.	Encourage the operator to	MBC	Velocity	-	Medium
Health and		provide off-peak 'pay-and-		Health and		
Fitness		play' access.		Fitness		

7 HEALTH AND FITNESS

Key findings:

- **Quantity:** There are 15 publicly accessible health and fitness facilities in Maidstone, collectively comprising 1,047 equipment stations. In addition, there are three school facilities with no public access. Additional demand by 2031 will amount to the equivalent of an extra 187 equipment stations.
- Quality: The quality of most aspects of most facilities is 'very good' or 'good'.
- Accessibility: Some areas in the south-east and east of the borough are beyond the
 catchment of a 'pay-and-play' facility within Maidstone, although most in these areas have
 access to facilities with unrestricted access in neighbouring local authorities and/or to
 membership-only sites.
- **Availability:** Only two sites (comprising 15% of facility capacity) offer 'pay-and-play' public access in the borough, with the remaining facilities accessible on a membership only basis.

7.1 Introduction

This section examines the provision of health and fitness facilities in Maidstone. Health and fitness facilities are defined as dedicated community accessible facilities with a range of exercise equipment.

7.2 Quantity

7.2.1 Health and fitness facilities with community use

The location and number of stations at health and fitness facilities with community use in Maidstone is as follows:

Facility	Address	Stations	Year built
Bob Prowse Health Club	Armstrong Road, Maidstone ME15 6AZ	65	2006
David Lloyd Club (Maidstone)	Barker Road, Maidstone ME16 8LW	200	2007
Feel Good Health Club	Ashford Road, Maidstone ME17 1RE	33	2005
Fit4less (Maidstone)	Week Street, Maidstone ME14 1RF	40	2015
Freedom Leisure Maidstone	St. Peter's Street, Maidstone ME16 0SX	81	2004
Lenham Activate	Ham Lane, Lenham ME17 2LL	26	2007
LivingWell Health Club	Bearsted Road, Maidstone ME14 5AA	28	1998
Maidstone Leisure Centre	Mote Park, Maidstone ME15 8NQ	120	1991
Marriott Leisure Club	Ashford Road, Maidstone ME17 4NQ	72	2008
Snap Fitness	High Street, Maidstone ME14 1JH	60	2017
Topnotch Health Club	London Road, Maidstone ME16 0DT	70	2009
truGym Maidstone	The Broadway, Maidstone ME16 8PS	110	2013
Velocity Health and Fitness	Forstal Road, Maidstone ME14 3AQ	90	2016
Weald of Kent Golf Club	Maidstone Road, TN27 9PT	12	2016
YMCA	Melrose Close, Maidstone ME15 6BD	40	2011

7.2.2 Health and fitness facilities without community use

The location of health and fitness facilities with no community use in Maidstone is as follows:

Facility	Address	Stations	Year built
Bower Grove School	Fant Lane, Maidstone ME16 8NL	10	2011
St Augustine Academy	Boughton Lane, Maidstone ME15 9QL	17	2007
Sydney Wooderson Sports Centre	North Street, Sutton Valence ME17 3HN	24	2015

7.3 Quality

7.3.1 The criteria assessed

The quality of health and fitness facilities was assessed by a non-technical visual inspection during a site visit to all facilities. The criteria that were evaluated were as follows:

- *Fitness facilities:* The overall condition, mix of cardio-vascular and resistance equipment, lighting and ambience.
- *Changing facilities:* Capacity, condition and fitness for purpose.
- **Disability access:** Provision of disability-specific equipment and disabled access throughout the facility.
- *Maintenance and cleanliness:* The quality of maintenance and cleanliness standards.
- General access: Car parking, lighting, signposting and proximity to public transport.

7.3.2 The basis of the ratings

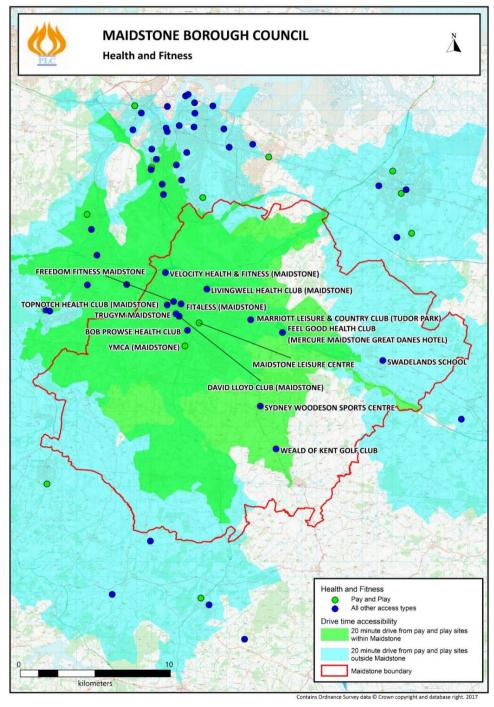
The facilities were rated on a five-point scale, where 5 equates to 'very good' (highlighted in green below), 4 to 'good' (also highlighted in green below), 3 to 'average' (highlighted in yellow below), 2 to 'poor' (highlighted in red below) and 1 to 'very poor'.

Facility	Fitness facilities	Changing	Disability Access	Maintenance	General access
Bob Prowse Health Club	4	4	3	3	2.
David Lloyd Club (Maidstone)	5	5	4	5	4
Feel Good Health Club	5	5	4	5	5
Fit4less (Maidstone)	5	5	4	5	4
Freedom Leisure Maidstone	5	5	4	5	4
Lenham Activate	4	4	4	4	4
LivingWell Health Club	5	5	4	5	5
Maidstone Leisure Centre	5	5	3	5	5
Marriott Leisure Club	5	5	4	5	5
Snap Fitness	5	5	4	5	4
Topnotch Health Club	5	5	4	5	4
truGym Maidstone	5	5	4	5	3
Velocity Health and Fitness	5	5	4	5	5
Weald of Kent Golf Club	5	5	4	5	4
YMCA	5	5	5	5	5

7.4 Accessibility

The map below shows the location of all health and fitness facilities in Maidstone:

- Based on Sport England research, the 'effective catchment' for health and fitness facilities is 20 minutes driving time.
- Facilities with 'pay-and-play' access are marked in green, with their 20-minute drive time catchments, which are denoted in green for facilities within the borough and in pale blue for those in neighbouring areas with catchments that overlap the borough boundary.
- Facilities with membership-only and other restrictive access are marked in blue.



Ploszajski Lynch Consulting Ltd.

7.5 Availability

The table below identifies the opening hours, usage arrangements and pricing (shown as monthly direct debit costs to facilitate comparison).

Facility	Opening hours and basis of use	Pricing
Bob Prowse Health	Mon - Fri 6.30am - 10pm Sat - Sun 9am - 5pm	£35
Club	Membership only	
David Lloyd Club	Mon - Fri 6am - 10pm Sat - Sun 8am - 6pm	£60
(Maidstone)	Membership only	
Feel Good Health	Mon - Fri 6.45am - 10pm Sat - Sun 7am - 9pm	£40.99
Club	Membership only	
Fit4less (Maidstone)	Mon - Fri 6.30am - 10pm Sat - Sun 8am - 6pm	£19.99
	Membership only	_
Freedom Leisure	Mon - Fri 6.30am - 10.30pm Sat - Sun 8am - 6pm	£47
Maidstone	Membership only	_
Lenham Activate	Mon - Fri 7am - 9am and 5pm - 10pm Sat 8am - 3pm	£28
	Membership only	
LivingWell Health	Mon - Fri 6am - 10pm Sat 7am - 9pm Sun 8am - 10pm	£46
Club	Membership only	
Maidstone Leisure	Mon-Fri 6.30am -10pm Sat-Sun 8am - 8pm	£35.95
Centre	'Pay-and-play' with membership arrangement offering discounts	
Marriott Leisure Club	1	£65
	Membership only	
Snap Fitness	24/7 access for members only	£19.99
	Staffed access Mon 9am - 8pm, Tue - Sat 10am - 8pm	
Topnotch Health	Mon - Fri 6.30am - 10pm Sat - Sun 8am - 6pm	£37.50
Club	Membership only	
truGym Maidstone	Mon - Fri 5am - 12am Sat - Sun 8am - 8pm	£19.99
	Membership only	
Velocity Health and	Mon - Fri 6.30am - 10pm Sat - Sun 8am - 8pm	£58
Fitness	Membership only	
Weald of Kent Golf	Mon - Sun 6.45am - 9.30pm	£34.95
Club	Membership only	
YMCA	Mon-Fri 6.30am -10pm Sat-Sun 8am - 6pm	£36
	'Pay-and-play' with membership arrangement offering discounts	

7.6 Key findings on supply

The key findings are as follows:

- There are 15 publicly accessible health and fitness facilities in Maidstone, collectively comprising 1,047 equipment stations.
- Only the Maidstone Leisure Centre and the YMCA offer 'pay-and-play' public access in the borough, with the remaining facilities accessible on a membership only basis.
- Membership charges vary between £19.99 and £60 per month, although there are discounted introductory offers at many facilities.

- The quality of most features of most facilities is 'very good' or 'good'.
- Some areas in the south-east and east of the borough are beyond the catchment of a 'payand-play' facility within Maidstone, although most have access in these areas to facilities with unrestricted access in neighbouring local authorities and to membership-only sites.

7.7 Current demand for health and fitness facilities

7.7.1 Expressed demand

The 2016 'State of the UK Fitness Industry' report' reveals that the UK health and fitness industry is continuing to grow. It has more clubs, more members and a greater market value than ever before. Over the twelve-month period to the end of March 2016, there were increases of:

- 1.9% in the number of fitness facilities.
- 5.3% in the number of members.
- 3.2% in overall market value.

For the first time ever, health and fitness members exceeded 9 million. 1 in 7 people in the UK is a member of a gym, an all-time penetration rate high of 14.3%. The low-cost market with its large membership numbers, online joining, long opening hours and low-prices has continued to expand rapidly. The private low-cost sector now accounts for 12% of the total number of private clubs, 13% of the private market value and 32% of the private sector membership.

7.7.2 Displaced demand

Displaced demand relates to users of health and fitness facilities from within the study area which takes place outside of the area. The following facilities with 'pay-and-play' accessibility are located in adjacent local authority areas, close enough to the borough boundary to provide usage opportunities for Maidstone residents.

Facility	Address	Distance from Maidstone
		boundary
Angel Leisure Centre	Angel Lane, Tonbridge TN9 1SF	3 miles
Kings Rochester Sports Centre	Maidstone Road, Rochester ME1 3QJ	3 miles
Lordswood Leisure Centre	North Dane Way, Chatham ME5 8AY	1 mile
Putlands Sports Centre	Mascalls Court Rd., Paddock Wood TN12 6NZ	2 miles
Swallows Leisure Centre	Central Avenue, Sittingbourne ME10 4NT	4 miles
Tunbridge Wells Sports Centre	St. John's Road, Tunbridge Wells TN4 9TX	2 miles
Weald Sports Centre	Angley Road, Cranbrook TN17 2PN	3 miles

7.7.3 Unmet demand

All health and fitness facilities in the borough have indicated that they can accommodate some new users/members, so a lack facility capacity is not an issue even though usage is busy in the peak periods. Some of the population is outside the catchment of a 'pay-and-play' facility within Maidstone, although most have access in these areas to facilities with unrestricted access in neighbouring local authorities and to membership-only sites so there is no unmet geographical demand.

7.8 Local sports participation priorities

There are no specific local sports participation priorities in Maidstone, other than a general policy commitment to promote health and well-being through increased levels of physical activity. Health and fitness facilities have a particular role to play in this, given the breadth of appeal to all age groups.

7.9 Sport-specific priorities

There are no identified strategic priorities for developing health and fitness facilities in Maidstone.

7.10 Future demand for health and fitness facilities

7.10.1 Population growth

MBC's 'Strategic Housing Market Assessment' (2015) confirmed the objectively assessed housing need for the borough over the period 2011 to 2031 as 17,660 dwellings. Of these 8,335 have already been built or granted planning permission. This scale of development will increase the borough's population by 22,380 to 177,523 people by 2031. This will represent an increase of 14.4% over the 2011 census figure.

7.10.2 Participation rates

One factor in considering future sports participation rates is to track historical trends, as a guide to possible future developments. Sport England's 'Active People' survey has recorded adult (16+) weekly participation rates for health and fitness at national and local level on an annual basis since 2005. The results are tabulated below and show that participation rates have increased significantly over the past decade, both in England and Maidstone:

Sport	2005/06	2007/08	2008/09	2009/10	2010/11	2011/12	2012/13	2013/14	2014/15	2015/16	% Change
England	12.6%	14.1%	14.0%	14.3%	14.3%	14.6%	15.3%	15.4%	15.5%	16.0%	+3.4%
Maidstone	13.8%	15.0%	12.5%	13.2%	12.9%	13.7%	13.0%	10.4%	17.0%	16.3%	+2.5%

7.10.3 Future projections

Local health and fitness participation rates have increased by an average of 0.25% per annum over the past decade. It would therefore be reasonable to assume a similar growth rate until 2031, which would increase demand by 3.5% by the end of the plan period. When combined with population growth of 14.4%, this would collectively increase demand by 17.9% by 2031. Based on current provision of 1,047 equipment stations and no effective spare capacity, there will be demand for 1,234 stations by 2031, an increase of 187 over the existing figure.

7.11 Key findings on demand

The key findings are as follows:

• In line with national trends, expressed demand for health and fitness facilities in Maidstone is high.

• Demand is projected to increase by 17.9% by the end of the plan period. This will lead to a need for an extra 187 equipment stations by 2031.

7.12 The balance between health and fitness supply and demand

Four criteria have been assessed to evaluate the balance between health and fitness facility supply and demand in Maidstone:

- **Quantity:** Are there enough facilities with sufficient capacity to meet needs now and in the future?
- **Quality:** Are the facilities fit for purpose for the users now and in the future?
- **Accessibility:** Are the facilities in the right physical location for the users now and in the future?
- **Availability:** Are the facilities available for those who want to use them now and in the future?

7.13 Quantity

7.13.1 Current needs

Current health and fitness facilities in Maidstone are assessed to be at operating at close to full capacity, based upon the following evaluation:

- *Used peak capacity:* Although no detailed figures are available, consultation with local operators indicates that most facilities are operating at close to full capacity in the peak periods.
- **Satisfied demand:** There is no evidence of unmet demand, with a good geographical spread of provision and 'pay-and-play' facilities providing more than 16% of the overall capacity in terms of equipment stations.
- Changes in supply: There are no know planned changes to supply, although Staplehurst Jubilee Fields Management Committee is considering health and fitness provision as part of wider facilities proposals and commercial sector providers are likely to respond to increases in demand by expanding local capacity.

7.13.2 Future needs

The quantity of health and fitness provision required to meet future needs has been assessed as equivalent to 1,234 fitness stations by 2031, based upon the following evaluation:

• **Demand increases:** The borough's population is projected to increase by 22,380 to 177,523 people by 2031. This will represent an increase of 14.4% over the 2011 census figure.

- **Participation trends:** Local health and fitness participation rates have increased by an average of 0.25% per annum over the past decade. It would therefore be reasonable to assume a similar growth rate until 2031, which would increase demand by 3.5% by the end of the plan period.
- **Additional needs:** Based the above figures and on current provision of 1,047 equipment stations and no effective spare capacity, there will be demand for 1,234 stations by 2031, an increase of 187 over the existing figure.

7.14 Quality

7.14.1 Current quality

There are no significant quality issues relating to health and fitness facilities in Maidstone, although the position should be kept under review.

7.14.2 Future quality

In a highly competitive market, commercial health and fitness providers place a high premium on equipment innovation and facility quality, so it seems reasonable to assume that local provision will continue to be upgraded regularly.

7.15 Accessibility

7.15.1 Current accessibility

Some areas in the south-east and east of the borough are beyond the catchment of a 'pay-and-play' facility within Maidstone, although most have access in these areas to facilities with unrestricted access in neighbouring local authorities and to membership-only sites.

7.15.2 Future accessibility

Commercial health and fitness operators are likely to ensure that additional facilities are provided that are well-located in relation to new housing developments.

7.16 Availability

7.16.1 Current availability

Only the Maidstone Leisure Centre and the YMCA offer 'pay-and-play' public access in the borough, with the remaining facilities accessible on a membership only basis. Membership charges vary between £19.99 and £60 per month, although there are discounted introductory offers at many facilities.

7.16.2 Future availability

With a competitive local market including several low-cost commercial providers, it seems unlikely that cost will be a barrier to accessibility in the future. However, the inclusion of expanded 'pay-and-play' health and fitness provision as part of any redevelopment of Maidstone Leisure Centre would ensure that accessible facilities are available for the whole community.

7.17 The options for securing additional health and fitness capacity

The options for securing existing and additional health and fitness facility capacity to meet current and future needs are as follows:

7.17.1 Protect

Protecting existing health and fitness facilities through the Local Plan will be key both to securing local provision by ensuring that planning policy supports the retention of existing facilities, including those with membership-only access, unless the loss of a facility would involve its replacement with a facility of at least the equivalent size, quality and accessibility.

7.17.2 Provide

Ensuring that extra health and fitness capacity is achieved by:

- Providing new or expanded facilities at Maidstone Leisure Centre, to ensure that 'pay-andplay' access is available, funded through developer contributions that reflect the extra demand arising from the additional population. To facilitate this, health and fitness facilities should be listed as 'relevant infrastructure' under CIL regulation 123.
- Encouraging the provision of health and fitness facilities by commercial leisure providers.

7.17.3 Enhance

Enhancing existing health and fitness capacity by negotiating with:

- Commercial operators to provide access for non-members in off-peak periods.
- Negotiating community access to the three facilities on school sites that have no external use at present.

7.18 Action Plan

The table below sets out the action plan for health and fitness facilities to guide the implementation of the strategy. All actions are generic, rather than facility specific. The capital cost estimates are based upon Sport England's Facility Costs - Second Quarter of 2018' (2018).

Issues	Action	Lead	Partners	Estimated costs	Priority
Protection of existing	1 2	MBC	-	-	High
community health	to protect all existing health and				
and fitness facilities.	fitness facilities.				
Need for an	 Expand 'pay-and-play' capacity 	MBC	Maidstone	Dependent on the	Medium
additional 269 fitness	at Maidstone Leisure Centre.		Leisure Trust	scale and nature of	
stations by 2031.	• Encourage additional provision		Commercial	provision.	
	by commercial providers.		providers		
'Pay-and-play' access	Encourage the operators of	MBC	Private health	-	Medium
to commercial health	commercial facilities to provide		clubs		
and fitness facilities.	off-peak 'pay-and-play' access.				
Funding for future	Include health and fitness facilities	MBC	-	-	High
health and fitness	as 'relevant infrastructure' under				
needs.	CIL regulation 123.				

8 SQUASH COURTS

Key findings:

- **Quantity:** There are two facilities with community use in Maidstone, collectively containing six squash courts, plus one facility on a school site with two courts and no public access. There is sufficient spare capacity at existing courts to meet all additional demand to 2031.
- **Quality:** The quality of both facilities is 'good'.
- Accessibility: Some areas in the south-west and north-east of the borough are beyond the catchment of a facility within Maidstone, although all have access in these areas to facilities in neighbouring local authorities.
- Availability: Only the Mote Squash Club offers 'pay-and-play' public access in the borough

8.1 Introduction

This section examines the provision of squash courts in Maidstone. Squash courts are defined as specialist courts for squash and racketball, complying with regulation dimensions.

8.2 Quantity

8.2.1 Squash Courts with community use

The location and number of squash courts with community use in Maidstone is as follows:

Facility	Address	Courts	Year built
Maidstone Squash Club	Union Street, Maidstone ME14 1EB	2	2009
Mote Squash Club	Mote Park, Maidstone ME15 7RN	4	2008

8.2.2 Squash Courts without community use

The location and number of squash courts with no community use in Maidstone is as follows:

Facility	Address	Courts	Year built
Sydney Wooderson Sports Centre	North Street, Sutton Valence ME17 3HN	2	1950

8.3 Quality

8.3.1 The criteria assessed

The quality of squash courts was assessed by a non-technical visual inspection during a site visit to all facilities. The criteria that were assessed to give a single overall score for each squash facility were the court surface, changing provision, line markings, walls, disability and general access and fitness for purpose.

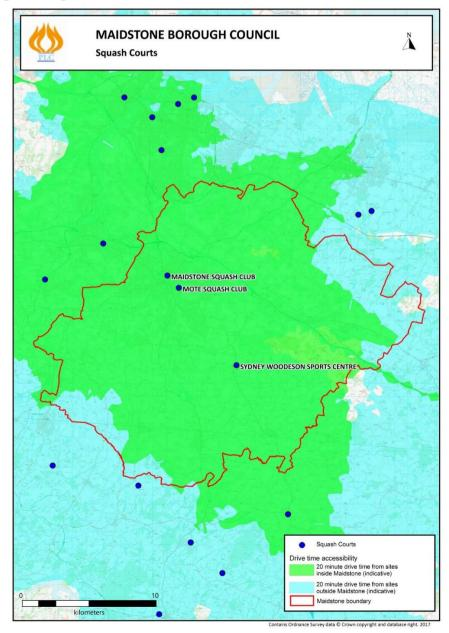
8.3.2 The basis of the ratings

The facilities were rated on a five-point scale, where 5 equates to 'very good', 4 to 'good' (highlighted in green below), 3 to 'average', 2 to 'poor' and 1 to 'very poor'. The ratings for the squash courts in Maidstone are shown in the table below.

Facility	Score
Maidstone Squash Club	4
Mote Squash Club	4
Sydney Wooderson Sports Centre	4

8.4 Accessibility

Based on Sport England research, the 'effective catchment' for squash courts is 20 minutes driving time. The map below shows the location of all squash courts in Maidstone, together with courts in neighbouring areas within the 20-minute drivetime catchment of the borough boundary.



Ploszajski Lynch Consulting Ltd.

8.5 Availability

The table below identifies the opening hours, usage arrangements and used capacity in the peak period.

Facility	Opening hours and basis of use	Pricing	Peak usage
Maidstone	Mon - Sun 7.00am - 11.00pm	Adult membership £110 pa	55%
Squash Club	Membership only	Students £35 pa	
	- ,	Juniors £20 pa	
Mote Squash	Mon-Sun 7.00am -10.30pm	Adult peak membership £160 pa	60%
Club	Membership only	Adult off-peak membership £80	
	Casual 'pay-and-play bookings	Students £35 pa	
		Juniors £35 pa	
		Casual £12 per session	

8.6 Key findings on supply

The key findings are as follows:

- There are two facilities with community use in Maidstone, collectively containing six squash courts, plus one facility on a school site with two courts and no public access. Both the community accessible facilities are available for use on a membership basis only.
- Only the Mote Squash Club offers 'pay-and-play' public access in the borough.
- The quality of both facilities is 'good'.
- Some areas in the south-west and north-east of the borough are beyond the catchment of a facility within Maidstone, although all have access in these areas to facilities in neighbouring local authorities.

8.7 The views of stakeholders

Kent Squash commented as follows:

- 'The Mote Squash club have increased their membership owing to the introduction of a robust schools programme linking with Invicta Girls, Roseacre, Eastborough and Madginford. These links are also trying to be extended to Oakwood Park Grammar School, Maplesden, Brunswick and Palace Wood. This has increased junior membership plus parents are joining as adults. Every month there are 5 to 10 enquiries about new members so the club is starting to thrive'.
- 'Maidstone Squash Club has seen a drop in membership on the Junior side owing to several juniors moving to the Mote Squash Club with their coach. With the introduction of a new coach this can be remedied and the County Development officer is keen to see this happen'.
- 'Overall all clubs have the facility for more daytime usage and targeting specific groups e.g. ladies squash (possibly through the Squashacise class), over 55's Racketball, schools etc. These groups could be introduced via the Council as I believe they have contacts with social groups in this field'.

8.8 Current demand for squash courts

8.7.1 Expressed demand

Squash participation has been in long-term decline and both clubs in the borough have experienced membership reductions in the past decade although both currently have stable membership numbers. Peak-time court utilisation rates are 55% and 60% respectively, which indicates significant spare capacity.

8.7.2 Displaced demand

Displaced demand relates to users of squash courts from within the study area which takes place outside of the area. There is no evidence of exported demand from Maidstone, although several facilities are located in adjacent local authority areas, close enough to the borough boundary to provide usage opportunities for Maidstone residents.

8.7.3 Unmet demand

Unmet demand involves two components:

- Demand that cannot be met within a facility catchment due to excess demand for that facility.
- Demand that cannot be met because it is located outside the catchment of a facility.

Both clubs in the borough have indicated that they can accommodate new users/members, so facility capacity is not an issue. Some of the population is outside the catchment of a facility within Maidstone, although all have access in these areas to facilities in neighbouring local authorities so there is no unmet geographical demand.

8.9 Local sports participation priorities

There are no specific local sports participation priorities in Maidstone, other than a general policy commitment to promote health and well-being through increased levels of physical activity. As a specialist activity, squash is likely to have limited appeal to new sports participants.

8.10 Sport-specific priorities

England Squash commented that the two clubs in Maidstone are strong with good facilities and a stable membership. The governing body's current strategic emphasis is on protecting the current supply of facilities and the development of players rather than promoting construction of new courts.

8.11 Future demand for squash courts

8.10.1 Population growth

MBC's 'Strategic Housing Market Assessment' (2015) confirmed the objectively assessed housing need for the borough over the period 2011 to 2031 as 17,660 dwellings. Of these 8,335 have already been built or granted planning permission. This scale of development will increase the borough's population by 22,380 to 177,523 people by 2031. This will represent an increase of 14.4% over the 2011 census figure.

8.10.2 Participation rates

One factor in considering future sports participation rates is to track historical trends, as a guide to possible future developments. Sport England's 'Active People' survey has recorded adult (16+) weekly participation rates for squash at national level on an annual basis since 2005. The results are tabulated below and show that participation has declined significantly over the past decade, with the number of regular (at least once a week) players falling by more than 100,000, from 299,800 in 2005 to 199,500 in 2016. The adult participation rates are detailed below:

2005/06	2007/08	2008/09	2009/10	2010/11	2011/12	2012/13	2013/14	2014/15	2015/16	% Change
0.74%	0.71%	0.72%	0.69%	0.67%	0.61%	0.55%	0.45%	0.51%	0.45%	-0.29%

8.10.3 Future projections

Local squash participation rates have been stable in recent years and whilst this runs counter to national trends, it would be reasonable to assume static growth to 2031. Population growth of 14.4% will therefore increase demand for squash court capacity by a similar amount.

8.12 Key findings on demand

The key findings are as follows:

- Contrary to national trends, expressed demand for squash courts in Maidstone is stable.
- Population growth of 14.4% in Maidstone by 2031 is likely increase demand for squash court capacity by a similar amount.

8.13 The balance between squash court supply and demand

Four criteria have been assessed to evaluate the balance between squash court supply and demand in Maidstone:

- **Quantity:** Are there enough courts with sufficient capacity to meet needs now and in the future?
- Quality: Are the courts fit for purpose for the users now and in the future?
- **Accessibility:** Are the courts in the right physical location for the users now and in the future?
- **Availability:** Are the courts available for those who want to use them now and in the future?

8.14 Quantity

8.13.1 Current needs

Current squash courts in Maidstone are assessed to be at operating with significant capacity, based upon the following evaluation:

- *Used peak capacity:* The courts at Maidstone Squash Club are operating at 55% and those at Mote Park Squash Club at 60% in the peak periods.
- Satisfied demand: There is no evidence of unmet demand in the borough.
- *Changes in supply:* There are no know planned changes to supply, with relatively recent court refurbishment at both local clubs.

8.13.2 Future needs

Spare capacity at the existing courts should be able to accommodate all additional future demand, based upon the following evaluation:

- **Demand increases:** The borough's population is projected to increase by 22,380 to 177,523 people by 2031. This will represent an increase of 14.4% over the 2011 census figure.
- **Participation trends:** Local squash participation rates have been projected to remain static until 2031.
- Additional needs: With 45% spare peak time capacity at the Maidstone Squash Club courts and 40% at Mote Park Squash Club, all additional demand can be accommodated by current spare capacity.

8.15 Quality

8.14.1 Current quality

There are no significant quality issues relating to squash courts in Maidstone, although the position should be kept under review.

8.14.2 Future quality

Both local clubs continue to invest in maintaining and improving their facilities, so if this process can be assisted with funding from developer contributions in the future, it seems reasonable to assume that local provision will continue to be upgraded regularly.

8.16 Accessibility

8.15.1 Current accessibility

Some areas in the south-west and north-east of the borough are beyond the catchment of a facility within Maidstone, although all have access in these areas to facilities in neighbouring local authorities.

8.15.2 Future accessibility

Since the current facilities are geographically well-located to serve boroughwide needs, they will continue to serve future needs.

8.17 Availability

8.16.1 Current availability

Mote Park Squash Club offers casual use and both clubs have membership fees that are set at reasonable rates with discounts for off-peak use and juniors.

8.16.2 Future availability

It is reasonable to assume that similar membership arrangements will be offered in the future and if developer contribution funding is offered to enhance the facilities at both sites, it could be conditional on the provision of 'pay-and-play' access.

8.18 The options for securing additional squash court capacity

The options for securing existing and additional squash court capacity to meet current and future needs are as follows:

8.17.1 Protect

Protecting existing squash courts through the Local Plan will be key both to securing local provision by ensuring that planning policy supports the retention of existing facilities, unless the loss of a facility would involve its replacement with a facility of at least the equivalent size, quality and accessibility.

8.17.2 Provide

There is no identified strategic need to provide additional squash courts, although the position should be regularly reviewed over the lifespan of the strategy.

8.17.3 Enhance

Enhancing existing squash courts by ensuring that the courts and ancillary facilities receive regular maintenance and improvements.

8.19 Action Plan

The table below sets out the action plan for squash courts to guide the implementation of the strategy.

Issues	Action	Lead	Partners	Estimated costs	Priority
Protection of	Include a policy in the Local Plan	MBC	-	-	High
existing squash	to protect all existing squash				
courts.	courts.				
Monitoring demand	Regular monitoring to ensure that	MBC	-	-	Medium
levels	changes in demand do not affect				
	assessed needs.				

9 INDOOR AND OUTDOOR TENNIS COURTS

Key findings:

- Quantity: There are four seasonally covered indoor tennis courts with community use in Maidstone, 57 outdoor courts with community access (of which 36 are floodlit) and 30 outdoor courts without community use (of which 21 are floodlit). There is sufficient spare capacity at existing indoor and outdoor courts to cater for all additional demand to 2031, although localised concentrations of demand in areas such as Bearstead and Staplehurst do justify some additional provision.
- **Quality:** The quality of courts is 'poor' at three sites, in particular at Freedom Leisure Maidstone where the courts are seasonally covered to provide the single indoor facility in the borough. Five of the 14 outdoor court sites have at least one element that is rated as 'poor'.
- Accessibility: The whole population is within the 30-minute drivetime catchment of the indoor courts at Freedom Leisure Maidstone. Large areas in the east and west of the borough are more than 10-minutes' drive from the nearest 'pay-and-play' outdoor tennis court, although all areas are within 10-minutes of the nearest court if club facilities are included.
- **Availability:** 'Pay-and-play' tennis is available at all four of the indoor courts in the borough and at 19 36.5%) of the 52 community-accessible outdoor courts.

9.1 Introduction

This section examines the provision of indoor and outdoor tennis courts in Maidstone.

- Indoor tennis halls are defined specialist permanent or temporary indoor facilities with appropriate playing surface, line markings, nets and court dimensions for tennis.
- Outdoor tennis courts are defined as specialist outdoor facilities with appropriate playing surface, line markings and nets for tennis.

9.2 Quantity

9.2.1 Indoor tennis courts with community use

The location and number of indoor tennis courts with community use in Maidstone is as follows. The courts are covered seasonally between September and March with two airdome structures:

Facility	Address	Courts	Year built
Freedom Leisure Maidstone	St. Peter's Street, Maidstone ME16 0SX	4	2008

9.2.2 Outdoor tennis courts with community use

The location and number of outdoor tennis courts with community use in Maidstone is as follows:

Ploszajski Lynch Consulting Ltd.

Facility	Address	Courts	Lights
Allington Chestnuts TC	Buckland Rd, Maidstone ME16 0SF	9 Tarmac	Yes
Bearsted and Thurnham TC	Church Landway, Bearsted ME14 4NE	5 Tarmac	Yes
Clare Park tennis courts	Tonbridge Road, Maidstone ME16 8JS	2 Tarmac	No
Feel Good Health Club	Ashford Road, Hollingbourne ME17 1RE	2 Tarmac	No
Freedom Leisure Maidstone	St. Peter's Street, Maidstone ME16 0SX	5 Tarmac*	Yes
Harrietsham Tennis Club	Church Road, Harrietsham ME17 1AP	3 Grass	No
Headcorn Tennis Club	Lenham Road, Headcorn TN27 9LE	3 Synthetic turf	Yes
Maidstone Tennis Club	Giddyhorn Lane Park, Maidstone ME16 0DE	4 Synthetic turf	Yes
Marden tennis courts	Maidstone Road, Marden TN12 9AE	2 Tarmac	No
Marriott Health Club	Ashford Road, Bearsted ME14 4NQ	2 Tarmac	Yes
Penenden Heath tennis courts	Sandy Lane, Penenden Heath ME14 2DH	6 Tarmac	Yes
South Park tennis courts	Armstrong Road, Maidstone ME15 6AZ	4 Tarmac	No
Staplehurst Tennis Club	Frittenden Road, Staplehurst TN12 0DH	3 Grass	No
		2 Tarmac	Yes
Sutton Valence Tennis Club	North Street, Sutton Valence ME17 3HT	3 Tarmac	No

^{*} Includes the four seasonally covered courts.

9.2.3 Outdoor tennis courts without community use

The location of outdoor tennis courts without community use in Maidstone is as follows:

Facility	Address	Courts	Lights
Kent Police	Sutton Rd, Maidstone ME15 9BZ	2 Tarmac	No
Maidstone Grammar School for Boys	Barton Road, Maidstone ME15 7BT	2 Tarmac	No
Mapleton Noakes School	Buckland Rd, Maidstone ME16 0TJ	5 Tarmac	No
New Line Learning Academy	Boughton Lane, Loose ME15 9QL	6 Synthetic turf	Yes
Saint Augustine Academy	Oakwood Rd, Maidstone ME16 8AE	2 Tarmac	Yes
Saint Simon Stock School	Oakwood Park, Maidstone ME16 0JP	7 Tarmac	Yes
Sutton Valence School	North St., Sutton Valence ME17 3HN	6 Synthetic turf	Yes

9.3 Quality

9.3.1 The criteria assessed for indoor courts

The quality of indoor tennis courts was assessed by a non-technical visual inspection during a site visit to all facilities. The criteria that were assessed were as follows:

- *The court:* The overall condition, playing surface, clear span roof height, lighting, spectator provision, equipment and fitness for purpose.
- *Changing facilities:* The capacity, condition and fitness for purpose.
- **Disability access:** The extent of full disabled access to the facility, including the provision of access ramps, dedicated changing, toilets and car parking.
- *Maintenance and cleanliness:* The quality of maintenance and cleanliness standards.
- *General access:* Car parking, signposting, external lighting and proximity to public transport.

9.3.2 The criteria assessed for outdoor courts

The quality of outdoor tennis courts was assessed by a non-technical visual inspection during a site visit to all facilities. The criteria that were assessed were as follows:

- *The court:* Court surface, line markings and fitness for purpose.
- *Fencing:* Condition and appearance.
- *Disability access:* Provision for disabled access to the courts.
- *General access:* Parking, signage and proximity to public transport.
- *Lighting:* The quality, illumination levels and evenness of floodlights.

9.3.3 The basis of the ratings

The facilities were rated on a five-point scale, where 5 equates to 'very good' (highlighted in green below), 4 to 'good' (also highlighted in green below), 3 to 'average' (highlighted in yellow below), 2 to 'poor' (highlighted in red below) and 1 to 'very poor' (also highlighted in red below).

9.3.4 Indoor court assessment

The ratings for the indoor tennis courts in Maidstone are shown in the table below.

Facility	Courts	Changing	Disability	Maintenance	General
			Access		access
Freedom Leisure Maidstone	2	4	4	4	4

9.3.5 Outdoor court assessment

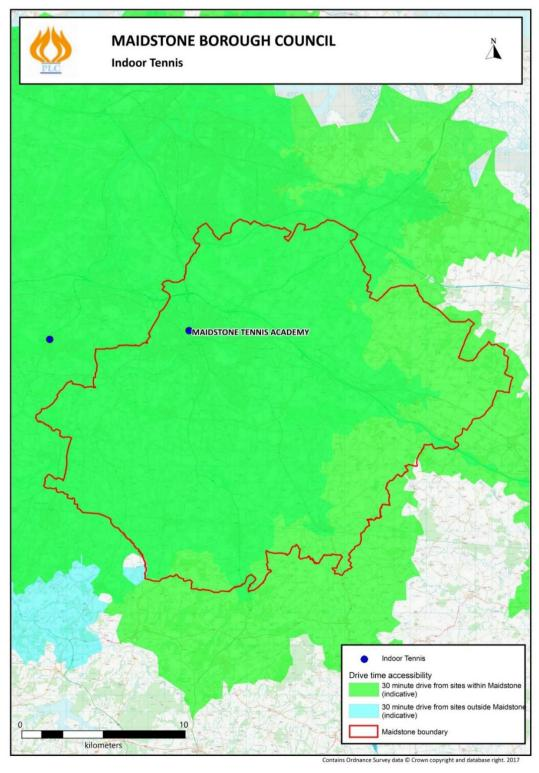
The ratings for the outdoor tennis courts in Maidstone are shown in the table below.

Facility	Court	Fencing	Disability	General	Lighting
			Access	access	
Allington Chestnuts TC	5	5	3	5	4
Bearsted and Thurnham TC	5	5	4	4	5
Clare Park tennis courts	2	3	3	3	-
Feel Good Health Club	3	3	3	2	-
Freedom Leisure Maidstone	5	5	4	5	5
Harrietsham Tennis Club	4	3	3	3	-
Headcorn Tennis Club	4	5	4	3	4
Maidstone Tennis Club	5	5	2	3	4
Marden tennis courts	5	5	4	4	-
Marriott Health Club	4	4	3	4	4
Penenden Heath tennis courts	5	4	3	4	5
South Park tennis courts	4	4	4	4	-
Staplehurst Tennis Club	3	2	2	4	2
Sutton Valence Tennis Club	2	2	1	2	-

9.4 Accessibility

9.4.1 Indoor courts

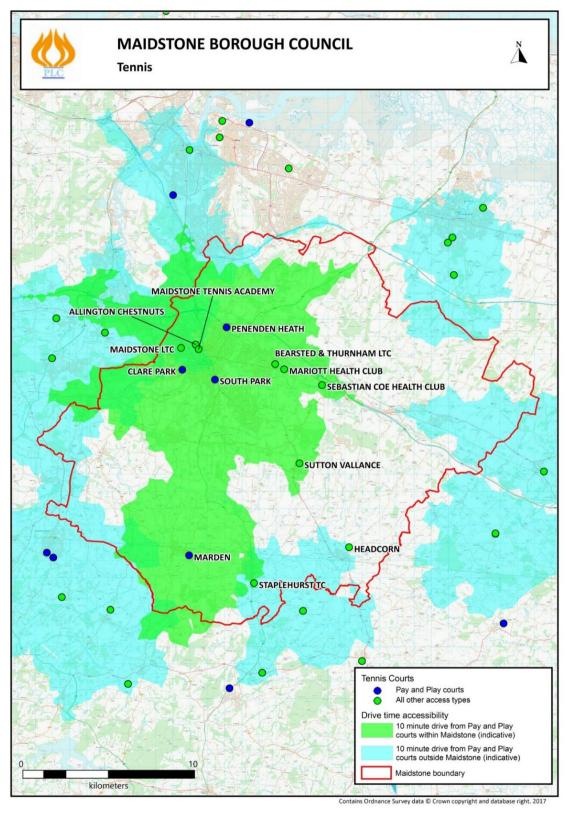
Based on LTA research, the 'effective catchment' for indoor tennis courts is 30 minutes driving time. The map below shows the location of the indoor tennis courts in Maidstone, together with courts in neighbouring areas which are within the 30-minute drivetime catchment of the borough boundary:



Ploszajski Lynch Consulting Ltd.

9.4.2 Outdoor courts

Based on Sport England research, the 'effective catchment' for outdoor tennis courts is 10 minutes driving time. The map below shows the location of the outdoor tennis courts in Maidstone, together with courts in neighbouring areas which are within the 10-minute drivetime catchment of the borough boundary:



Ploszajski Lynch Consulting Ltd.

Maidstone Borough Council Sports Facilities Strategy

9.5 Availability

The table below identifies the basis of use and cost of tennis court usage in Maidstone:

Facility	Cost	Basis of use
Allington Chestnuts TC	-	Membership only
Bearsted and Thurnham TC	£130 per year membership	Membership only
Clare Park tennis courts	£8 per court per hour (adults)	'Pay-and-play'
	£4.40 per court per hour (concessions)	
Feel Good Health Club	£40.99 per month membership	Membership only
Freedom Leisure Maidstone	£5 per court per hour casual hire	'Pay-and-play'
	£30 per month membership	Membership
		Coaching Academy
Harrietsham Tennis Club	£42 per year adult membership	Membership only
Headcorn Tennis Club	£90 per year membership	Membership only
Maidstone Tennis Club	£130 per year membership	Membership
		'Pay-and-play'
Marden tennis courts	£2 per court per hour	'Pay-and-play'
Marriott Health Club	£65 per month membership	Membership only
Penenden Heath tennis courts	£8 per court per hour (adults)	'Pay-and-play'
	£4.40 per court per hour (concessions)	Coaching Academy
South Park tennis courts	£8 per court per hour (adults)	'Pay-and-play'
	£4.40 per court per hour (concessions)	
Staplehurst Tennis Club	£60 per year membership	Membership only
Sutton Valence Tennis Club	£50 per year membership	Membership only

9.6 Key findings on supply

The key findings are as follows:

- There are four seasonally covered indoor tennis courts with community use in Maidstone, 57 outdoor courts with community access (of which 36 are floodlit) and 30 outdoor courts without community use (of which 21 are floodlit).
- The quality of courts is 'poor' at three sites, in particular at Freedom Leisure Maidstone where the courts are seasonally covered to provide the single indoor facility in the borough. Five of the 14 outdoor court sites have at least one element that is rated as 'poor'.
- The whole population is within the 30-minute drivetime catchment of the indoor courts at Freedom Leisure Maidstone.
- Large areas in the east and west of the borough are more than 10-minutes' drive from the nearest 'pay-and-play' outdoor tennis court, although all areas are within 10-minutes of the nearest court if club facilities are included.
- 'Pay-and-play' tennis is available at all four of the indoor courts in the borough and at 19 36.5%) of the 52 community-accessible outdoor courts.

9.7 Current demand for tennis courts

9.7.1 Expressed demand

Tennis participation has been in long-term decline and although most clubs in the borough currently have stable membership numbers. The LTA supplied the following data on the used capacity of selected courts in Maidstone, which indicates that whilst some sites are used to above theoretical capacity, overall utilisation rates are 63%:

Club	No.	Floodlit	Capacity	No.	Surplus/	Utilisation rate (%)
	courts	courts	(players)	members	(deficit)	
Bearsted and Thurnham TC	5	5	300	466	(166)	155%
Harrietsham Tennis Club	3	0	195	44	151	23%
Freedom Leisure Maidstone	5	1	620	318	302	51%
Headcorn Tennis Club	3	3	180	123	57	68%
Kent Police Tennis Club	2	0	80	96	(16)	120%
Maidstone Tennis Club	4	4	240	148	92	62%
Marden Tennis Club	4	2	200	102	98	51%
Penenden Heath	6	4	320	0	320	0%
Sutton Valence Tennis Club	3	0	120	43	77	36%
TOTALS	35	17	2,255	1,344	911	60%

9.7.2 Displaced demand

Displaced demand relates to users of tennis courts from within the study area which takes place outside of the area. There is no evidence of exported demand from Maidstone, although several courts are located in adjacent local authority areas, close enough to the borough boundary to provide usage opportunities for Maidstone residents.

9.7.3 Unmet demand

All clubs in the borough have indicated that they can accommodate new users/members, so facility capacity is not an issue. Some of the population is outside the catchment of a 'pay-and-play' facility within Maidstone, although all have access in these areas to facilities on club sites so there is no unmet geographical demand.

9.8 Local sports participation priorities

There are no specific local sports participation priorities in Maidstone, other than a general policy commitment to promote health and well-being through increased levels of physical activity. As an activity appealing to both genders and most age groups, tennis is likely to have some appeal to new and lapsed sports participants.

9.9 Sport-specific priorities

The Lawn Tennis Association commented that whilst Maidstone is not one of its priority areas for development, there is a healthy club network in the borough with several strong clubs with good junior development programmes. The Maidstone Tennis Academy at Freedom Leisure Maidstone has produced a number of elite players.

9.10 Future demand for tennis courts

9.10.1 Population growth

MBC's 'Strategic Housing Market Assessment' (2015) confirmed the objectively assessed housing need for the borough over the period 2011 to 2031 as 17,660 dwellings. Of these 8,335 have already been built or granted planning permission. This scale of development will increase the borough's population by 22,380 to 177,523 people by 2031. This will represent an increase of 14.4% over the 2011 census figure.

9.10.2 Participation rates

One factor in considering future sports participation rates is to track historical trends, as a guide to possible future developments. Sport England's 'Active People' survey has recorded adult (16+) weekly participation rates for tennis at national level on an annual basis since 2005. The results are tabulated below and show that participation has declined significantly over the past decade, with the number of regular (at least once a week) players falling by more than 59,000, from 457,200 in 2005 to 398,100 in 2016. The adult participation rates are detailed below:

2005/06	2007/08	2008/09	2009/10	2010/11	2011/12	2012/13	2013/14	2014/15	2015/16	% Change
1.12%	1.18%	1.27%	1.04%	0.88%	1.03%	0.94%	0.89%	1.02%	0.90%	-0.22%

9.10.3 Future projections

Local tennis participation rates have been stable in recent years and whilst this runs counter to national trends, it would be reasonable to assume static growth to 2031. Population growth of 14.4% will therefore increase demand for tennis court capacity by a similar amount.

9.11 Key findings on demand

The key findings are as follows:

- Contrary to national trends, expressed demand for indoor and outdoor tennis courts in Maidstone is stable.
- Population growth of 14.4% in Maidstone by 2031 is likely increase demand for indoor and outdoor tennis court capacity by a similar amount.

9.12 The balance between tennis court supply and demand

Four criteria have been assessed to evaluate the balance between indoor and outdoor tennis court supply and demand in Maidstone:

- **Quantity:** Are there enough courts with sufficient capacity to meet needs now and in the future?
- Quality: Are the courts fit for purpose for the users now and in the future?
- **Accessibility:** Are the courts in the right physical location for the users now and in the future?

• **Availability:** Are the courts available for those who want to use them now and in the future?

9.13 Quantity

9.13.1 Current needs

Current indoor and outdoor tennis courts in Maidstone are assessed to be at operating with spare capacity, based upon the following evaluation:

- *Used capacity:* The LTA supplied data on the used capacity of selected courts in Maidstone, which indicates that whilst some sites are used to above theoretical capacity, overall utilisation rates are 60%.
- Satisfied demand: There is no evidence of unmet demand in the borough.
- Changes in supply: Staplehurst Tennis Club is planning the provision of two refurbished and new floodlit hard courts, in part to address the needs of population growth in the area. Court quality at any courts which are currently rated as 'average' should be kept under review to ensure that any further deterioration does not adversely affect usage capacity.

9.13.2 Future needs

Spare capacity at the existing indoor and outdoor tennis courts should be able to accommodate all additional future demand, based upon the following evaluation:

- **Demand increases:** The borough's population is projected to increase by 22,380 to 177,523 people by 2031. This will represent an increase of 14.4% over the 2011 census figure.
- *Participation trends:* Local tennis participation rates have been projected to remain static until 2031.
- **Additional needs:** With spare capacity at both indoor and outdoor courts, all additional demand can be accommodated by current spare capacity, although localised concentrations of demand in areas such as Bearstead and Staplehurst do justify some additional provision.
- Access to courts on school sites: In addition to the 57 courts that are currently community accessible, there are a further 30 courts on school sites, 21 of which are floodlit, where community use might be negotiated subject to additional demand.

9.14 Quality

9.14.1 Current quality

There are a number of quality issues relating to tennis courts in Maidstone, with the following elements rated as 'poor' quality:

- The court surfaces at Clare Park.
- General access at Feelgood Health Club.
- Disabled access at Maidstone Tennis Club.
- Court fencing and disabled access and floodlighting at Staplehurst Tennis Club.
- The court surface, fencing, disabled and general access at Sutton Valance Tennis Club.

9.14.2 Future quality

All court providers will need to continue to invest in maintaining and improving their facilities, so if this process can be assisted with funding from developer contributions in the future, it seems reasonable to assume that local provision will continue to be upgraded regularly.

9.15 Accessibility

9.15.1 Current accessibility

Whilst the whole population is within 30-minutes drivetime of the indoor courts, parts of the east and west of the borough are more than 10-minutes' drive from the nearest 'pay-and-play' outdoor tennis court. However, all areas are within 10-minutes of the nearest court of club facilities are included.

9.15.2 Future accessibility

It is unlikely that new outdoor tennis courts will be provided in the areas outside the catchment of the current facilities.

9.16 Availability

9.16.1 Current availability

'Pay-and-play' tennis is available at all four of the indoor courts in the borough and at 19 (33.3%) of the 57 community-accessible outdoor courts. Club membership fees are generally set at reasonable rates.

9.16.2 Future availability

It is reasonable to assume that a similar balance of 'pay-and-play' and membership arrangements will be offered in the future and if developer contribution funding is offered to enhance the facilities at club sites, it could be conditional on the provision of 'pay-and-play' access.

9.17 The options for securing additional tennis court capacity

The options for securing existing and additional tennis court capacity to meet current and future needs are as follows:

9.17.1 Protect

Protecting existing indoor and outdoor tennis courts through the Local Plan will be key both to securing local provision by ensuring that planning policy supports the retention of existing facilities, unless the loss of a facility would involve its replacement with a facility of at least the equivalent size, quality and accessibility.

9.17.2 Provide

There is no identified strategic need to provide additional indoor or outdoor tennis courts, although localised concentrations of demand in areas such as Bearstead and Staplehurst do justify some additional provision and the position should be regularly reviewed over the lifespan of the strategy.

9.17.3 Enhance

Enhancing existing tennis court capacity by:

- Ensuring that the courts and ancillary facilities receive regular maintenance and improvements, funded by developer contributions where appropriate.
- Negotiating community access to the 30 outdoor tennis courts on school sites.
- Encouraging clubs with spare court capacity to make them available for public 'pay-and-play tennis.

9.18 Action Plan

9.18.1 Introduction

The tables below set out the action plan for indoor and outdoor tennis courts to guide the implementation of the strategy. The capital cost estimates are based upon Sport England's 'Facility Costs - Second Quarter of 2018' (2018).

9.18.2 Key strategic actions

Issues	Action	Lead	Partners	Estimated costs	Priority
Protection of	Include a policy in the Local Plan	MBC	-	-	High
existing tennis	to protect all existing tennis courts.				
courts.					
Community access	Negotiate access to tennis courts	MBC	Schools	-	Medium
to school courts	on school sites.				
Community access	Negotiate access to tennis courts	MBC	Clubs	-	Medium
to club courts	with spare capacity on club sites.				
Funding for future	Include tennis courts as 'relevant	MBC	-	-	High
tennis court needs.	infrastructure' under CIL				
	regulation 123.				

9.18.3 Site-specific actions

Site	Issues	Action	Lead	Partners	Estimated costs	Priority
Allington Chestnuts TC	No current issues	No action	-	-	-	-
Bearsted and Thurnham TC	Courts used to over capacity	Review options for increasing capacity B&TTC		LTA	-	High
Clare Park tennis courts	Poor quality court surface	Resurface courts	MBC	External funders	£20,000	Medium
Feel Good Health Club	Poor quality general access	Improve court access	Feel Good	-	£5,000	Medium
Freedom Leisure Maidstone	No current issues	No action	-	-	-	-
Headcorn Tennis Club	No current issues	No action	-	-	-	-
Maidstone Tennis Club	Poor quality disabled access	Improve disabled access	MTC	External funders	£5,000	Medium
Marden tennis courts	No current issues	No action	-	-	-	-
Marriott Health Club	No current issues	No action	-	-	-	-
Penenden Heath tennis courts	No current issues	No action	-	-	-	-
South Park tennis courts	No current issues	No action	-	-	-	-
Staplehurst Tennis Club	Poor quality court fencing, disabled access and floodlighting.	Refurbish two courts and provide two new courts with floodlights	STC	LTA	£200,000	High
Sutton Valance Tennis Club	Poor quality court surface, fencing, disabled access and floodlighting.	Improve court surface fencing, disabled access and floodlighting	SVTC	External funders	£50,000	Medium

10 INDOOR AND OUTDOOR BOWLS FACILITIES

Key findings:

- **Quantity:** There is one 8-rink indoor bowls hall and 11 outdoor bowls greens in Maidstone. There is sufficient spare capacity at existing indoor and outdoor facilities to cater for all additional demand to 2031.
- **Quality:** The quality of facilities is generally good, with the only 'poor' elements being disabled and general access at Hunton Bowls Club.
- Accessibility: The whole population is within the 30-minute drivetime catchment of Mote Park Indoor Bowls Club. A small area in the east of the borough is more than 15-minutes' drive from the nearest outdoor bowls green.
- **Availability:** All facilities operate on a membership basis, although several clubs run weekly introductory coaching sessions to attract new members

10.1 Introduction

This section examines the provision of indoor and outdoor bowls facilities in Maidstone.

- Indoor bowls halls are defined specialist indoor facilities with appropriate playing surface and rink dimensions for bowls.
- Outdoor bowls greens are defined as effectively flat, fine turf grassed areas, 40 yards x 40 yards, with regulation banks and ditches around the perimeter and ancillary facilities for changing and equipment storage.

10.2 Quantity

10.2.1 Indoor bowls halls with community use

The location and number of rinks at the only indoor bowls hall with community use in Maidstone is as follows:

Facility	Address	Rinks
Mote Park Indoor Bowls Club	Mote Park, Willow Way Maidstone ME15 7RN	8

10.2.2 Outdoor bowls greens with community use

The location and number of outdoor bowls greens with community use in Maidstone is as follows:

Facility	Address			
Bearsted and Thurnham BC	Church Landway, Bearsted ME14 4NE			
Clare Park Bowls Club	Tonbridge Road, Maidstone ME16 8JS			
Headcorn Bowls Club	Maidstone Road, Headcorn TN27 9RL			
Hunton Bowls Club	West Street, Hunton ME15 0RR			
Kent Police Bowls Club	Sutton Road, Maidstone ME15 9BZ			
Lenham Bowls Club	Maidstone Road, Lenham ME17 2QJ			
Loose Bowls Club	Loose Road, Maidstone ME15 9UA			
Maidstone Bowls Club	Buckland Road, Maidstone ME16 0DT			
Marden Bowls Club	Howland Road, Marden TN12 9DR			
Penenden Heath Bowls Club	Recreation Ground, Penenden Heath ME14 2DH			
Westborough Bowls Club	Cloudberry Close, London Road, Maidstone ME16 0LY			

10.3 Quality

10.3.1 The criteria assessed for indoor bowls halls

The quality of the indoor bowls hall was assessed by a non-technical visual inspection during a site visit. The criteria that were assessed were as follows:

- *The green:* The overall condition, lighting, spectator provision, equipment storage and fitness for purpose.
- *Changing facilities:* The capacity, condition and fitness for purpose.
- **Disability access:** The extent of full disabled access to the facility, including the provision of access ramps, dedicated changing, toilets and car parking.
- *Maintenance and cleanliness:* The quality of maintenance and cleanliness standards.
- General access: Car parking, signposting, external lighting and proximity to public transport.

10.3.2 The criteria assessed for outdoor bowls greens

The quality of outdoor bowls greens was assessed by a non-technical visual inspection during a site visit to all facilities. The criteria that were assessed were as follows:

- *The green:* The quality of the grass, flatness and regulation ditches.
- *Changing facilities:* The capacity, condition and fitness for purpose.
- **Disability access:** The extent of full disabled access to the facility, including the provision of access ramps, dedicated changing, toilets and car parking.
- General access: Parking, signage and proximity to public transport.

10.3.3 The basis of the ratings

The facilities were rated on a five-point scale, where 5 equates to 'very good' (highlighted in green below), 4 to 'good' (also highlighted in green below), 3 to 'average' (highlighted in yellow below), 2 to 'poor' (highlighted in red below) and 1 to 'very poor'.

10.3.4 Indoor bowls hall assessment

The ratings for the indoor bowls facility in Maidstone are shown in the table below.

Facility	Green	Changing	Disability	Maintenance	General	
			Access		access	
Mote Park Indoor Bowls Club	5	5	4	5	5	

10.3.5 Outdoor bowls greens assessment

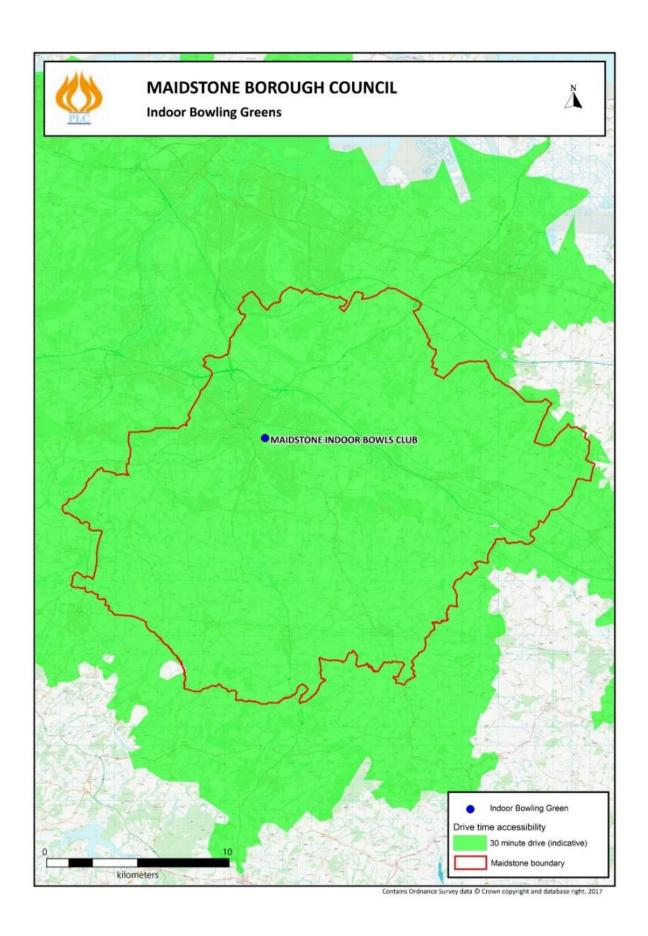
The ratings for the outdoor bowls greens in Maidstone are shown in the table below.

Facility	Green	Changing	Disability	General
			Access	access
Bearsted and Thurnham BC	5	5	4	5
Clare Park BC	3	4	4	5
Headcorn BC	5	4	4	5
Hunton BC	4	3	2	2
Kent Police BC	4	3	3	3
Lenham BC	4	5	4	4
Loose BC	4	4	4	5
Maidstone BC	4	4	4	5
Marden BC	4	3	3	3
Penenden Heath BC	4	4	3	4
Westborough BC	4	3	3	3

10.4 Accessibility

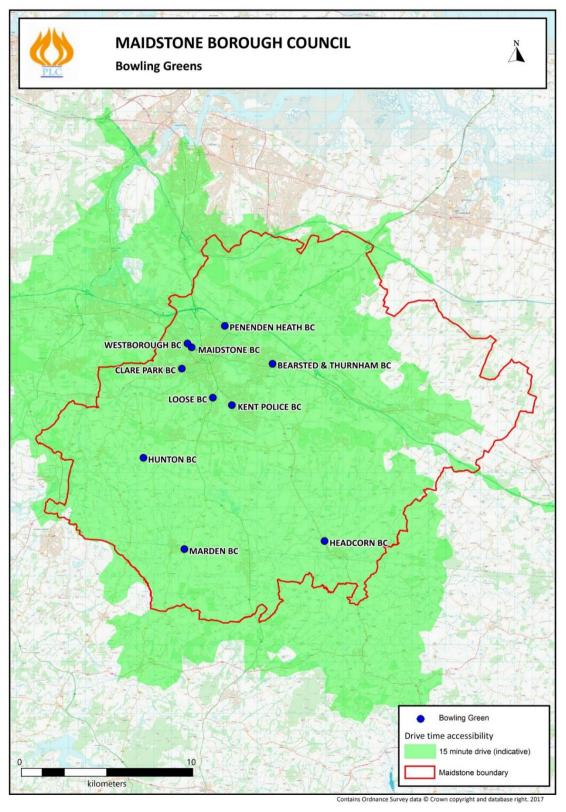
10.4.1 Indoor bowls hall

Based on Sport England research, the 'effective catchment' for indoor bowls facilities (defined as the time/distance travelled and the prevailing mode of transport used by up to 90% of facility users) is 30 minutes driving time. The map shows the location of the indoor bowls hall, with a 30-minute drivetime catchment:



10.4.2 Outdoor bowls greens

Based on Sport England research, the 'effective catchment' for outdoor bowls greens (defined as the time/distance travelled and the prevailing mode of transport used by up to 90% of facility users) is 15 minutes driving time. The map below shows the location of the outdoor bowls greens in Maidstone, with a 15-minute drivetime catchment:



Ploszajski Lynch Consulting Ltd.

Maidstone Borough Council Sports Facilities Strategy

10.5 Availability

10.5.1 Indoor bowls hall

The use of the facility is confined to members of Mote Park Indoor Bowls Club, although the club has an extensive programme of coaching and introductory sessions, including free open days.

10.5.2 Outdoor bowls greens

The table below identifies the basis of use of outdoor bowls greens in Maidstone:

Facility	Basis of use
Bearsted and Thurnham BC	Membership only
	Junior coaching provided
Clare Park BC	Membership only
Headcorn BC	Membership only
Hunton BC	Membership only
	Introductory sessions provided
Kent Police BC	Membership only
Lenham BC	Membership only
Loose BC	Membership only
	Introductory sessions provided
Maidstone BC	Membership only
Marden BC	Membership only
	Introductory sessions provided
Penenden Heath BC	Membership only
Westborough BC	Membership only

10.6 Key findings on supply

The key findings are as follows:

- There is one 8-rink indoor bowls hall and 11 outdoor bowls greens in Maidstone.
- The quality of facilities is generally good, with the only 'poor' elements being disabled and general access at Hunton Bowls Club.
- The whole population is within the 30-minute drivetime catchment of Mote Park Indoor Bowls Club.
- A small area in the east of the borough is more than 15-minutes' drive from the nearest outdoor bowls green.
- All facilities operate on a membership basis, although several clubs run weekly introductory coaching sessions to attract new members.

10.7 Current demand for bowls facilities

10.7.1 Expressed demand

- *Indoor bowls:* Mote Park IBC currently has 550 members. Sport England's *Indoor Bowls Guidance Note'* (2005) stipulates that full capacity is reached at 80 100 members per rink, so as an eight-rink facility, the indoor hall can accommodate 640 800 members. This suggests that expressed demand amounts to around 69% based on 100 members per rink.
- Outdoor bowls: Bowls participation has been in long-term decline and the national picture of falling demand is reflected in the Maidstone area, with Tovil Bowls Club closing in 2016 due to a shortage of members. Four clubs have made significant efforts to attract new participants, in particular juniors, with some success, but all local outdoor clubs have indicated that they have significant spare capacity.

10.7.2 Displaced demand

Displaced demand relates to users of bowls greens from within the study area which takes place outside of the area. There is no evidence of exported demand for indoor or outdoor bowls facilities from Maidstone.

10.7.3 Unmet demand

All clubs in the borough have indicated that they can accommodate new users/members, so facility capacity is not an issue. The whole borough population is within the catchment of the indoor facility, but a small area in the east of the borough is outside the 15-minute drivetime catchment of an outdoor green, so there is a limited amount unmet geographical demand.

10.8 Local sports participation priorities

There are no specific local sports participation priorities in Maidstone, other than a general policy commitment to promote health and well-being through increased levels of physical activity. As an activity appealing primarily to older age groups, bowls is likely to have some appeal to new and lapsed sports participants in an expanding proportion of the population.

10.9 Sport-specific priorities

The Bowls Development Alliance commented that Maidstone is not a development priority area for bowls and that none of the clubs in the borough has been prioritised for support through its Club Development Programme, but all are eligible for support through its Play Bowls package.

10.10 Future demand for bowls

10.10.1 Population growth

MBC's 'Strategic Housing Market Assessment' (2015) confirmed the objectively assessed housing need for the borough over the period 2011 to 2031 as 17,660 dwellings. Of these 8,335 have already been built or granted planning permission. This scale of development will increase the borough's population by 22,380 to 177,523 people by 2031. This will represent an increase of 14.4% over the 2011 census figure.

10.10.2 Participation rates

One factor in considering future sports participation rates is to track historical trends, as a guide to possible future developments. Sport England's 'Active People' survey has recorded adult (16+) weekly participation rates for bowls at national level on an annual basis since 2005. The results are tabulated below and show that participation has declined significantly over the past decade, with the number of regular (at least once a week) players falling by more than 98,000, from 309,800 in 2005 to 211,900 in 2016. The participation rates are detailed below:

2005/06	2007/08	2008/09	2009/10	2010/11	2011/12	2012/13	2013/14	2014/15	2015/16	% Change
2.21%	2.32%	2.10%	2.02%	1.54%	1.57%	1.73%	1.58%	1.33%	1.30%	-0.91%

10.10.3 Future projections

Sport England has developed the Sport Facility Calculator (SFC), to help to quantify how much additional demand for key community facilities like indoor bowls halls, will be generated by population increases. The SFC uses Sport England survey data on who uses facilities and applies this to the population profile of the local area. This builds up a profile of usage, which can be then applied to estimate how much demand any given population would generate. This demand is then converted into the quantity of facilities needed and expressed as rinks to define indoor bowls needs. Based upon this, the SFC calculates demand equivalent to an additional 1.58 indoor bowls rinks by 2031.

10.11 Key findings on demand

The key findings are as follows:

- Expressed demand for indoor and outdoor bowls in Maidstone has fallen in the past decade.
- Population growth of 14.4% in Maidstone by 2031 is likely increase demand for indoor and outdoor bowls green capacity by a similar amount, assuming static participation rates in the future.
- In terms of indoor bowls, the Sport Facility Calculator assesses that the extra demand is equivalent to 1.58 indoor rinks.

10.12 The balance between bowls supply and demand

Four criteria have been assessed to evaluate the balance between indoor and outdoor bowls green supply and demand in Maidstone:

- **Quantity:** Are there enough greens with sufficient capacity to meet needs now and in the future?
- Quality: Are the greens fit for purpose for the users now and in the future?
- **Accessibility:** Are the greens in the right physical location for the users now and in the future?

• **Availability:** Are the greens available for those who want to use them now and in the future?

10.13 Quantity

10.13.1 Current needs

Current indoor and outdoor bowls facilities in Maidstone are assessed to be at operating with significant spare capacity, based upon the following evaluation:

- **Used capacity:** All local clubs have indicated that there is significant spare capacity to attract additional members.
- Satisfied demand: There is no evidence of unmet demand in the borough.
- Changes in supply: There are no know planned changes to bowls green supply, although Lenham Bowls Club may be affected by housing development proposals in the area.

10.13.2 Future needs

Spare capacity at the existing indoor and outdoor bowls facilities should be able to accommodate all additional future demand, based upon the following evaluation:

- **Demand increases:** The borough's population is projected to increase by 22,380 to 177,523 people by 2031. This will represent an increase of 14.4% over the 2011 census figure.
- **Participation trends:** Local bowls participation rates have been projected to remain static until 2031.
- Additional indoor bowls needs: The Sport Facility Calculator assesses that the extra demand for indoor bowls is equivalent to 1.58 indoor rinks (accommodating 126 158 members) Existing spare capacity at Mote Park. IBC amounts to the equivalent of 2.5 rinks (or 250 members), so additional demand to 2031 can all be accommodated by the current facility.
- **Additional outdoor bowls needs:** There is sufficient spare capacity at existing bowls clubs to accommodate all additional demand to 2031 and this should add to the long-term viability of the current clubs.

10.14 Quality

10.14.1 Current quality

Disability and general access are rated as 'poor' at Hunton Bowls Club, but all other aspects of all other facilities are rated as at least 'average' quality.

10.14.2 Future quality

All providers will need to continue to invest in maintaining and improving their facilities, so if this process can be assisted with funding from developer contributions in the future, it seems reasonable to assume that local provision will continue to be upgraded regularly.

10.15 Accessibility

10.15.1 Current accessibility

The whole population is within the 30-minute drivetime catchment of Mote Park Indoor Bowls Club, but a small area in the east of the borough is more than 15-minutes' drive from the nearest outdoor bowls green.

10.15.2 Future accessibility

It is unlikely that new outdoor bowls greens will be provided in the areas outside the catchment of the current facilities.

10.16 Availability

10.16.1 Current availability

Sessions for non-members are run at four of the ten outdoor bowls clubs in the borough. Club membership fees are generally set at reasonable rates.

10.16.2 Future availability

It is reasonable to assume that a similar balance of arrangements for use by non-members will be offered in the future and if developer contribution funding is offered to enhance the facilities at club sites, it could be conditional on the provision of 'pay-and-play' access.

10.17 The options for securing additional bowls capacity

The options for securing existing and additional bowls capacity to meet current and future needs are as follows:

10.17.1 Protect

Protecting existing indoor and outdoor bowls facilities through the Local Plan will be key both to securing local provision by ensuring that planning policy supports the retention of existing facilities, unless the loss of a facility would involve its replacement with a facility of at least the equivalent size, quality and accessibility.

10.17.2 Provide

There is no identified strategic need to provide additional indoor or outdoor bowls facilities, although the indoor bowls position in particular should be regularly reviewed over the lifespan of the strategy.

10.17.3 Enhance

Enhancing existing bowls facility capacity by:

- Ensuring that the greens and ancillary facilities receive regular maintenance and improvements, funded by developer contributions where appropriate.
- Making the provision of access for non-members a condition of any developer contribution funding offered towards bowls facilities improvements.

10.18 Action Plan

10.18.1 Introduction

The tables below set out the action plan for indoor and outdoor bowls facilities to guide the implementation of the strategy. The capital cost estimates are based upon Sport England's Facility Costs - Second Quarter of 2018' (2018).

10.18.2 Key strategic actions

Issues	Action	Lead	Partners	Estimated costs	Priority
Protection of	Include a policy in the Local Plan	MBC	-	-	High
existing bowls	to protect all existing bowls				
facilities	facilities				
Funding for future	Include bowls facilities as 'relevant	MBC	-	-	High
bowls facilities	infrastructure' under CIL				
needs.	regulation 123.				

10.18.3 Site-specific actions

Site	Issues	Action	Lead	Partners	Estimated costs	Priority
Bearsted and Thurnham BC	No current issues	No action	-	-	-	-
Clare Park BC	No current issues	No action	-	-	-	-
Headcorn BC	No current issues	No action	-	-	-	-
Hunton BC	Poor quality disabled and general access	Improve disabled and general access	HBC	-	£5,000	Medium
Kent Police BC	No current issues	No action	-	-	-	-
Loose BC	No current issues	No action	-	-	-	-
Maidstone BC	No current issues	No action	-	-	-	-
Marden BC	No current issues	No action	-	-	-	-
Penenden Heath BC	No current issues	No action	-	-	-	-
Westborough BC	No current issues	No action	-	-	-	-

11 ATHLETICS TRACKS

Key findings:

- **Quantity:** There is one 8-lane synthetic athletics track in Maidstone. There is sufficient spare capacity at the existing track to cater for all additional demand to 2031.
- **Quality:** The quality of the facility is generally good, although general access to the track is rated as only 'average'.
- **Accessibility:** The whole population is within the 30-minute drivetime catchment of the track.
- Availability: The track is only accessible by Medway and Maidstone Athletics Club on a
 membership basis, although as a specialist facility type athletics tracks generally attract
 minimal casual usage.

11.1 Introduction

This section examines the provision of athletics tracks in Maidstone. Athletics tracks are defined as 400m synthetic surfaced tracks with full field events provision.

11.2 Quantity

The location and number of lanes at the athletics track with community use in Maidstone is as follows:

Facility	Address	Lanes
Sydney Wooderson Sports Centre	North Street, Sutton Valence ME17 3HN	8

11.3 Quality

11.3.1 The criteria assessed for athletics tracks

The quality of the athletics track was assessed by a non-technical visual inspection during a site visit. The criteria that were assessed were as follows:

- *The track:* The overall condition of the track surface, line markings, lighting, spectator provision, equipment storage and fitness for purpose.
- *Changing facilities:* The capacity, condition and fitness for purpose.
- **Disability access:** The extent of full disabled access to the facility, including the provision of dedicated changing, toilets and car parking.
- *Maintenance and cleanliness:* The quality of maintenance and cleanliness standards.

• General access: Car parking, signposting, external lighting and proximity to public transport.

11.3.2 The basis of the ratings

The facilities were rated on a five-point scale, where 5 equates to 'very good' (highlighted in green below), 4 to 'good' (also highlighted in green below), 3 to 'average' (highlighted in yellow below), 2 to 'poor' and 1 to 'very poor'.

11.3.3 Athletics track assessment

The ratings for the athletics track in Maidstone are shown in the table below.

Facility	Track	Changing	Disability	Maintenance	General
			Access		access
Sydney Wooderson Sports Centre	4	5	4	5	3

11.4 Accessibility

As a specialist facility, athletics tracks typically attract users from within a 30-minute drivetime catchment. The catchment of the track at the Sydney Wooderson Sports Centre covers the whole of the local population and the facility at Medway Park just to the north of the borough boundary is also used by the local club.

11.5 Availability

The track is not available to the general public on a 'pay-and-play' basis, but is hired by Medway and Maidstone Athletics Club for junior squad training sessions two evenings per week. There is no security of tenure for this arrangement. The Club's main base is at the Medway Park Track in Gillingham.

11.6 Key findings on supply

The key findings are as follows:

- There is one 8-lane synthetic athletics track in Maidstone.
- The quality of facility is generally good, although general access to the track is rated as only 'average'.
- The whole population is within the 30-minute drivetime catchment of the track.
- The track is only accessible by members of Medway and Maidstone Athletics Club, although as a specialist facility type athletics tracks generally attract minimal casual usage.

11.7 Current demand for athletics tracks

11.7.1 Expressed demand

Medway and Maidstone Athletics Club currently has 300 members and 300 members and runs teams at age groups from Young Athletes to veterans. As its name suggests, in addition to Maidstone residents it also serves athletics demand from the Medway area (Gillingham, Chatham, Rochester and Rainham). The club has currently closed its waiting list for prospective members aged 7 - 11 due to the high demand, although the key constraint is a shortage of coaches rather than a lack of facility capacity.

11.7.2 Displaced demand

Displaced demand relates to users of athletics tracks from within the study area which takes place outside of the area. With the local athletics club's main base being in Gillingham, all athletes from Maidstone make extensive use of the Medway Park track.

11.7.3 Unmet demand

There is significant unmet demand from 7 - 11 year olds, but no evidence of surplus demand from other age groups.

11.8 Local sports participation priorities

There are no specific local sports participation priorities in Maidstone, other than a general policy commitment to promote health and well-being through increased levels of physical activity. Track and field athletics is a specialist subset of activities, which whilst increasingly appealing to participants from the older age groups is still a relatively minority interest.

11.9 Sport-specific priorities

England Athletics has not identified Maidstone as a priority area for development. As per the UK Athletics *Facilities Strategy 2014 - 2019*' (2014), it believes that there are sufficient 400m tracks in the area to meet current and future needs.

11.10 Future demand for athletics

11.10.1 Population growth

MBC's 'Strategic Housing Market Assessment' (2015) confirmed the objectively assessed housing need for the borough over the period 2011 to 2031 as 17,660 dwellings. Of these 8,335 have already been built or granted planning permission. This scale of development will increase the borough's population by 22,380 to 177,523 people by 2031. This will represent an increase of 14.4% over the 2011 census figure.

11.10.2 Participation rates

One factor in considering future sports participation rates is to track historical trends, as a guide to possible future developments. Sport England's 'Active People' survey has recorded adult (16+) weekly participation rates for running (which includes track and field athletics) at national level on an annual basis since 2005. The results are tabulated below and show that participation has increased significantly over the past decade, with the number of regular (at least once a week) runners growing by 864,000. The participation rates are detailed below:

2005/06	2007/08	2008/09	2009/10	2010/11	2011/12	2012/13	2013/14	2014/15	2015/16	% Change
3.33%	3.89%	4.16%	4.45%	4.47%	4.72%	4.65%	4.96%	5.29%	5.37%	+2.04%

11.10.3 Future projections

Whilst demand for running in general is growing, this primarily involves recreational running on roads and footpaths, rather than participation in track and field athletics with its dependence on specialist track facilities, where participation has been broadly static. In relation to additional future demand for tracks, therefore, it seems reasonable to project needs based on the current participation rates.

11.11 Key findings on demand

The key findings are as follows:

- Expressed demand for athletics is relatively high in Maidstone, with unmet demand amongst 7 - 11 year olds that relates to a shortage of coaches rather than a lack of track capacity.
- Population growth of 14.4% in Maidstone by 2031 is likely increase demand for athletics track capacity by a similar amount, assuming static participation rates in the future.

11.12 The balance between athletics supply and demand

Four criteria have been assessed to evaluate the balance between athletics track supply and demand in Maidstone:

- **Quantity:** Are there enough tracks with sufficient capacity to meet needs now and in the future?
- Quality: Are the tracks fit for purpose for the users now and in the future?
- **Accessibility:** Are the tracks in the right physical location for the users now and in the future?
- **Availability:** Are the tracks available for those who want to use them now and in the future?

11.13 Quantity

11.13.1 Current needs

The current athletics track in Maidstone is assessed to be at operating with significant spare capacity, based upon the following evaluation:

- *Used capacity:* The track is used by Maidstone and Medway AC on two evenings per week only. This represents 25% of the available capacity in the peak period.
- **Satisfied demand:** Whilst there is unmet demand amongst the younger age groups, this is due to a lack of coaching capacity rather than a shortage of track capacity.
- Changes in supply: There are no know planned changes to athletics track supply, although the lack of secured community use at the Sydney Wooderson track means that access could, in theory, be withdrawn at any time.

11.13.2 Future needs

Spare capacity at the existing tracks in Sutton Valance and Gillingham should be able to accommodate all additional future demand, based upon the following evaluation:

- *Current spare capacity:* Current peak time spare capacity at the Sydney Wooderson track is 75%.
- **Demand increases:** The borough's population is projected to increase by 22,380 to 177,523 people by 2031. This will represent an increase of 14.4% over the 2011 census figure.
- **Participation trends:** Local athletics participation rates have been projected to remain static until 2031.

11.14 Quality

11.14.1 Current quality

The current quality of the track and ancillary facilities is good, although general access is only 'average'.

11.14.2 Future quality

Tracks need to be resurfaced regularly to Sutton Valance School will need to continue to invest in maintaining and improving the facilities.

11.15 Accessibility

11.15.1 Current accessibility

The whole population is within the 30-minute drivetime catchment Sydney Wooderson and Medway Park tracks.

11.15.2 Future accessibility

Assuming that both tracks remain operational and have community use, the whole population will continue to have access to an athletics track.

11.16 Availability

11.16.1 Current availability

The track is not available to the general public on a 'pay-and-play' basis, but is hired by Medway and Maidstone Athletics Club for junior squad training sessions two evenings per week. There is no security of tenure for this arrangement.

11.16.2 Future availability

Although there is no reason to suppose that community access will be withdrawn in the future, there is no guarantee at present that this will not happen. Efforts should be made to secure community access.

11.17 The options for securing athletics track capacity

The options for securing existing and additional athletics track capacity to meet current and future needs are as follows:

11.17.1 Protect

Protecting existing athletics tracks through the Local Plan will be key both to securing local provision by ensuring that planning policy supports the retention of existing facilities, unless the loss of a facility would involve its replacement with a facility of at least the equivalent size, quality and accessibility.

11.17.2 Provide

There is no identified strategic need to provide an additional track.

11.17.3 Enhance

Enhancing existing athletics track capacity by securing community use through a formal Community Use Agreement.

11.18 Action Plan

Issues	Action	Lead	Partners	Estimated costs	Priority
Protection of	Include a policy in the Local Plan	MBC	-	-	High
existing athletics	to protect the existing athletics				
tracks	track				
Securing	Pursue a formal Community Use	MBC	Sutton	-	High
community use of	Agreement with Sutton Valance		Valance		
the track	School		School		
Funding for future	Include athletics tracks as 'relevant	MBC	-	-	High
athletics needs	infrastructure' under CIL				
	regulation 123.				

12 POLICIES AND RECOMMENDATIONS

12.1 Introduction

This section contains policies and recommendations for the protection, enhancement and provision of sports facilities in Maidstone.

12.2 Policy context

The recommendations made in the context of the National Planning Policy Framework (NPPF) paragraph 74, which stipulates that existing sports facilities, should not be built upon unless:

- An assessment has taken place which has clearly shown the facility to be surplus to requirements, or;
- The loss resulting from the proposed development would be replaced by equivalent or better provision in terms of quantity and quality, in a suitable location, or;
- The development is for alternative sport and recreation provision, the needs for which clearly outweighs the loss.

12.3 Protect

12.3.1 Recommendation 1: Safeguarding existing provision

The Maidstone Sports Facilities Strategy comprises a robust and evidence-based assessment of current and future needs for sports facilities in the district. The Strategy has identified a need for all current facilities to be retained, on the basis of the specific identified roles that each can play in delivering the needs of sport in the borough both now and in the future. It is therefore recommended that existing planning policies continue to support the retention of all sites, based upon the evidence in the Sports Facilities Strategy.

12.3.2 Recommendation 2: Community access to education sports facilities

A significant proportion of some types of sports facility in Maidstone are located on school sites (in particular eight out of nine sports halls and the only athletics track in the borough). None of these facilities are subject to formal Community Use Agreements and external use could, therefore in theory be withdrawn at any time. Some education sports facilities have no community use at all at present, which does not optimise the use of public resources. Furthermore, the management arrangements for many school sports facilities with external use are not conducive to maximising that use. It is therefore recommended that:

- Efforts are made to secure formal Community Use Agreements at existing education sports facilities.
- Where appropriate, Community Use Agreements become a condition of planning consent at new education sports facilities, along with a design and specification that is consistent with maximising school and community use.

• Encourage schools with their community use management arrangements.

12.4 Enhance

12.4.1 Recommendation 3: Capacity improvements

Some of the current and future demand for sports facilities in Maidstone can be accommodated through enhancements to existing facilities. Improvements to playing surfaces to increase carrying capacity, provision of floodlights for some outdoor facilities, extended and reconfigured changing facilities to cater for simultaneous adult/junior and male/female usage will all facilitate extra usage at existing sites. It is recommended that the site-specific action plan in the Maidstone Sports Facilities Strategy be used as the basis for prioritising facilities enhancements that will help to alleviate the current identified and future projected deficits.

12.4.2 Recommendation 4: Developer contributions (enhancements)

Some of the additional demand arising from the proposed housing development in Maidstone, can be accommodated through enhancements to existing sports facilities. It is therefore recommended that:

- The site-specific action plan in the Maidstone Sports Facilities Strategy be used as the basis
 for determining facility enhancements that demonstrably relate to the scale and location of
 specific developments.
- An appropriate level of financial contributions should then be sought under Section 106 or CIL arrangements, using Sport England's Sports Facility Calculator tool as a guide, to cover the capital and revenue implications of the enhancements.
- To facilitate this, sports facilities should be listed as 'relevant infrastructure', under CIL Regulation 123 unless the Council considers it unlikely that CIL receipts would extend to delivering sports facilities projects, in which case they should be excluded and secured through planning obligations, having regard to the pooling restrictions.

12.5 Provide

12.5.1 Recommendation 5: Maidstone Leisure Centre

Maidstone Leisure Centre is the major community sports facility in the borough, of key strategic significance for swimming, but also 'pay-and-play' health and fitness provision. Bu 2031, the Centre will have reached the end of its planned lifespan. The current management contract with the Maidstone Leisure Trust expires in 2024, which will give the Council an important opportunity to review the scale and location of the facilities mix provided, to determine whether the current configuration is the most appropriate to deliver community leisure needs over the next few decades: It is therefore recommended that Maidstone Borough Council commissions a review of Maidstone Leisure Centre to examine whether:

- The current scale and configuration of swimming facilities is appropriate to current and future needs and if not, what alternatives should be provided.
- Other facilities should be considered for inclusion in a new or refurbished leisure centre.

- Provision of community sports facilities at the current site in the centre of the borough is
 the most appropriate way to meet current and future needs, compared with a more
 dispersed model of provision.
- The Council is the most appropriate provider of the facilities or whether other providers such as the education and/or commercial sectors could meet all identified needs.

12.5.2 Recommendation 6: Other new sports facilities

Whilst spare capacity in most types of sports facility can meet current and future needs to 2031, specific shortfalls identified in the Maidstone Sports Facilities Strategy by an evidence-based needs assessment, that would best be met through new provision include:

- The equivalent of 1.6 four-badminton court sized sports halls with full community access.
- The equivalent of one 25m x 4-lane pool with full community access.
- 187 health and fitness equipment stations.

It is recommended that Maidstone Borough Council should play an active role in encouraging the provision of these facilities, in conjunction with education providers and the commercial sector.

12.5.3 Recommendation 7: Developer contributions (new provision)

Some of the additional demand arising from the proposed housing development in Maidstone, can be accommodated through the provision of new sports facilities. It is therefore recommended that:

- The site-specific action plan in the Maidstone Sports Facilities Strategy be used as the basis for determining new facility provision that demonstrably relates to the scale and location of specific developments.
- An appropriate level of financial contributions should then be sought under Section 106 or CIL arrangements, using Sport England's Sports Facility Calculator tool as a guide, to cover the capital and revenue implications of providing the facilities.
- To facilitate this, sports facilities should be listed as 'relevant infrastructure', under CIL Regulation 123 unless the Council considers it unlikely that CIL receipts would extend to delivering sports facilities projects, in which case they should be excluded and secured through planning obligations, having regard to the pooling restrictions.

13 APPLYING AND REVIEWING THE STRATEGY

13.1 Introduction

This section identifies the applications of the Maidstone Sports Facilities Strategy (SFS) and the mechanisms for reviewing it to ensure that it remains robust and up-to-date.

13.2 Strategy applications

The success of the SFS will be determined by how it is used. While the use of the SFS should be led by the Maidstone Borough Council, its application and delivery should be the responsibility of the project steering group involving other key local stakeholders including Sport England, Kent Sport and the Maidstone Sports Trust. The SFS has a number of applications:

13.2.1 Sports development planning

The SFS can be applied to help:

- Highlight, justify and make the case for sports development activities with particular sports, groups and clubs and in particular areas.
- Identify current and future trends and changes in the demand for individual sports and how they are played.
- Inform the work, strategies and plans of sporting organisations active in the area.
- Advocate the need to work with specific educational establishments to secure community use of their site(s).
- Develop and/or enhance school club links by making the best use of school sites where they have spare capacity and are well located to meet demand.

13.2.2 Planning policy

The SFS can be applied to help:

- Develop new, and review the effectiveness of existing, local planning policy (e.g. Local and Neighbourhood Plans) in line with paragraph 73 of the National Planning Policy Framework (NPPF).
- The implementation of local planning policy to meet the needs of the community in line with paragraph 74 of the NPPF.

13.2.3 Planning applications

The SFS can be applied to help:

• Inform the development of planning applications which affect existing and/or proposed new sports facilities provision.

- Inform pre-application discussions to ensure any subsequent planning applications maximise their benefit to sport and are developed in line with national (e.g. NPPF paragraph 74) and local planning policy.
- Sports clubs and other organisations provide the strategic need for development proposals thereby potentially adding support to their application(s) and saving them resources in developing such evidence.
- Maidstone Borough Council to assess planning applications affecting existing and/or proposed new playing sports facilities provision in line with national (e.g. NPPF paragraph 74) and local planning policy.
- Sport England and other parties respond to relevant planning application consultations.

The SFS can also be applied to help Maidstone Borough Council to meet other relevant requirements of the NPPF including:

- Taking account of and supporting local strategies to improve health, social and cultural
 wellbeing for all, and deliver sufficient community and cultural facilities and services to meet
 local needs (NPPF paragraph 17 Core Planning Principles).
- Delivering the social, recreational, cultural facilities and services the community needs (NPPF paragraph 70).
- Planning positively for the development and infrastructure required in the area to meet the objectives, principles and policies of the framework (NPPF paragraph 157).
- Working with public health leads and health organisations to understand and take account
 of the health status and needs of the local population, including expected future changes,
 and any information about relevant barriers to improving health and well-being (NPPF
 paragraph 171).

13.2.4 Community Infrastructure Levy (CIL)

The SFS can be applied to help:

- Advocate the need for sports facilities provision to be taken into account when the local authority is developing and/or reviewing an approach to the CIL (Charging Schedule, including the Regulation 123 list and Infrastructure Delivery Plan) and the wider benefits of doing so (e.g. improving health and wellbeing).
- Provide prioritised infrastructure requirements for sports facilities provision including deliverable sport, area and site-specific projects with costings (where known).

13.2.5 Funding bids

The SFS can be applied to help:

- Provide the evidence base and strategic need to support funding bids by a range of parties to a variety of potential funding sources.
- Inform potential bidders of the likely strategic need for their project.

13.2.6 Facility and asset management

The SFS can be applied to help:

- Ensure a strategic approach is taken to the provision and management of sports facilities.
- Inform the current management, strategies and plans of sports facility providers e.g. local authorities (within the study area and neighbouring areas), leisure trusts and educational establishments.
- Share knowledge of how sites are managed and maintained, the lessons learnt and good practice.
- Highlight the potential of asset transfers and ensure any proposed are beneficial to all parties.
- Provide additional protection for particular sites over and above planning policy, for example through deeds of dedication.
- Resolve issues around security of tenure.

13.2.7 Public health

The SFS can be applied to help:

- Understand how the community currently participates in sport, the need for sports facilities and how this may evolve.
- Raise awareness of and tackle any barriers to people maintaining and increasing their participation.
- Highlight and address any inequalities of access to provision within the study area.
- Provide evidence to help support wider health and well-being initiatives.

13.2.8 Co-ordinating resources and investment

The SFS can be applied to help:

- Raise awareness of the current resources and investment (revenue and capital) going into the management, maintenance and improvement of sports facilities provision.
- Co-ordinate the current and any future resources and investment to ensure the maximum benefit to sport and that value for money is secured.

• Ensure the current and any future resources and investment are complimentary and do not result in their inefficient use.

13.2.9 Capital programmes

The SFS can be applied to help:

- Provide the evidence base to justify the protection and investment in sports facilities provision.
- Influence the development and implementation of relevant capital programmes (e.g. school refurbishment and new build programmes).

13.3 Monitoring delivery

A process should be put in place to ensure regular monitoring of how the recommendations and action plan are being delivered. This monitoring should be led by Maidstone Borough Council and supported by all members of, and reported back to, the steering group. Understanding and learning lessons from how the SFS has been applied should also form a key component of monitoring its delivery.

13.4 Keeping the strategy robust and up-to-date

Along with ensuring that the SFS is used and applied, a process should be put in place to keep it robust and up to date. This will expand the life of the SFS providing people with the confidence to continue to both use it and attach significant value and weight to its key findings and issues, along with its recommendations and actions.

Sport England advocates that the SFS should be reviewed regularly from the date it is formally signed off by the steering group. This will help to maintain the momentum and commitment built up when developing the SFS. Taking into account the time to develop the SFS this should also help to ensure that the original supply and demand information is no more than two years old without being reviewed.

The Sport England guidance advocates that reviews should highlight:

- How the delivery of the recommendations and action plan has progressed and any changes required to the priority afforded to each action (e.g. the priority of some may increase following the delivery of others).
- How the SFS has been applied and the lessons learnt.
- Any changes to particularly important facilities and/or sites in the area (e.g. the most used or high-quality sites for a particular sport) and other supply and demand information, what this may mean for the overall assessment work and the key findings and issues.
- Any development of a specific sport or particular format of a sport.
- Any new or emerging issues and opportunities.

Ploszajski Lynch Consulting Ltd.



Maidstone Borough Council Playing Pitch Strategy January 2019

CONTENTS

1	INTRODUCTION	1
2	THE LOCAL CONTEXT	4
3	STRATEGIC INFLUENCES	9
4	ASSESSING PITCH NEEDS	13
5	FOOTBALL NEEDS	17
6	CRICKET NEEDS	61
7	RUGBY UNION NEEDS	83
8	RUGBY LEAGUE NEEDS	98
9	HOCKEY NEEDS	111
10	AMERICAN FOOTBALL NEEDS	127
11	LACROSSE NEEDS	138
12	APPLYING AND REVIWING THE STRATEGY	147

1 INTRODUCTION

1.1 Introduction

Ploszajski Lynch Consulting Ltd. (PLC) was commissioned by Maidstone Borough Council (MBC) to produce a Playing Pitch Strategy (PPS) for the borough. This is part of a wider assessment of sport and leisure provision in the borough which also includes indoor and outdoor built leisure facilities.

1.2 Strategic drivers

The primary purpose of the PPS is to provide a strategic framework which ensures that the provision of outdoor playing pitches meets the local needs of existing and future residents within Maidstone Borough. Development in the Borough has brought an increase in sports provision which is able to meet some of the needs of the area. However future development is likely to put a strain on the sporting infrastructure of Maidstone. The PPS will help to secure and safeguard sport in Maidstone now and in the future.

1.3 The aim and objectives of the strategy

1.3.1 Aim

The aim of the PPS is to provide Maidstone Borough Council with an assessment of all relevant outdoor sport facilities in the Borough. This will provide a baseline for current and future supply and demand assessments and also set out a vision with a strategic approach to sport and recreation provision in the Borough in the short, medium and long term (to 2031).

The strategy will also establish the principles to help inform where future resources should be focussed to ensure that proposed provision of pitches and related facilities will meet future demand and reflect sustainable development objectives.

1.3.2 Objectives

The objectives of the PPS are to:

- Provide an evidence base for use in planning, investment and sports development decisions.
- Refer to, and be in general accordance with, relevant national (including the National Planning Policy Framework), regional, sub-regional and local policies and priorities.
- Provide a clear picture of existing supply, surpluses, deficit and anticipated future demand for pitches by sport and age bracket.
- Assess the current supply of playing pitches including private facilities, with insight into the
 quality of these facilities and services, identifying possible future supply, including broad
 location and opportunities for opening up private sites for community use.

- Make reference to provision of facilities immediately adjacent to the Borough to ensure a full picture of local provision is available.
- Identify ways to increase opportunities for participation in sport and physical activity.
- Consult with key established user groups such as local teams, the local Sport and Physical Activity Alliance, the governing bodies of the pitch sports (NGB's), schools and education establishments and local key partners to apply local feedback to contextualise the results.

1.4 The scope of the strategy

1.4.1 The sports

The sports included in the Strategy are:

- Football.
- Cricket.
- Rugby Union.
- Rugby League.
- Hockey.
- American Football.
- Lacrosse.

1.5 The study methodology

The methodology for the study follows the 'Playing Pitch Strategy Guidance' (2013) approach to playing pitch assessments, developed by Sport England. The process involves five stages and ten steps as follows:

- **Stage A** Prepare and tailor the approach (Step 1).
- Stage B Gather information on the supply of and demand for provision (Steps 2 and 3).
- Stage C Assess the supply and demand information and views (Steps 4, 5 and 6).
- **Stage D** Develop the strategy (Steps 7 and 8).
- Stage E Deliver the strategy and keep it robust and up-to-date (Steps 9 and 10).

1.6 Strategy format

The structure of the Strategy document is as follows:

- The local context.
- Strategic influences.
- Assessing playing pitch needs in Maidstone.
- Football needs.
- Cricket needs.
- Rugby needs.
- Hockey needs.
- American Football needs.
- Lacrosse needs.
- Strategy implementation.

2 THE LOCAL CONTEXT

2.1 Introduction

This section identifies the context within which playing pitch provision is made in Maidstone.

2.2 Background

Maidstone is the county town of Kent and occupies a central location in the county. It stands on the River Medway which links the town to the Thames estuary. The Borough of Maidstone is one of the most attractive areas in the country in which to live, work or to visit, lying between the North Downs and the Weald. The borough's easy access to both the attractions of rural Kent and of London means that Maidstone itself and the nearby towns and villages are highly desirable locations. Maidstone is at the centre of a good transport network with good rail and motorway access to London, the Channel ports and thence to Europe.

2.3 Population

The key population statistics are as follows:

2.3.1 Current population

Maidstone is the most populous of the Kent districts. The 2011 census measured the population as 155,143. 107,627 people live in the town of Maidstone, with the remainder located in surrounding villages. According to Kent County Council's *Business Intelligence Statistical Bulletin'* (2017) the population of the borough increased to 166,400 by the middle of 2016, an increase of 11,257 (7%).

2.3.2 Age structure

Maidstone has a relatively elderly age structure. The borough has a slightly lower proportion of people aged under 25 years (29.4%) compared with Kent as a whole (29.8%).

2.3.3 Ethnicity

Maidstone's population is comparatively ethnically homogeneous with 94% of residents classifying themselves as White. 3.2% classify themselves as Asian with 0.9% being Black African or Black Caribbean.

2.3.4 Population growth

MBC's 'Strategic Housing Market Assessment' (2015) confirmed the objectively assessed housing need for the borough over the period 2011 to 2031 as 17,660 dwellings. Of these 8,335 have already been built or granted planning permission. This scale of development will increase the borough's population by 22,380 to 177,523 people by 2031. This will represent an increase of 14.4% over the 2011 census figure.

2.4 Deprivation

According to the Government's 2015 Indices of Multiple Deprivation, Maidstone is a comparatively prosperous area. It ranks 206th out of 326 English local authorities in terms of overall deprivation. However, this overall rating does hide some local inequalities. Public Health England estimates that 4,100 children (14.3%) in the borough live in poverty.

2.5 Health

Local health indices are recorded in Public Health England's 'Health Profile for Maidstone' (2015). These show that in general the health of people in Maidstone is better than in England as a whole:

- Life expectancy at birth is higher than the national averages by 0.8 years for men and 0.5 years for women. However, there is a life expectancy gap of 5.4 years for men and 3.8 years for women between the most and least deprived parts of the Borough.
- 17.3% of year 6 children in Maidstone are obese, compared with a national average of 19.1%.
- Only 18.9% of adults in the Borough are obese, compared with a national average of 23%.

2.6 Active People Survey

Sport England's 'Active People' surveys 9 and 10 have identified the following key measures of adult (16+) participation in sport and physical activity in Maidstone:

2.6.1 Overall participation

Overall rates of regular adult participation in sport and physical activity (at least one session of 30 minutes of moderate intensity exercise per week) in Maidstone in 2015/16 were 39.3%, which is above the Kent average of 35.4% and above the 38.3% figure for the south-east as a whole.

2.6.2 Volunteering

The percentage of the population volunteering to support sport for at least one hour a week in Maidstone is 11.5% which is below both the south-east average of 13.6% and the national average of 12.6%.

2.6.3 Club membership

The percentage of the population belonging to a sports club in Maidstone is 26.9% higher than the south-east average of 24.5% and the national average of 22%

2.6.4 Coaching

The percentage of the Maidstone population receiving sports coaching in the last twelve months was 13.1% in 2015/16, below the south-east average of 18.1% and the England average of 15.6%.

2.6.5 Organised competition

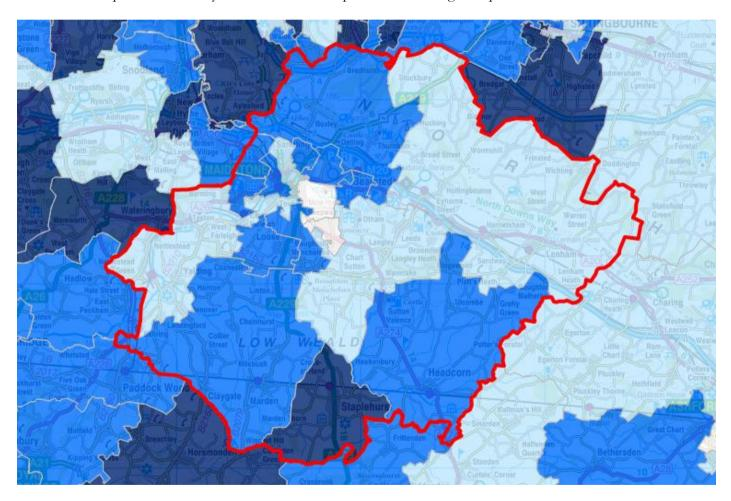
The percentage of the Maidstone population taking part in a sporting competition in the last twelve months was 16.1% in 2015/16, above the south-east figure of 15.6% and the national average of 13.3%.

2.6.6 Satisfaction

The percentage of adults who are very or fairly satisfied with sports provision in Maidstone in 2015/16 was 62.2%, below the south-east figure of 64.3% and in line with the England average of 62.2%.

2.6.7 Geographical variations

Whilst overall rates of participation in the borough are relatively high, there are large variations at Middle Super Output Area (MSOA) level, with two areas in the south of Maidstone town in the lowest quartile nationally and one around Staplehurst in the highest quartile.



2.7 'Active Lives' survey

In 2017, Sport England replaced the 'Active People' survey with the 'Active Lives' survey, which broadens the definition of engagement in sport and physical activity, with a greater focus on measuring inactivity. The definitions used in the survey are as follows:

- **Sport and physical activity:** This includes bouts of at least 10-minutes of moderate or higher intensity sports activities, walking and cycling for leisure or travel, fitness activities and dance.
- *Active:* The 'Active' population is defined as those doing at least 150 minutes of the above activities per week.
- *Fairly active:* The 'Fairly active' population is defined as those doing at between 30 and 149 minutes of the above activities per week.
- *Inactive:* The 'Inactive' population is defined as those doing at 30 minutes or less of the above activities per week.

The key data for Maidstone from the 2018 survey is set out below:

Area	Active	Fairly active	Inactive
Maidstone	60.7%	15.3%	24.0%
Kent	62.9%	13.3%	22.8%
South-East	65.2%	12.5%	22.3%
England	61.8%	12.5%	25.7%

2.8 The implications for pitch provision

The implications of the local context for pitch provision in Maidstone:

- A relatively elderly population: A relatively elderly age structure is typically associated with lower rates of participation in sport and physical activity, so this may reduce demand for the pitch sports in Maidstone.
- A predominantly white population: Physical activity participation rates amongst the white population are typically higher than for other ethnic groups. The low proportion of Maidstone residents from black and minority ethnic groups may contribute to the relatively levels of involvement in sport locally.
- **Population growth:** The borough's population is projected to increase by 22,380 people by 2031. This will create significant additional demand for the pitch sports.
- Overall sports participation rates: Based upon the 'Active People' survey data, general participation rates in sport and physical activity are higher than the respective county and regional averages. However, the more recent 'Active Lives' Survey suggests that rates have fallen back recently to lower than the wider geographical averages.

- Club membership, coaching and formal competitions: Involvement with formal sports structures like club-based activity and coaching in Maidstone are relatively high. This suggests that the pitch sports, which involve all of these elements, should be relatively popular locally.
- *Geographical variations in participation:* Analysis of participation rates at Middle Super Output Area level reveal significant differences between the urban and rural parts of the borough, which will impact upon demand patterns.

3 STRATEGIC INFLUENCES

3.1 Introduction

This section examines the influence of relevant policies and priorities on playing pitch provision in Maidstone, including the impact of national strategies.

3.2 Maidstone Council's Strategic Plan

The Council's work is guided by 'The Strategic Plan 2015-2020'. The 2017/8 refresh of the plan sets out the vision for the area 'that our residents live in decent homes, enjoy good health and a pleasant environment, with a successful economy that is supported by reliable transport networks'. The vision is being delivered through several Action Areas of which the most relevant to the PPS are:

- Keeping Maidstone Borough an attractive place for all.
- Securing a successful economy for Maidstone Borough.

These priorities are being delivered through several Action Areas of which the most relevant to the PPS are:

- Ensuring there are good leisure and cultural attractions.
- Encouraging the good health and wellbeing

Success in these areas will be measured by customer satisfaction with the council's leisure and cultural attractions and some, unspecified health indicators.

3.3 Maidstone Local Plan

The Local Plan sets out local planning policies and identifies how land is used, determining what will be built where. Adopted local plans provide the framework for development and must be positively prepared, justified, effective and consistent with national policy. The Maidstone Borough Local Plan was adopted in October 2017 and sets out the spatial vision for the future as supporting the wider vision of the borough:

- The council's vision for the borough is set out in the community strategy and the strategic plan (2015) and its 2017/18 update. The Maidstone Borough Local Plan is the spatial expression of the council's vision.
- The Plan sets out standards of provision for sports pitches at 1.6 hectares per 1,000 people in line with the national standard adopted by Fields in Trust. However, as identified in the review of Government planning policy below, local authorities are required to undertake a robust assessment of local needs based upon Sport England's *Playing Pitch Strategy Guidance*' (2013) which places less reliance on per capita standards and more upon a detailed site-specific assessment of the supply-demand balance.

3.4 Kent Health and Wellbeing Strategy

Maidstone Borough Council is a member of the West Kent CCG Health and Wellbeing Board. This board is responsible for delivery in that area of the wider 'Kent Joint Health and Wellbeing Strategy 2014-2017' (2014). The health vision as set out in the strategy is 'to improve health and wellbeing outcomes, deliver better coordinated quality care, improve the public's experience of integrated health and social care services, and ensure that the individual is involved and at the heart of everything we do'.

The strategy makes no mention of sport and physical activity is promoted only as a way of decreasing obesity. No specific targets for participation are set out.

3.5 The Government's Planning Policies

In July 2018, the Government published revisions to the *National Planning Policy Framework'* (2018), setting out its economic, environmental and social planning policies for England. Taken together, these policies articulate the Government's vision of sustainable development, which should be interpreted and applied locally to meet local aspirations. The policies of greatest relevance to pitch provision and retention are as follows:

- **Sustainable development:** 'The purpose of the planning system is to contribute to the achievement of sustainable development. Sustainable development means development that meets the needs of the present without compromising the ability of future generations to meet their own needs'.
- **Health and well-being:** 'Local planning authorities should work with public health leads and health organisations to understand and take account of the health status and needs of the local population, including expected future changes, and any information about relevant barriers to improving health and well-being'.
- Open space, sports and recreational facilities: 'Access to good quality opportunities for sport and recreation can make an important contribution to the health and well-being of communities. The planning system has a role in helping to create an environment where activities are made easier and public health can be improved. Planning policies should identify specific needs and quantitative or qualitative deficits or surpluses of sports and recreational facilities in the local area. The information gained from this assessment of needs and opportunities should be used to set locally derived standards for the provision of sports and recreational facilities'.
- Existing open space, sports and recreational buildings and land, including playing fields, should not be built on unless:
 - An assessment has been undertaken which has clearly shown the open space, buildings or land to be surplus to requirements; or
 - The need for and benefits of the development clearly outweigh the loss'.

The Government also issued *Planning Practice Guidance*' in 2014 and the following is of particular relevance to sports facilities and playing pitches:

- Open space, sport and recreation provision: 'Open space should be taken into account in planning for new development and considering proposals that may affect existing open space. It can provide health and recreation benefits to people living and working nearby'.
 - 'Authorities and developers may refer to Sport England's guidance on how to assess the need for sports and recreation facilities'.
 - Local planning authorities are required to consult Sport England in certain cases where development affects the use of land as playing fields. Where there is no requirement to consult, local planning authorities are advised to consult Sport England in cases where development might lead to loss of, or loss of use for sport, of any major sports facility, the creation of a site for one or more playing pitches, artificial lighting of a major outdoor sports facility or a residential development of 300 dwellings or more'.
- **Health and well-being:** 'Local planning authorities should ensure that health and wellbeing, and health infrastructure are considered in local and neighbourhood plans and in planning decision making'.
 - 'Development proposals should support strong, vibrant and healthy communities and help create healthy living environments which should, where possible, include making physical activity easy to do'.
 - 'Opportunities for healthy lifestyles must be considered (e.g. planning for an environment that supports people of all ages in making healthy choices, helps to promote active travel and physical activity and promotes high quality open spaces and opportunities for play, sport and recreation).

3.6 The Government's Sports Strategy

The Government's sports strategy 'Sporting Future: A New Strategy for an Active Nation' (2015) sets the context for a national policy shift. It contains the following material of relevance to pitch provision in Maidstone:

- The Strategy seeks to 'redefine what success looks like in sport' by concentrating on five key outcomes: physical wellbeing, crazy wellbeing, individual development, social and community development and economic development.
- The benefit of engaging those groups that typically do little or no activity is immense. Future funding will therefore focus on those people who tend not to take part in sport, including women and girls, disabled people, those in lower socio-economic groups and older people.

3.7 Sport England Strategy

Sport England's strategy 'Towards an Active Nation' (2016) contains a significant policy shift to encourage more currently inactive people to become active, with a relative move away from support for programmes aimed at existing participants. Elements of particular relevance to pitch provision in Maidstone are as follows:

- More money and resources will be focused on tackling inactivity because this is where the gains for the individual and for society are greatest.
- There will be greater investment in children and young people from the age of five to build positive attitudes to sport and activity as the foundations of an active life.
- Sport England will work with those parts of the sector that serve existing participants to help them identify ways in which they can become more sustainable and self-sufficient.

3.8 The implications for pitch provision

The implications of the key strategic influences on pitch provision in Maidstone are:

- *Maidstone Strategic Plan:* Encouraging the good health and well-being of Maidstone residents is a key action area. The key challenge for the pitch sports is to ensure that their 'offer' is sufficiently relevant and attractive to engage a wider participation base, including people who are currently inactive.
- *Maidstone Planning policy:* A robust, evidence-based assessment of playing pitch needs in the borough is required to inform planning policy, including the Local Plan review and this PPS will provide this.
- National sports policy shifts: The move in national sports policy towards prioritising new participants will create a challenge for the pitch sports to ensure that their 'offer' is sufficiently relevant and attractive to engage a wider participation base, including people who are currently inactive. Recent innovations such as walking and small-sided versions of the sports might prove more attractive than the more traditional models, but this will have implications for facilities needs in the future, because this type of activity does not need to be accommodated on formal grass pitches.

4 ASSESSING PLAYING PITCH NEEDS IN MAIDSTONE

4.1 Introduction

This section explains the basis upon which the current playing pitch needs in Maidstone have been identified, along with the approach for identifying the additional provision that will be needed as a result of population growth.

4.2 Assessing current needs

The methodology applied to assess the supply-demand balance for pitches and related facilities follows Sport England's recommended methodology, advocated in *Playing Pitch Strategy Guidance*' (2013). To assess whether the current provision is adequate to meet existing demand an understanding of the situation at all sites available to the community needs to be developed. This is achieved by providing a brief overview for each site, which comprises:

- A comparison between the carrying capacity of a site and how much demand currently takes place there. The carrying capacity of a site is defined as the amount of play it can regularly accommodate over an appropriate period of time without adversely affecting its quality and use. Demand is defined in terms of the number of 'match equivalent' sessions at each site.
- An indication of the extent to which pitches and related facilities are being used during their respective peak periods.
- The key issues with and views on the provision at a site and its use.
- The site overviews identify the extent to which pitches are
 - Being overplayed where use exceeds the carrying capacity.
 - Being played to the level the site can sustain where use matches the carrying capacity.
 - Potentially able to accommodate some additional play where use falls below the carrying capacity.

The situation at individual sites can then be aggregated to identify the position at a wider geographical area, to identify the potential for excess demand at some sites to be accommodated by excess supply at others in the locality. Other factors can also be assessed such as:

- Any demand being accommodated on sites with unsecured community access.
- The impact of latent or displaced demand.
- The situation at priority sites.

This analysis then enables an assessment to be made of the adequacy of existing pitch and related facility provision.

4.3 Assessing future needs

4.3.1 Assessment methodology

The methodology applied to assess the additional future needs for pitches and related facilities arising from population growth also involves the approach advocated in Sport England's PPS guidance, namely:

- Establishing projected population change.
- Analysing sports development proposals and participation trends.
- Considering existing deficiencies or spare capacity.
- Taking account of any forthcoming changes to facility supply.

4.3.2 Assessed demand parameters

Analysis of the above factors influencing the future supply and demand for playing pitches in the borough has led to the following conclusions, which are reflected in the subsequent assessment of future needs:

- **Population change:** MBC's 'Strategic Housing Market Assessment' (2015) confirmed the objectively assessed housing need for the borough over the period 2011 to 2031 as 17,660 dwellings. Of these 8,335 have already been built or granted planning permission. This scale of development will increase the borough's population by 22,380 to 177,523 people by 2031. This will represent an increase of 14.4% over the 2011 census figure.
- **Participation trends:** According to Sport England's 'Active People' survey, participation at a national level in all the pitch sports has remained static or fallen in the period since 2005, in some cases by quite significant margins. This means that future increases in participation in the pitch sports cannot be assumed based upon historic trends and have therefore not been factored in to projected needs.
- **Sports development initiatives:** A limited range of sports development initiatives is delivered in Maidstone involving the pitch sports. There are no firm proposals to expand or amend the current programmes and an increase in participation directly attributable to these activities has therefore not been factored in to projected future needs.
- **Changes in supply:** Any known proposed gains or losses in pitches and related facilities provision will influence the ability to accommodate the additional demand arising from the increased population and this has been included in the capacity assessments.

4.4 Delivering future needs

4.4.1 Process

To identify the most appropriate way to meet the additional pitch and related facilities needs arising from population growth, four sequential questions were addressed:

- **Existing deficiency or spare capacity:** To what extent do existing pitches and related facilities have any current shortfalls or any over-supply?
- Additional needs: What additional needs will arise from population growth?
- **Accommodating needs:** Which needs can be met in whole or part by spare capacity in existing pitches and related facilities and which will need to be met in whole or part by new provision?
- **Extra pitches:** What extra pitches and related facilities of each type are required to provide for the residual unmet demand?

4.4.2 Methodology

The methodology provides quantified answers to the above questions as follows:

- Current provision: The adequacy of current provision and any existing spare capacity was
 assessed using Sport England's approved methodology, adapted where appropriate to
 assess informal demand and facilities.
- **Additional needs:** Additional needs were calculated by identifying the existing Team Generation Rates in the borough, to identify the number of people that are currently required to form a team of various types in each of the pitch sports. These figures have then been applied to the projected population increases, to calculate the gross additional team and related pitch needs arising from an extra 22,380 people.
- **Net requirements:** The net requirement for additional provision was calculated by comparing the extra required capacity to the current spare capacity where appropriate, to identify the difference.
- **Location of provision:** The location of additional pitch and related facilities needs was established by comparing the respective levels of projected population growth in each part of the borough.

4.5 Sources of information

4.5.1 Consultation

Information was gathered from a wide range of consultees including:

- **Sport England:** Guidance on the assessment methodology.
- *Maidstone Borough Council:* Consultation with officers from Leisure, Planning and Grounds Maintenance on their respective areas of responsibility.
- **Neighbouring local authorities:** Information on their playing pitch assessments and the impact of any cross-border issues.
- **Kent Sport:** Information on local and wider strategic priorities.

- Governing bodies of sport: Information on local and wider strategic priorities and local supply and demand information.
- *Individual pitch sports clubs:* Information on playing pitch usage patterns, current and future needs and opinions on quality.
- **Parish Councils:** Information on the quantity and quality of pitches that they provide.
- **Schools:** Information on playing pitch needs and aspirations and attitudes towards community use.

4.6 The criteria assessed

4.6.1 Quantity

The number of pitches and related facilities was established and cross checked against other sources provided by local stakeholders and consultees.

4.6.2 Quality

The quality of playing pitches was assessed by visiting every pitch in the borough during the respective playing seasons and assessing quality criteria using the recognised non-technical visual assessment criteria. The ratings for each aspect of each pitch were checked and challenged via the clubs' survey and stakeholder consultation and amended where necessary.

4.6.3 Accessibility

The accessibility of pitches, in particular the extent of secured community use and pricing was assessed, to identify any barriers to use that might impact on the capacity of local provision.

4.6.4 Access

The geographical spread of each type of pitch was mapped, the extent of catchment coverage was then determined and any gaps established.

4.6.5 Strategic priority

The assessment of need and priorities for provision was identified by the governing bodies of the respective pitch sports.

4.6.6 Used capacity

The used capacity of existing pitches at each site was assessed using a bespoke supply-demand spreadsheet.

4.7 Summary

The approach outlined above has been applied in the following sections to identify the playing pitch needs of football, cricket, rugby union, rugby league, hockey, American football and lacrosse.

5 FOOTBALL NEEDS IN MAIDSTONE

5.1 Key stakeholders

The key stakeholders delivering football in Maidstone are:

- **Kent FA:** Ten of the football clubs in the borough affiliate to the Kent FA.
- *FA-affiliated clubs:* There are 41 FA-affiliated clubs in Maidstone, who collectively run 56 adult teams, 106 youth teams and 70 mini-soccer teams.
- *Pitch providers:* A range of organisations provide football pitches in the borough, in particular schools and parish councils.

5.2 Strategic context

5.2.1 Football Association

The Football Association's 'National Game Strategy for Participation and Development 2018 - 2021' has a number of targets with important implications for football and its facilities needs at grassroots level (see box below).

- Increase female youth participation by 11% by 2021.
- Retain and support the 129,000 male, female and disability teams.
- Increase the number of over 16's playing every week by over 200,000, by offering a variety of formats by 2021.
- Create 100 new '3G' football turf pitches and improve 2,000 grass pitches by 2021.
- Develop Football Hubs in major centres of population.
- Ensure that 50% of youth football and mini-soccer matches are played on '3G' pitches by 2021.

5.2.2 Neighbouring local authorities

Playing pitch strategies in neighbouring local authority areas identify cross-boundary issues:

Ashford

The Council is in the final stages of producing a new playing pitch strategy. Draft findings include:

- All latent demand can be met from within current provision.
- There will be a need to provide seven additional adult pitches, three youth 11v11, three youth 9v9, three mini-soccer 7v7 pitches and two mini soccer 5v5 pitches to meet the needs of anticipated population growth.
- One team from Ashford plays at Lenham School in Maidstone, but there is no evidence of any exported demand to Ashford.

Medway

The council has an adopted strategy dating from 2012 which it plans to revise in 2018. The strategy identified:

- No need for additional adult pitches or '3G' pitches.
- A shortage of up to 36 youth pitches and 11 mini-soccer pitches.
- There is no evidence of any imported football demand from Maidstone, nor any exported demand to Maidstone.

Swale

The council has an adopted playing pitch strategy dating from 2015. It identifies:

- A shortage of junior/mini football pitches, especially in the Sittingbourne area.
- This can be met through converting surplus senior pitches and increasing access to education sites that are not currently available for community use.
- There is no evidence of any imported football demand from Maidstone, nor any exported demand to Maidstone.

Tonbridge and Malling

The council will shortly be finalising a Pitch Strategy. Its most recent assessment states that:

- Football is 'favourably provided for'.
- However, there is a shortfall of 12 junior football pitches offset by a surplus of 9 adult football pitches.
- The council has plans to improve facilities at Tonbridge Racecourse and Tonbridge Farm pitch complexes.
- There is no evidence of any imported football demand from Maidstone, nor any exported demand to Maidstone.

Tunbridge Wells

The council is finalising a playing pitch strategy in 2018. However, there is no evidence of any imported football demand from Maidstone, nor any exported demand to Maidstone.

5.2.3 Implications of the strategic context

The implications of the strategic context for football in Maidstone are as follows:

- **Participation increases:** The FA's target increases in participation amongst the over 16s need to be set in the context of falling demand locally for adult league football.
- **'3G' pitches:** The increased dependence on '3G' football turf pitches for youth football and mini-soccer matches by 2019 will fit well in an area where there are good levels of provision of such pitches.
- Exported demand: There is no evidence of any imported football demand from Maidstone, nor any exported demand to Maidstone.

5.3 Football pitch demand in Maidstone

5.3.1 Expressed demand

The following football clubs and teams are affiliated to the Kent FA and are based in Maidstone. The information was supplied by the Kent FA through its 'Whole Game System' database, cross-referenced to the clubs' survey. Sites outside the borough are marked in italics.

A questionnaire survey of clubs affiliated to the Kent FA produced responses from 17 clubs, collectively representing 182 teams or 78.8% of the 231 affiliated teams in Maidstone. The following clubs responded:

- AFC Ashford Athletic
- Bearsted FC
- Coxheath and Farleigh FC
- Castle Colts FC
- Kent Police FC
- Lenham Wanderers FC
- Loose Lions FC
- Maidstone Athletic FC
- Maidstone Tempests FC
- Maidstone United FC
- Marden Minors FC
- MPE FC
- Staplehurst Monarchs United FC
- Staplehurst Monarchs Youth FC
- Vinters FC
- Whitehawks FC
- Yalding and Laddingford FC

Club	Match venue	Training venue	Adult	Youth	Youth	Mini	Mini
			teams	(11v11)	(9v9)	(7v7)	(5v5)
				teams	teams	teams	teams
AFC Ashford Athletic	Lenham School	Homelands Stadium	1	i	ı	ı	-
Barming Youth FC	Barming Primary School	Maplesden Noakes	-	7	5	5	4
	Barming Heath	School					
	Giddyhorn Recn. Ground						
	Gatland Recn. Ground						
	New Barming Pavilion						
Bearsted FC	Bearsted FC	Bearsted FC	1	8	4	3	-
	Bearsted Green	Bearsted Green					
	Chart Sutton Memorial PF	Lenham School					
Blue Eagles FC	Langley Recn. Ground	Langley Recn. Grd.	1	ı	ı	ı	-
Castle Colts FC	The Orchard Ground	The Orchard	-	1	7	3	5
	Allington Primary School	Ground					
		Allington Prim Sch					
Castle Wanderers FC	The Orchard Ground	The Orchard Grd.	-	1	-	1	2
	Allington Primary School						
Coxheath & Farleigh	Chart Sutton Memorial PF	The Orchard Grd.	1	2	2	2	1
	Beacon Playing Field	Cornwallis Academy					

Club	Match venue	Training venue		Youth (11v11)		<i>Mini</i> (7v7)	<i>Mini</i> (5v5)
			icaiiis	' '	` ′	teams	` ′
Coxheath Colts JFC	Beacon Playing Field	Cornwallis Academy	_	-	2	-	-
Cross Keys (Sunday)	KGV Playing Field, Loose	-	1	-	-	-	_
Headcorn FC	Headcorn Football Club	Headcorn FC	2	_	-	_	_
Headcorn Juniors FC	Headcorn Football Club	Headcorn FC	-	2	1	3	2
January and Januar	Ulcombe Recreation Ground						
Hunton FC	KGV Playing Field	-	1	-	-	-	-
Independent Maidstone	The Gallagher Stadium	-	1	-	-	-	-
Utd Supporters FC							
Kent County Squad	The Gallagher Stadium	The Gallagher Stad	1	-	-	-	-
Kings Park Rangers FC	Lenham School '3G'	-	1	-	-	-	-
Lenham Wanderers FC	William Pitt Field	William Pitt Field	2	4	2	-	-
	Lenham School	Lenham School					
Loose Lions FC	Molehill Copse Pr. School	Molehill Copse Pr.	-	4	1	2	1
	Leeds Playing Field	School					
	Sutton Valance Mem. Grd.						
Maidstone Inter FC	Langley Recreation Ground	Kings Hill Sp. Park	1	-	-	-	-
Maidstone Tempests FC	Mote Park	Strood Sp. Centre	1	-	-	-	-
Maidstone United FC	The Gallagher Stadium	The Gallagher Stad	6	-	-	-	-
Maidstone Utd Ladies &	Giddyhorn Recn Ground	The Gallagher	1	-	2	2	1
Girls	Cornwallis Academy	Stadium					
Maidstone Utd Raiders	The Gallagher Stadium	Bower Grove School	7	1	1	1	-
	Bower Grove School						
Maidstone Utd Youth	Oakwood Park School	Oakwood Park Sch	-	6	2	3	4
FC	The Gallagher Stadium	The Gallagher Stad					
Mangravet Utd FC	Sutton Valence Mem Ground	-	1		-	-	-
Marden FC	Marden Playing Field	-	2	-	-	-	-
Marden Minors FC	Pattenden Lane	Pattenden Lane	-	-	1	-	-
MPE FC	Madginford Primary School	-	-	2	2	3	4
	South Park						
	Mallards Way						
	Parkwood						
Park Royal (Maidstone)	Civil Service Sports Soc. Club	-	2	-	-	-	-
Parkwood Jupitors FC	Parkwood	-	1	-	-	-	-
Roseacre Raiders FC	Elizabeth Harvie Field	Valley Park School	-	1	5	1	3
	Parish Recreation Ground	Elizabeth Harvie					
	Roseacre Junior School	Field					
	South Borough Prim. Sch.	36 1 1 (20)	2		4	2	
Soccer Elite FA Ltd.	Maplesden Noakes '3G'	Maplesden '3G'	3	-	1	2	-
C. 11 . M. 1	T 1 '1 D1 ' D' 11	D d 1 CC D 11 1	2				
Staplehurst Monarchs United FC	Jubilee Playing Field	Putlands SC, Paddock	2	-	-	-	-
	T 1 1 DI : E: 11	Wood		6	4	2	1
Staplehurst Monarchs	Jubilee Playing Field	Putlands SC, Paddock			4	2	1
YFC Sutton Valance Athletic	Sutton Valance Mem. Grd.	Wood Sutton Valance M.G. 1					
				-	-	-	-
Sugar Loaves FC	Lance Memorial PF	Lance Memorial PF	1	-	ı	-	-
Vinters FC	Headcorn FC Valley Park School	Valley Park School	4	12	6	-	5
Walnut Wanderers FC	Oakwood Park School	Oakwood Park GS	1	-	-	-	

Club	Match venue	Training venue		Youth			
			teams	(11v11)	(9v9)	(7v7)	(5v5)
				teams	teams	teams	teams
Weavering AFC	Larkfield Recreation Ground	-	1	-	-	-	-
West Farleigh FC	Elmscroft Park	Elmscroft Park	3	-	-	-	-
Whitehawks FC	Lenham School 3G	Lenham 3G	2	-	-	-	-
	New Line Learning Academy						
Yalding & Laddingford	The Kintons	Mascalls Academy	2	1	-	2	2
TOTALS	-	-	55	58	48	35	35

The key demand issues are as follows:

- **Team numbers:** There are 54 adult men's teams, one adult women's team, 57 youth male (11v11) teams, one youth female (11v11) team, 38 youth male (9v9) teams, 10 youth female (9v9) teams, 35 mini-soccer (7v7) teams and 35 mini-soccer (5v5) teams that draw the majority of their membership from Maidstone.
- Women and girl's football: Football for women and girls is under-developed in Maidstone, with only one adult and one youth 11v11 team.
- *Club to team ratios:* On average, football clubs in Maidstone have 5.5 teams. This compares favourably with the national average of 3.3 teams per club, suggesting that clubs are better organised and more sustainable than elsewhere.
- Charter Standard Clubs: Of the 41 clubs in Maidstone 16 have achieved the FA's quality-assured Charter Standard status. This is 39% which compares with the national average of 27%. In terms of teams, 88.6% (156 out of 176) of youth and mini-soccer teams play within a Charter Standard club in Maidstone, compared with the national average of 81.1%. This means that the benefits of belonging to an accredited club with formalised safeguarding procedures and qualified coaches is enjoyed by the majority of youth and mini-soccer players in Maidstone.

5.3.2 Expressed demand trends

Adult football participation is falling across the country. 'Active People' shows that participation fell from 3.15 million adult players in 2010/11 to 2.66 million in 2015/16. This is reflected in Maidstone where there has been a decline in adult demand in recent years. For example:

- The Maidstone and District Football League, which was the grass-roots Saturday competition, reduced to 22 teams in two divisions in 2017 compared with six divisions of 12 to 14 teams at its height in the late 1980s. Following a fall to eight teams in 2018 the league folded and the remaining teams now play in the local Sunday league.
- Similarly, the Maidstone and Mid-Kent League which plays on a Sunday reduced from 72 teams in the early 1990s peak, to 32 teams in season 2016/17 and 29 teams in 2017/18.

Conversely, football participation amongst young people is strong across the country aided in part by the increase in participation by female players. Data from the FA and the survey returns from Maidstone clubs shows a strong and relatively stable position in the mini and youth leagues centred around Maidstone.

- The Maidstone Invicta Primary League (U7 to U11) has had a stable membership of around 220 mini-soccer teams in recent years.
- The Maidstone Boys Primary League (U12 to U15) increased from 112 to 119 teams at youth level over the last four years.
- The Maidstone Minor League (U16 and U18) has increased from 38 to 48 teams over the last four years.

5.3.3 Displaced demand

Displaced demand relates to play by teams or other users of playing pitches from within the study area which takes place outside of the area. Examination of the data on where Maidstone-based teams play their home games revealed that 19 teams having to travel outside of the borough to access pitches, mostly for training. However, 80% of respondents to the football clubs survey reported a difficulty in accessing local facilities, in particular youth and mini-soccer pitches. Only 58% of clubs reported that they always played at their preferred venue. Whilst there is no displaced demand at present, this position is likely to change in the longer term.

5.3.4 Unmet demand

Unmet demand takes a number of forms:

- Teams may have access to a pitch for matches but nowhere to train or vice versa.
- Pitches of a particular size or type may be unavailable to the community.
- The poor quality and consequent limited capacity of pitches in the area and/or a lack of provision and ancillary facilities which meet a certain standard of play/league requirement.

There is some evidence of unmet demand, although consultation with local clubs and pitch providers indicated that this has less to do with the quantity of provision than:

- **Site capacity:** Some larger clubs noted a lack of multi-pitch sites large enough to enable them to play at a single venue.
- Accessibility: Two central Maidstone clubs complained about having to travel to other
 parts of the borough to access pitches. Staplehurst Monarchs have to train on an allweather pitch outside the borough between October and April.
- **Changing facilities:** Poor or non-existent changing rooms and showers were cited by 29% of teams as being unacceptable.
- *Cleanliness:* 39% of teams complained about dog fouling and litter.
- **Affordability:** Several of the larger clubs indicated a lack of affordable training venues. Some floodlit sites at schools around the borough, but these are perceived to be expensive particularly as most schools prefer to block book facilities.

5.3.5 Latent demand

Whereas unmet demand is known to currently exist, latent demand is demand that evidence suggests may be generated from a population if they had access to more or better provision. The Kent FA believes that there is no clear evidence of latent demand for football in Maidstone.

5.4 Football pitch supply in Maidstone

5.4.1 Introduction

This section summarises the detail of football facilities supply in Maidstone, including:

- '3G' football turf pitches.
- Other artificial grass pitches used for football.
- Grass football pitches.

5.4.2 '3G' football turf pitches

The '3G' football turf pitches in Maidstone are detailed below. All the pitches are on the FA's '3G' Pitch Register and can be used for training and matches where competition rules allow.

Site	Address	Size	Year built
Lenham School	Ham Lane, Lenham ME17 2LL	105m x 65m	2010
The Gallagher Stadium	James Whatman Way, Maidstone ME14 1LQ	105m x 70m	2016
The Maplesden Noakes School	Buckland Road, Maidstone ME16 0TJ	100m x 60m	2008
Valley Park School	Huntsman Lane, Maidstone ME14 5DT	105m x 70m	2014
YMCA (Maidstone)	Melrose Close, Maidstone ME15 6BD	90m x 45m	2011

5.4.3 Other artificial turf pitches

The following pitches, whilst non-specialist football surfaces, have some football usage:

Site	Address	Surface	Size	Year built
Invicta Grammar School	Huntsman Lane, Maidstone ME14 5DS	Sand-filled	88m x 53m	2015
Maidstone Hockey Club	Armstrong Road, Maidstone ME15 6AX	Sand-dressed	97m x 60m	2011

5.4.4 Grass football pitches

Provision of grass pitches with regulation line markings and goalposts for organised football are as follows. Pitches shown in brackets are overmarked onto another pitch with resultant reductions in usage capacity. The dimensions of the pitches are as follows:

Pitch Type	Pitch length	Pitch width	Size including run-offs
Adult football	100m	64m	106m x 70m
Youth football	100m	64m	106m x 70m
Youth football (U15-U16)	91m	55m	97m x 61m
Youth football (U13-U14)	82m	50m	88m x 56m
Youth football (9v9)	73m	46m	79m x 52m
Mini-soccer (7v7)	55m	37m	61m x 43m
Mini-soccer (5v5)	37m	27m	43m x 33m

Available for community use and used:

Site Address		Adult 11v11	Youth 11v11	Youth 9v9	Mini 7v7	Mini 5v5
Allington Primary School	Hildenborough Cres, Maidstone ME16 0PG	-	11V11	1	2	1
Barming Heath	Heath Road, Barming ME16 9LQ	 	1	_		_
Barming Primary School	Belmont Close, Barming ME16 9DY	_	_	1	1	1
Beacon Playing Field	Linden Road, Coxheath ME17 4RA	_	1	1	1	1
Bearsted FC	Honey Lane, Bearsted ME15 8RG	1	-	2	1	_
Bearsted Green	Church Lane, Maidstone ME14 4EF		2		-	_
Bower Grove School	Font Lane, Maidstone ME16 8NL	-		-	1	
Chart Sutton Memorial PF	Wormlike Road, Chart Sutton ME17 3RS	1	-	-		_
Civil Service Sports & Social Club	·	1	-	-	-	_
1	Recreation Close, Maidstone ME14 5AZ		-	1	-	-
Cornwallis Academy	Hubbard Lane, Coxheath ME17 4HX	-	-	1	-	- 1
Elizabeth Harvie Field	Trapfield Close, Bearsted ME15 6TL	-	-	-	-	1
Elmscroft Park	Charlton Lane, Maidstone ME15 0PB	1	-	-	-	-
Gatland Recreation Ground	Fanta Lane, Maidstone ME16 8NL	-	1	1	-	-
Giddyhorn Recreation Ground	Poplar Grove, Maidstone ME16 0BY	-	-		1	2
Headcorn Football Club	Grigg Lane, Headcorn TN27 9LU	1	-	-	1	1
Jubilee Playing Field	Headcorn Road, Staplehurst TN12 0DS	1	1	1	1	1
King George V Playing Field	West Street, Hunton ME15 0RR	1	-	-	-	-
King George V Playing Field	Walnut Tree Avenue, Loose ME15 9RN	1	-	-	-	-
Lance Memorial Playing Field	Greenway Ct. Rd., Hollingbourne ME17 1QQ	1	-	-	-	-
Langley Recreation Ground	Horseshoes Lane, Langley ME17 3JY	1	-	-	-	-
Leeds Playing Field	Upper Street, Leeds ME17 1RU	-	1	-	-	-
Lenham School	Ham Lane, Lenham ME17 2LL	2	-	-	-	-
Madginford Primary School	Egremont Rd., Maidstone ME15 8LH	-	-	-	1	-
Maidstone Leisure Centre	Mote Park, Maidstone ME15 8NQ	2	-	-	-	-
Mallards Way	Murrain Drive, Maidstone ME15 8XJ	-	-	1	-	1
Marden Minors FC	Pattenden Lane, Marden TN12 9QJ	-	-	1	-	-
Marden Playing Field	Rookery Path, Marden TN12 9AZ	1	-	-	-	-
Molehill Copse Primary Academy	Hereford Rd., Maidstone ME15 7ND	-	-	1	1	1
New Barming Pavilion	Church Lane, Maidstone ME16 9HA	-	-	1	-	-
New Line Learning Academy	Boughton Lane, Loose, Maidstone ME15 9QL	2	-	-	-	-
Oakwood Park Grammar School	Oakwood Park, Maidstone ME16 8AH	1	-	-	-	-
Parish Recreation & Sports Field	Lenham Road, Kingswood ME17 1LX	1	-	-	-	-
Parkwood	Longshaw Road, Maidstone ME15 9JD	1	-	-	-	-
Roseacre Junior School	The Landway, Bearsted ME14 4BL	_	-	1	-	_
South Borough Primary School	Postley Rd., Maidstone ME15 6TL		-	1	-	_
South Park	Armstrong Rd., Maidstone ME15 6AZ		_	1	-	_
The Kintons	Vicarage Road, Yalding ME18 6DP		_	_	2	1
The Orchard Ground	Castle Road, Maidstone ME16 0PZ		1	2	-	_
Ulcombe Recreation Ground	The Street, Ulcombe ME17 1DX	1 -	1	_	_	_
Valley Park School	Huntsman Lane, Maidstone ME14 5DT		_	3	_	_
War Memorial Playing Field	North Street, Sutton Valance ME17 3HT		1	_	_	
William Pitt Field	Old Ham Lane, Lenham ME17 2LR	1 1	_	1	_	_
TOTALS	-	28	10	21	13	12
1011110	<u>-</u>	20	10	21	1.5	12

• Available for community use and not used:

Site	Address 1		Youth	Youth	Mini	Mini
			11v11	<i>9</i> _V <i>9</i>	7v7	5v5
Bearsted Woodland Trust	Church Lane, Bearsted ME14 4EE	-	-	-	1	-
Bell Wood Primary School	Brishing Lane, Bell Wood ME15 9 EZ	-	-	-	1	-
Boughton Monchelsea Rec. Grd.	Church St., Boughton Monchelsea ME17 4HN	-	1	-	1	-
Coxheath Primary School	Stockett Lane, Coxheath ME17 4PS	-	-	-	1	-
Coxheath Recreation Ground	Stockett Lane, Coxheath ME17 4PY	-	-	1	2	-
Headcorn Primary School	King's Road, Headcorn TN27 9QT	-	-	1	-	-
Kingswood Primary School	Cayser Drive, Kingswood ME17 3QF	-	-	-	1	-
Lenham Primary School	Ham Lane, Lenham ME17 2LL		-	-	1	-
Loose Primary School	Loose Road, Loose ME15 9UW	-	-	-	1	-
Kent Police HQ	Sutton Road, Maidstone ME15 9BZ	2	-	-	-	-
Maidstone Leisure Centre	Mote Park, Maidstone ME15 8NQ	-	-	2	1	-
Marden Playing Fields	Rookery Path, Marden TN12 9HL	1	-	-	-	-
Penenden Heath	Heath Rd., Maidstone ME14 2DA	1	-	-	-	-
Senacre Community Centre	Titchfield Road, Maidstone ME15 8FX	1	-	-	-	-
Senacre Wood School	Graveney Rd., Maidstone ME15 8QQ	-	-	-	1	-
South Park	Armstrong Rd., Maidstone ME15 6AZ		2	-	-	-
The Maplesden Noakes School	Great Buckland, Maidstone ME16 0TJ		-	-	-	-
TOTALS	-	10	3	4	11	0

• Not available for community use:

Site	Address A		Youth	Youth	Mini	Mini
		11v11	<i>11v11</i>	$9_{V}9$	7v7	5v5
Archbishop Courtenay Prim. Sch.	Eccleston Rd., Maidstone ME15 6QN	-	-	ı	1	-
St. Augustine Academy	Oakwood Park, Maidstone ME16 8AE	2	-	1	ı	-
St. John's Primary School,	Provender Way, Maidstone ME14 5TZ	-	-	ı	2	-
St. Simon Stock School	Oakwood Park, Maidstone ME16 0JP	-	2	1	-	-
Sandling Primary School	Ashburnham Rd., Maidstone ME14 2JG	-	-	1	1	-
Sutton Valance School	North St., Sutton Valance ME17 3NH	2	1	1	ı	-
Sutton Valence Prep. School	Chart Rd., Sutton Valance ME17 3RF	_	-	1	2	-
TOTALS	-	4	3	0	6	0

5.4.5 Artificial turf pitch quality

The quality of all '3G' football turf pitches in Maidstone was assessed from site visits by applying the Non-technical Visual Assessment criteria developed for use in conjunction with the *Playing Pitch Strategy Guidance*'. The assessment generates an overall 'score' by evaluating the playing surface, fencing, floodlighting, disability access and changing provision. The scores equate to ratings of 'Good' for 80% or more 'Standard' for 79% - 51% and 'Poor' for 50% or below:

• '3G' football turf pitches:

Site	Pitch	Changing
Lenham School	Standard	Standard
The Gallagher Stadium	Good	Good
The Maplesden Noakes School	Standard	Standard
Valley Park School	Standard	Standard
YMCA (Maidstone)	Standard	Standard

Artificial grass pitches:

Site	Pitch	Changing
Invicta Grammar School	Standard	Standard
Maidstone Hockey Club	Standard	Standard

5.4.6 Grass pitch quality

The quality of all formal grass football pitches in Maidstone was assessed from site visits during the playing season by applying the Non-technical Visual Assessment criteria developed by the FA for use in conjunction with the *Playing Pitch Strategy Guidance*'. The criteria assessed are as follows. A percentage score and associated ratings are generated as an overall measure of quality:

- The playing surface This includes grass cover, pitch dimensions, gradient, evenness, length of grass, drainage and evidence of any unauthorised use.
- The changing facilities This includes the availability of changing rooms, kitchen and/or bar, the interior and exterior appearance, showering and toilet provision, medical room, disability access and parking arrangements.
- **Grounds maintenance** This includes the frequency of grass cutting, seeding, aeration, sand-dressing, fertilising, weed killing and chain harrowing.

The ratings for each grass football pitch in Maidstone are below. The percentage scores generated equate to ratings of 'Good' for scores of 100% - 75% (highlighted in green below), 'Standard' for scores of 74.9% - 50% (highlighted in yellow below), 'Poor' for scores of 49.9% - 25% (highlighted in red below) and 'Unsuitable' below 25%:

Site	Pitches	Pitch	Changing	Comments
Allington Primary	Youth (9v9) pitch	Standard	-	A larger school site with no available
School	Mini (7v7) pitch 1	Standard		changing for community users.
	Mini (7v7) pitch 2	Standard		
	Mini (5v5) pitch	Standard		
Barming Heath	Youth (11v11) pitch	Standard	-	'Standard' quality pitch with no on-
				site changing.
Barming Primary School	Youth (9v9) pitch	Standard	-	A larger school site with no available
	Mini (7v7) pitch	Standard		changing for community users.
	Mini (5v5) pitch	Standard		
Beacon Playing Field	Youth (11v11) pitch	Standard	Good	'Standard' quality pitch with
	Youth (9v9) pitch	Standard		changing in the village hall.
	Mini (7v7) pitch	Standard		
	Mini (5v5) pitch			
Bearsted FC	Adult pitch	Good	Good	A high-quality, well-maintained
	Youth (9v9) pitch 1	Good		facility with a stadium pitch.
	Youth (9v9) pitch 2	Good		
	Mini (7v7) pitch	Good		
Bearsted Green	Youth (11v11) pitch 1	Standard	-	Pitches on cricket outfield. No
	Youth (11v11) pitch 2			changing facilities.

Site	Pitches	Pitch	Changing	Comments
Bower Grove School	Mini (7v7) pitch	Standard	-	'Standard' quality with no available
	, , ,			changing for community users.
Chart Sutton Memorial	Adult pitch	Poor	Poor	'Poor' standard rutted pitch with
Playing Field				rusty goalposts and 'poor' changing.
Civil Service Sports &	Adult pitch	Standard	Good	Pitch at the higher end of the
Social Club	-			'standard' rating. 'Good' changing.
Cornwallis Academy	Youth (9v9) pitch	Standard	Standard	'Standard' quality provision.
Elizabeth Harvie Field	Mini (5v5) pitch	Standard	Standard	'Standard' quality provision.
Elmscroft Park	Adult pitch	Standard	Standard	'Standard' quality pitch with remote
	-			changing facility.
Gatland Recreation	Youth (11v11) pitch	Poor	-	'Poor' quality pitches with no
Ground	Youth (9v9) pitch	Poor		changing
Giddyhorn Recreation	Youth (9v9) pitch	Standard	-	Key site for youth and mini play,
Ground	Mini (7v7) pitch	Standard		with 'standard' quality pitches and
	Mini (5v5) pitch 1	Standard		no changing facilities.
	Mini (5v5) pitch 2	Standard		
Headcorn Football Club	Adult pitch	Good	Good	'Good' quality pitches and changing
	Mini (7v7) pitch	Good		provision.
Jubilee Playing Field,	Adult pitch	Poor	Good	Football Foundation funded site
Staplehurst	Youth (11v11) pitch	Standard		with 'good' changing facilities, but
	Youth (9v9) pitch	Standard		one 'poor' quality adult pitch and
	Mini (7v7) pitch	Standard		other pitches at the lower end of
	Mini (5v5) pitch	Standard		'standard' quality.
King George V Playing	Adult pitch	Standard	Poor	'Poor' quality changing on a multi-
Field, Hunton				sport site (also cricket and bowls).
King George V Playing	Adult pitch	Standard	Standard	'Standard' quality provision, with
Field, Loose				some evidence of dog fouling.
Lance Memorial Playing	Adult pitch	Good	Good	'Good' quality, well maintained
Field, Hollingbourne				facilities.
Langley Recreation	Adult pitch	Standard	Standard	Pitch and changing at the higher end
Ground				of the 'standard' rating.
Leeds Playing Field	Youth (11v11) pitch	Standard	Standard	'Standard' quality provision.
Lenham School	Adult pitch 1	Standard	Good	'Hub Site' with a '3G' pitch and
	Adult pitch 2	Standard		'good' quality changing provision.
Madginford Primary	Mini (7v7) pitch	Standard	-	'Standard' quality with no available
School				changing for community users.
Maidstone Leisure Centre	Adult pitch 1	Standard	Good	'Standard' quality pitches, with
	Adult pitch 2	Standard		'good' quality changing in the
	Youth (9v9) pitch 1	Standard		Leisure Centre. Some car parking
	Youth (9v9) pitch 2	Standard		issues at peak times.
	Mini (7v7) pitch	Standard		
Mallards Way	Youth (9v9) pitch	Standard	-	'Poor' quality mini-pitch with no
	Mini (5v5) pitch	Poor		changing facilities. Poor road access.
Marden Playing Field	Adult pitch	Standard	Standard	'Standard' quality provision.
Marden Minors FC	Youth (9v9) pitch	Good	Poor	'Good' quality pitches with 'poor'
				quality portacabin changing.

Site	Pitches	Pitch	Changing	Comments
Molehill Copse Primary	Youth (9v9) pitch	Standard	-	'Standard' pitches with no available
Academy	Mini (7v7) pitch	Standard		changing for community users.
	Mini (5v5) pitch	Standard		
New Barming Pavilion	Youth (9v9) pitch	Standard	Good	'Standard' pitch with 'good' quality
				new changing facilities.
New Line Learning	Adult pitch	Standard	Standard	'Standard' quality provision.
Academy				
Oakwood Park Grammar	Adult pitch	Standard	Standard	Pitch at the higher end of 'standard'
School				quality.
Parkwood	Adult pitch	Standard	Standard	Site shared with a Rugby Club
Roseacre Junior School	Youth (9v9) pitch	Standard	-	'Standard' pitches with no available
				changing for community users.
South Park	Youth (9v9) pitch	Standard	-	Pitch at the lower end of 'standard'
	, , , 1			quality and no changing facilities.
The Kintons	Adult pitch 1	Standard	Poor	Pitches at the lower end of
	Adult pitch 2	Standard		'standard' quality, 'poor' quality
	Mini (7v7) pitch 1	Standard		changing in a cricket pavilion.
	Mini (7v7) pitch 2	Standard		
	Mini (5v5) pitch	Standard		
The Orchard Ground	Adult pitch	Standard	Standard	'Standard' quality provision, well
	Youth (11v11) pitch	Standard		managed by a Community
	Youth (9v9) pitch	Standard		Association.
Ulcombe Recreation	Youth (11v11) pitch	Standard	Standard	'Standard' quality pitch on a cricket
Ground				outfield.
Valley Park School	Adult pitch 1	Good	Standard	Key site for football with 'good'
	Adult pitch 2	Good		quality pitches and changing at the
	Adult pitch 3	Good		higher end of the 'standard' rating.
	Youth (9v9) pitch 1	Good		
	Youth (9v9) pitch 2	Good		
	Youth (9v9) pitch 3	Good		
War Memorial Playing	Adult pitch	Standard	Poor	'Standard' quality pitches with very
Field	Youth (11v11) pitch			'poor' changing facilities.
William Pitt Field	Adult pitch	Standard	Standard	'Standard' quality provision.
	Youth (9v9) pitch			

5.4.7 Summary of grass pitch quality

The number and percentage of pitches in each quality band is tabulated below. The summary shows that almost 16% of pitches are rated as 'good' quality, with fewer than 6% being assessed as 'poor' quality.

Pitch type	Good		Standard		Poor	
	Number	%	Number	%	Number	%
Adult 11v11	6	21.4%	20	71.4%	2	7.1%
Youth 11v11	0	0.0%	9	90.0%	1	10.0%
Youth 9v9	6	28.6%	14	66.7%	1	4.7%
Mini-soccer 7v7	2	15.4%	11	84.6%	0	0.0%
Mini-soccer 5v5	0	10.0%	11	91.7%	1	8.3%
TOTAL	14	<i>16.7%</i>	65	77.3%	5	6.0%

The number and percentage of pitches of each type that are served by 'poor' quality or no changing facilities is tabulated below. Whilst youth and mini players frequently do not use changing facilities even where they are provided, it is concerning that almost 40% of pitches are served by 'poor' quality changing facilities. The adverse impact on user experiences makes it more difficult to recruit and retain new players, particularly women and girls.

Pitch type	Number	%
Adult 11v11	5	17.9%
Youth 11v11	4	40.0%
Youth 9v9	8	38.1%
Mini-soccer 7v7	9	69.2%
Mini-soccer 5v5	7	63.6%
TOTAL	33	39.3%

5.4.8 Grass pitch maintenance

Grass football pitches in Maidstone are provided and maintained by a range of organisations including the borough council, parish councils, schools, community organisations and those football clubs who own or lease the grounds they use. As a result, the quality of pitch maintenance is highly variable across the borough ranging from high quality, well maintained pitches at Bearsted and Valley Park School through to the very poor pitch at Chart Sutton. There is a great deal of informal use of public pitches by dog walkers and joggers and by groups of friends for kickabouts. Also, damage is caused at some open sites by unauthorised activities such as bicycles and golf. Sport England Guidance in its publication *Natural Turf for Sport'* (2011), specified a need for a £5,000 to £10,500 per annum budget for undrained or pipe drained football pitches. This figure was increased in its *Protecting Playing Fields'* (2015) guidance, to £11,700 for an adult football pitch and £9,600 for a youth football pitch. Consultation with pitch providers indicates that current expenditure is typically in the range of £4,000 to £5,000 per pitch, with several sites relying on volunteer labour to maintain standards.

5.4.9 Pitch hire charges

• Grass pitches in Maidstone: Because there is a wide range of pitch providers hire charges vary across the borough. Prices also vary with regards to the size of pitch and the quality of changing. Prices for a single booking are higher than for bookings on 10 or more occasions as the latter is exempt from VAT. The table below gives examples of current pricing and show that hire charges for Maidstone Borough Council pitches are generally higher than those levied by schools and parish councils.

Pitch Provider	Pitch Size and Description	Price per Price per 10 or		Comments
		Match	more Matches	
Maidstone BC	Adult with Changing	£74.40	£64.80	Use of changing
Maidstone BC	Adult no changing	£57.60	£48	rooms is optional
Maidstone BC	Junior/Mini with Changing	£39.60	£35.80	and has a standard
Maidstone BC	Junior/Mini Pitch No Changing	£22.80	£19	charge of £16.80
Valley Park School	Adult	-	£49	Includes changing
Valley Park School	Junior	-	£19	Includes changing
Chart Sutton PC	Adult	-	£35	Includes changing
Marden PC	Adult	-	£50	Includes changing
Headcorn PC	Adult	£30	0 per month	Includes changing

• Grass pitches in neighbouring areas: For comparison, the table below provides information on charging in some neighbouring local authority areas. For ease of comparison the table refers to pitches with changing rooms and showers. The table shows that pitch hire costs in the borough of Maidstone are in line with the charges made in neighbouring areas, so there are no cost factors to encourage imported or exported demand.

Pitch Provider	Pitch Size &	Price per Match	Price per 10 or more	Comments
	Description		Matches	
Tunbridge Wells	Adult	£84	£70	All pitches have
Borough	Junior	£33.60	£28	changing
Council	Mini-soccer	£63.60	£53	
	Adult	£67	£67	No block booking
Swale Borough	Junior	£20	£20	reductions
Council	Mini	£15	£15	
	Adult	£73.50	£61.25	
Canterbury City	Junior 11 v 11	£27.60	£23	
Council	Youth 9 v 9	£27.60	£23	
	Mini-Soccer	£27.60	£23	
	Adult	£80	Block bookings only	
		, ,	available to teams in	
Medway Council	т '	C2F	local leagues. Charges	
	Junior	£35	to individual clubs are	
	Mini	£24.40	made by these leagues	

• *'3G' football turf pitches:* Hire charges for selected '3G' football turf pitches in Maidstone and neighbouring areas are tabulated below. The data shows that pitch hire costs in Maidstone are broadly in line with the charges made in neighbouring areas, so there are no cost factors to encourage imported or exported demand.

Pitch Provider	Pitch Size and	Price per Match	Price per 10 or more	Comments
	Description		Matches	
Maidstone United	Whole pitch	£265 + VAT	Not available	Stadium pitch
FC				Includes changing
Maidstone YMCA	One-third pitch	£46 per match	£40 per match	Peak time charges
Lenham School	Whole pitch	$\cancel{\cancel{L}}65 + VAT = \cancel{\cancel{L}}78$	£65 per match	Includes changing
		per match		
Tunbridge Wells	Whole pitch	£64.80 per hour =	£54 per hour = £108	Includes changing
Borough Council		£129.60 per match	per match	
Kings Hill Sports	Whole pitch	£75 per hour =	Not available	Costs for adult
Park, Tonbridge		£112.50 per match		team hire
Hayesbrook	Whole pitch	£80 per hour =	Not available	Includes changing
School, Tonbridge		£120 per match		

• Consultees' comments on pitch hire charges:

- In responding to the club survey 72% of clubs felt that their current pitches offer value for money. This leaves a sizeable minority of 28% who think that charges do not provide good value.

- Local leagues indicated that the cost of hiring facilities is a factor in the decline of club numbers
- Club consultees spoke of the difficulty in booking pitches at Mote Park through MBC's contractor Serco and the fact that booked pitches were not always available when teams arrived.
- School pitch bookings are often problematic for local clubs. Switchboards are not seen as user friendly and there is difficulty getting through to the person responsible for booking.

5.4.10 Ownership, management and security of access

The ownership, management and security of access of all football pitch sites in Maidstone with community use and used is detailed below:

Site	Ownership	Management	Security of access
Allington Primary School	Kent County Council	Allington Primary School	Unsecured
Barming Heath	Maidstone Borough Council	Maidstone Borough Council	Secured
Barming Primary School	Kent County Council	Barming Primary School	Unsecured
Beacon Playing Field	Coxheath Parish Council	Coxheath Parish Council	Secured
Bearsted FC	Otham Parish Council	Bearsted FC	Secured
Bearsted Green	Maidstone Borough Council	Bearsted Parish Council	Secured
Bower Grove School	Kent County Council	Bower Grove School	Unsecured
Chart Sutton Memorial Playing Field	Chart Sutton Parish Council	Chart Sutton Parish Council	Secured
Civil Service Sports & Social Club	Civil Service Sports & Social Club	Civil Service Sports & Social Club	Secured
Cornwallis Academy	Cornwallis Academy	Cornwallis Academy	Unsecured
Elizabeth Harvie Field	Bearsted Parish Council	Bearsted Parish Council	Secured
Elmscroft Park	Rookery Estates	Rookery Estates	Secured
Gatland Recreation Ground	Maidstone Borough Council	Maidstone Borough Council	Secured
Giddyhorn Recreation Ground	Maidstone Borough Council	Maidstone Borough Council	Secured
Headcorn Football Club	Headcorn Football Club	Headcorn Football Club	Secured
Jubilee Playing Field, Staplehurst	Staplehurst Parish Council	Trustees of Jubilee Field	Secured
King George V Playing Field, Hunton	Fields in Trust	Hunton Parish Council	Secured
King George V Playing Field, Loose	Fields in Trust	Loose Parish Council	Secured
Lance Memorial Playing Field, Hollingbourne	Hollingbourne Parish Council	Hollingbourne Parish Council	Secured
Langley Recreation Ground	Langley Parish Council	Langley Parish Council	Secured
Leeds Playing Field	Leeds Parish Council	Leeds Parish Council	Secured
Lenham School	Lenham School	Lenham School	Unsecured
Madginford Primary School	Kent County Council	Madginford Primary School	Unsecured
Maidstone Leisure Centre	Maidstone Borough Council	Serco	Secured
Mallards Way Playing Field	Maidstone Borough Council	Maidstone Borough Council	Secured

Site	Ownership	Management	Security of
Marden Minors FC	Marden Minors FC	Marden Minors FC	access Secured
	Marden Parish Council	Marden Parish Council	
Marden Playing Field			Unsecured
Molehill Copse Primary	Kent County Council	Molehill Copse Primary	Unsecured
Academy	D : D : 1 0 3	Academy	0 1
New Barming Pavilion	Barming Parish Council	Barming Parish Council	Secured
New Line Learning Academy	New Line Learning	New Line Learning	Unsecured
	Academy	Academy	
Oakwood Park Grammar	Oakwood Park Grammar	Oakwood Park Grammar	Unsecured
School	School	School	
Parish Recreation and Sports	Broomfield and Kingswood	Broomfield and Kingswood	Secured
Field	Parish Council	Parish Council	
Parkwood	Maidstone Borough Council	Maidstone Borough Council	Secured
Roseacre Primary School	Kent County Council	Roseacre Primary School	Unsecured
South Borough Primary School	Kent County Council	South Borough Primary	Unsecured
	•	School	
South Park	Maidstone Borough Council	Serco	Secured
The Gallagher Stadium	Maidstone United FC	Maidstone United FC	Secured
The Kintons	Yalding Parish Council	Yalding Parish Council	Secured
The Maplesden Noakes School	The Maplesden Noakes	The Maplesden Noakes	Secured
	School	School	
The Orchard Ground	Allington Community	Allington Community	Secured
	Association	Association	
Ulcombe Recreation Ground	Ulcombe Parish Council	Ulcombe Parish Council	Secured
Valley Park School	Valley Park School	Valley Park School	Unsecured
War Memorial Playing Field	Sutton Valance Parish	Sutton Valance Parish	Secured
	Council	Council	
William Pitt Field	Lenham Parish Council	Lenham Parish Council	Secured
YMCA Maidstone	YMCA Maidstone	YMCA Maidstone	Secured

Security of access for each type of football pitch in Maidstone is summarised below. It shows that just over two-thirds of football pitches have secured access:

Pitch type	Total pitches	Number secured	% secured
Full-sized '3G'	5	3	60.0%
Adult 11v11	28	19	67.9%
Youth 11v11	10	10	100.0%
Youth 9v9	21	12	57.1%
Mini-soccer 7v7	13	9	69.2%
Mini-soccer 5v5	12	8	66.7%
TOTAL	89	61	68.5%

5.4.11 The views of local stakeholders on pitch supply

Consultation with the FA's Regional Facilities and Investment Manager and the Kent FA's County Development Manager identified the following key issues in relation to Maidstone:

- '3G' football turf pitches: All '3G' pitches in Maidstone appear on the FA's National Register apart from the YMCA pitch and are therefore, available for competitive play. 3G pitches are perceived to be expensive to hire. The FA wishes providers to move to a 'Match Day' rate rather than an hourly hiring rate. Three Secondary Schools in Maidstone have invested in their own '3G' pitches which are let to local clubs, but there is no secured community use of the facilities.
- **Grass football pitches:** Maidstone is an active area for football with active Saturday and Sunday adult leagues and a thriving youth, junior and mini-soccer sector. Changes to the pitch requirements for the various age groups have generally been well implemented. The FA has concerns about falling standards of maintenance at local authority (borough and parish council) pitches. There are concerns about the inability of clubs to apply for funding due to a lack of tenure on their home sites

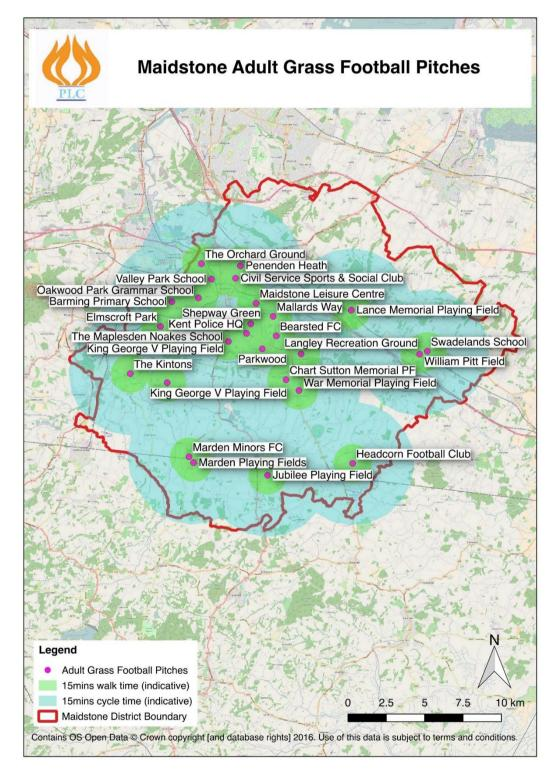
Consultation with FA-affiliated football clubs identified the following issues in relation to Maidstone:

- **Demand increases:** MPE FC stated that 'in general we are happy to use MBC pitches, but some of the private pitches we play away matches on are of a better quality. My concern is that as the number of teams in the league increases, this will put pressure on the availability of MBC pitches'.
- *'3G' pitch provision:* Vinters FC stated that 'there is a need for additional '3G' pitches. Maidstone BC's booking system does not work well'. Maidstone Tempest FC also stated that 'there needs to be more purpose-built facilities, including 3G pitches and more focus on the adult game. Everything is focused on youth football, which is good, but most men's teams now fold due to lack of players and funds and this is mainly because of the facilities'.
- **Borough Council pitches:** Maidstone Tempest FC commented that 'whilst we understand the challenges of operating and maintaining pitches, the overall standard is very poor. Pitches are generally not well taken care off, at least not for the price we are charged compared to privately owned pitches, which are much better maintained and cared for. However, the lack of available pitches elsewhere means many teams play at council-owned pitches and put up with it, so the council can charge what they want and leave the pitches as they are. There used to be many more pitches at Mote Park but there is now just 2 adult pitches, plus a few smaller pitches. We are grateful to the council for what they offer but it could be much improved'.
- **Pricing issues:** Marden Minors FC commented that 'the borough council gives the impression that they don't want football on their parks with poor up-keep and over-priced facilities if any'. Maidstone Athletic FC also commented that 'Maidstone's provision for local football has been in decline for years, to the extent that most teams in Maidstone now seek private hire rather than use the facilities that MBC provide. MBC do not maintain quality pitches, changing facilities or security to go with them, and charge way over the top for their use'.
- *Pitch shortages in Maidstone:* Bearsted FC stated that 'generally there are not sufficient facilities in Maidstone, hence we have to travel to places like Lenham and Kings Hill that provide training facilities equitable to cost'. Maidstone Athletic FC also commented that 'although we are essentially a Maidstone based club, we are currently having to travel to Lenham to play due to the poor standard of facilities in Maidstone'.

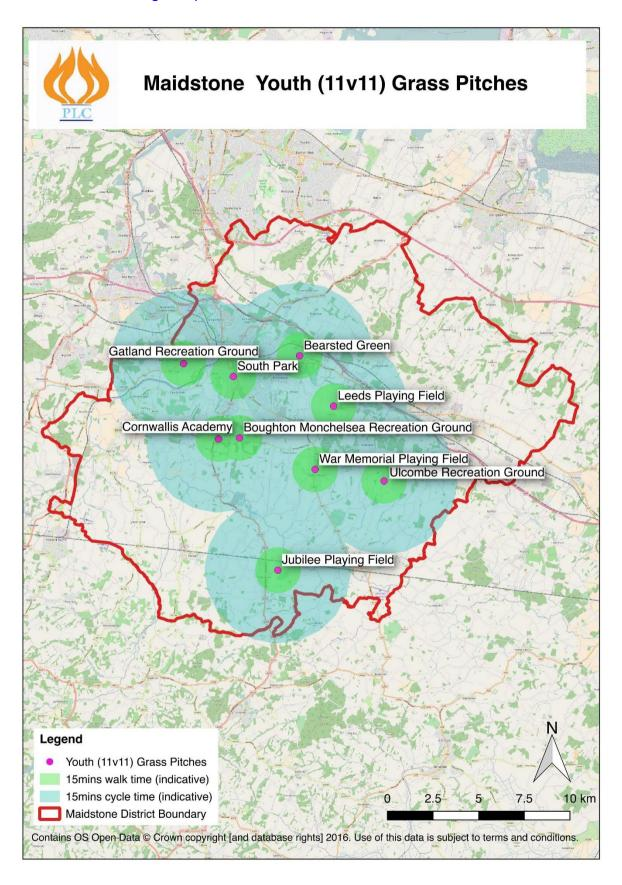
5.5 Geographical distribution

The geographical distribution of football in Maidstone is set out in the maps below. 15-minute walking and cycling time catchments have been marked to illustrate local level accessibility. The 15-minute driving time catchments are not marked, because for all pitch types there is comprehensive drivetime catchment coverage.

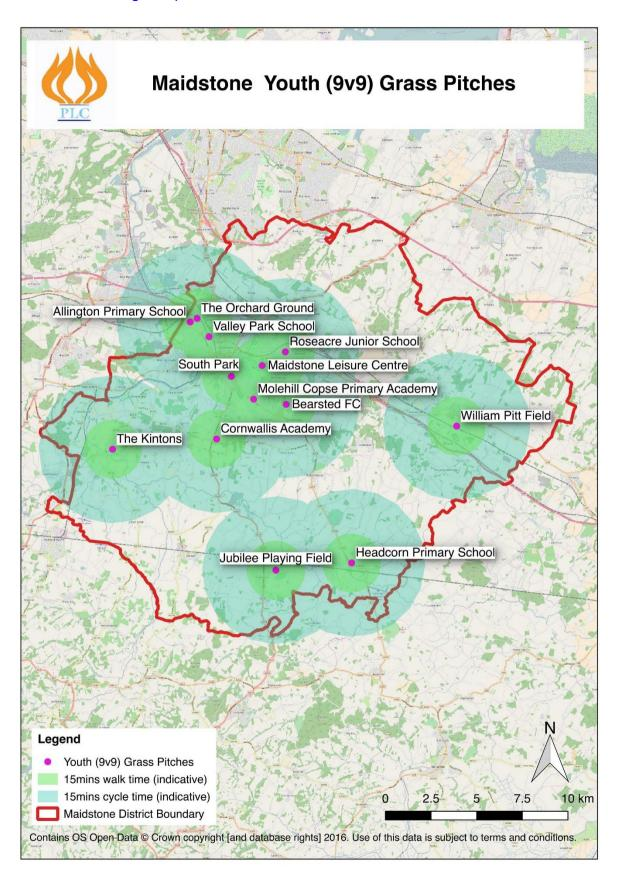
5.5.1 Adult grass pitches



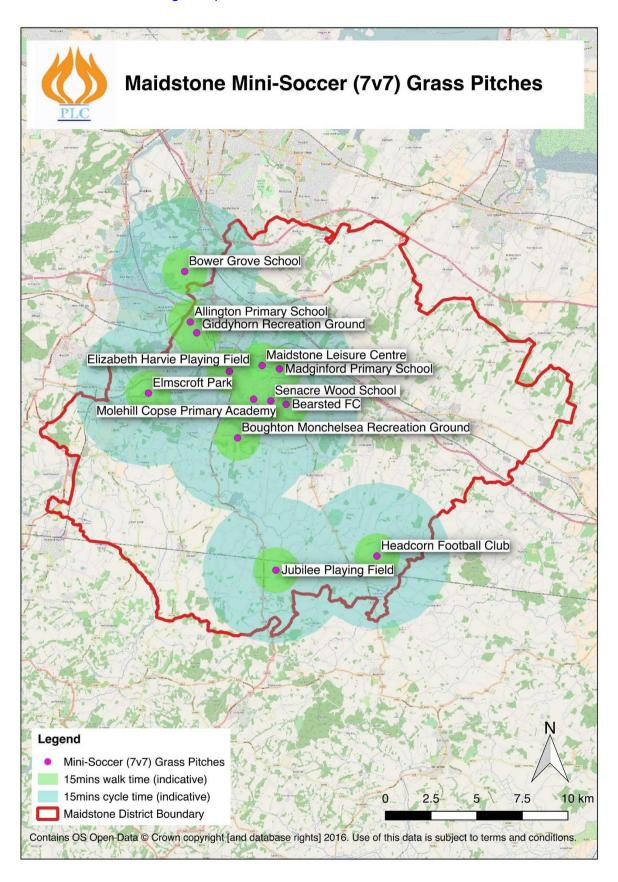
5.5.2 Youth 11v11 grass pitches



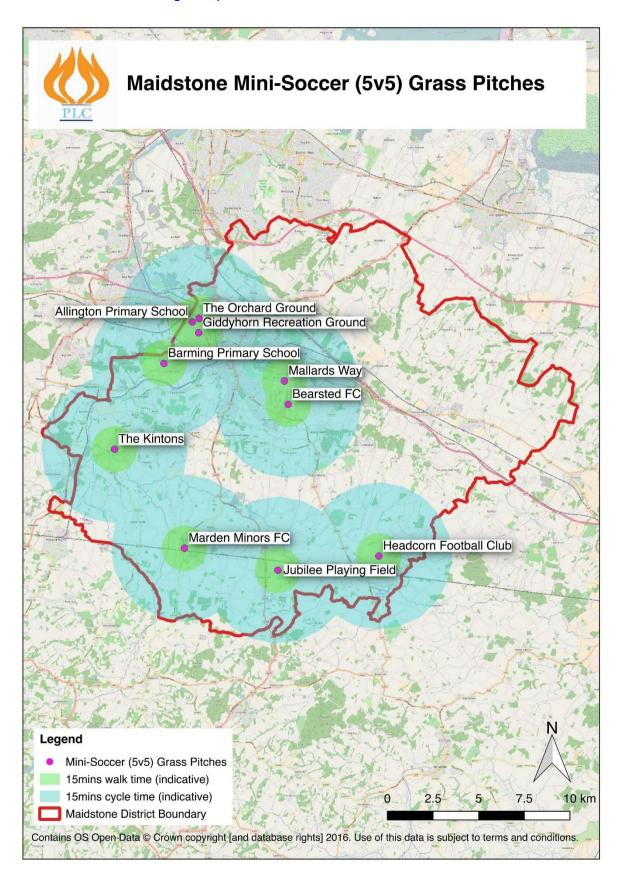
5.5.3 Youth 9v9 grass pitches

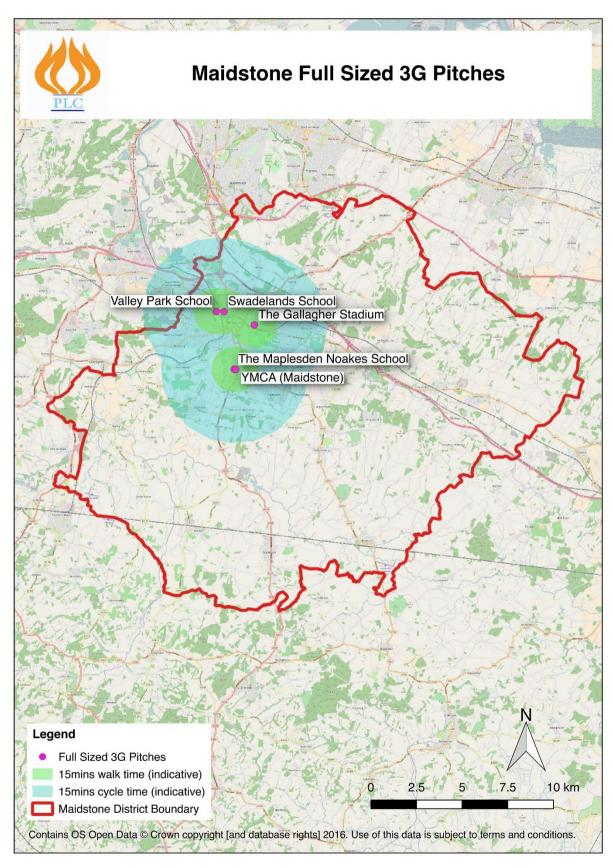


5.5.4 Mini-soccer 7v7 grass pitches



5.5.5 Mini-soccer 5v5 grass pitches





The key findings are as follows:

- Adult grass pitches: There is comprehensive geographical coverage of the borough.
- **Youth 11v11 grass pitches:** Areas to the south-west and north-east of the borough are the furthest from the nearest pitch, but all are within 15-minutes driving time.
- **Youth 9v9 grass pitches:** Areas to the south-west and north-east of the borough are the furthest from the nearest pitch, but all are within 15-minutes driving time.
- *Mini-soccer 7v7 grass pitches:* Areas to the south-west and east of the borough are the furthest from the nearest pitch, but all are within 15-minutes driving time.
- *Mini-soccer 5v5 grass pitches:* Areas to the east of the borough are the furthest from the nearest pitch, but all are within 15-minutes driving time.
- *Full-sized '3G' football turf pitches:* Provision is concentrated in and around Maidstone, but with road links focused on the town, nowhere within the borough is beyond 20-minutes driving time of the nearest pitch.

5.6 The implications for football in Maidstone

Analysis of local supply of football pitches in Maidstone indicates the following:

- Ten adult football, three youth (11v11), four youth (9v9) and 11 mini (7v7) pitches in the borough are currently available but unused, which suggests that there is some spare capacity.
- Whilst youth and mini players frequently do not use changing facilities even where they are provided, it is concerning that almost 40% of pitches are served by 'poor' quality or no changing facilities. The adverse impact on user experiences makes it more difficult to recruit and retain new players, particularly women and girls.
- Almost 16% of pitches are rated as 'good' quality, with fewer than 6% being assessed as 'poor' quality. Notwithstanding this, there is widespread user criticism of the poor quality of pitches owned by the Borough Council and some evidence that the levels of expenditure on grounds maintenance are below Sport England's recommended levels.
- Just under 70% of pitches have secured community access, but conversely more than 30% do not and as a result access could, in theory, be withdrawn at any time.

5.7 Assessment of current needs

5.7.1 Introduction

To assess whether the current supply of pitches is adequate to meet existing demand an understanding of the situation at all sites available to the community needs to be developed. This is achieved by providing a brief overview for each site, which comprises:

A comparison between the carrying capacity of a site with how much demand currently takes place there. The carrying capacity of a site is defined as the amount of play it can regularly accommodate without adversely affecting its quality and use. Demand is defined in terms of the number of 'match equivalent sessions' at each site.

• An indication of the extent to which pitches are being used during their peak periods.

The site overviews identify the extent to which pitches are:

- **Being overplayed:** Where use exceeds the carrying capacity (highlighted in red in the tables below).
- **Being played to the level the site can sustain:** Where use matches the carrying capacity (highlighted in yellow in the tables below).
- **Potentially able to accommodate some additional play:** Where use falls below the carrying capacity (highlighted in green in the tables below).

In line with FA guidance, the following assumptions have been made in relation to the number of weekly match equivalent sessions that can be accommodated by different quality pitches:

Pitch type	Good quality	Standard quality	Poor quality
Adult	3	2	1
Youth 11v11	4	2	1
Youth 9v9	4	2	1
Mini-soccer 7v7	6	4	2
Mini-soccer 5v5	6	4	2

5.7.2 Adult grass pitches

The supply demand balance is tabulated below. Spare capacity is highlighted by green shading, balanced usage levels are highlighted in yellow and sites that are overused are highlighted in red:

Site	Pitches	Users	Weekly	Weekly	Weekly	Peak	Peak	Peak
			capacity	demand	balance	capacity	demand	balance
Bearsted FC	1	Bearsted FC	3.0	3.0	Balanced	1.0	2.0	-1.0
Chart Sutton	1	Coxheath & Farleigh FC	1.0	1.0	Balanced	1.0	1.0	Balanced
Memorial PF		Bearsted FC						
Civil Service	1	Park Royal FC	2.0	1.0	+1.0	1.0	1.0	Balanced
Sports & Social								
Club								
Elmscroft Park	1	West Farleigh FC	2.0	3.0	-1.0	1.0	2.0	-1.0
Headcorn	1	Headcorn FC	3.0	3.0	Balanced	1.0	1.0	Balanced
Football Club		Vinters FC						
Jubilee Playing	1	Staplehurst Monarchs FC	1.0	1.0	Balanced	1.0	1.0	Balanced
Field		-						
King George V	1	Hunton FC	2.0	1.0	+1.0	1.0	1.0	Balanced
Playing Field,								
Hunton								

Site	Pitches	Users			Peak	Peak		
				demand		capacity		
King George V Playing Field, Loose	1	Cross Keys (Sunday) FC	2.0	1.0	+1.0	1.0	1.0	Balanced
Lance Memorial Playing Field	1	Sugar Loaves FC	3.0	1.0	+2.0	1.0	1.0	Balanced
Langley Recreation Ground	1	Blue Eagles FC Maidstone Inter FC	stone Inter FC		Balanced			
Lenham School	2	AFC Ashford Athletic Kings Park Rangers FC Lenham Wanderers FC Whitehawk FC School use	ngs Park Rangers FC nham Wanderers FC hitehawk FC		+1.0	2.0	2.0	Balanced
Maidstone Leisure Centre	2	Maidstone Tempests FC Weavering FC	4.0	2.0	+2.0	2.0	2.0	Balanced
Marden Playing Field	1	Marden FC	2.0	2.0	Balanced	1.0	1.0	Balanced
New Line Learning Academy	2	Whitehawk FC Academy use	4.0	3.5	+0.5	2.0	2.0	Balanced
Oakwood Park Grammar School	1	Walnut Wanderers Maidstone United YFC School use	2.0	2.0	Balanced	1.0	2.0	-1.0
Parish Recreation Ground	1	Roseacre Raiders FC	2.0	1.0	+1.0	1.0	1.0	Balanced
Parkwood	1	Parkwood Jupitors FC	2.0	1.0	+1.0	1.0	1.0	Balanced
The Kintons	2	Yalding & Laddingford FC	4.0	3.0	+1.0	2.0	1.0	+1.0
The Orchard Ground	1	Castle Wanderers FC	2.0	1.0	+1.0	1.0	1.0	Balanced
Valley Park School	3	Vinters FC School use	9.0	7.5	+1.5	3.0	3.0	Balanced
War Memorial Playing Field	1	Mangravet FC Maidstone Lacrosse Club	2.0	2.0	Balanced	1.0	1.0	Balanced
William Pitt Field	1	Lenham Wanderers FC	2.0	2.0	Balanced	1.0	1.0	Balanced
TOTALS	28	-	60.0	46.0	+14.0	+28.0	+30.0	-2.0

- Adult teams demand is supplemented by youth (11v11) teams using adult pitches at several sites.
- Peak time utilisation shows an overall deficit at three sites and is balanced at a further 19 sites. There is spare capacity at one site.
- The collective peak time deficit in the borough amounts to 2.0 match equivalent sessions.
- The peak time capacity calculation shows a deficit of 10.0 match equivalent sessions at sites with secured community access.

5.7.3 Youth 11v11 grass pitches

Site	Pitches	Users	Weekly capacity	Weekly demand	Weekly balance		Peak demand	Peak balance
Barming Heath	1	Barming Youth FC	2.0	2.0	Balanced		1.0	Balanced
Beacon Playing Field	1	Coxheath & Farleigh JFC	2.0	2.0	Balanced	1.0	1.0	Balanced
Bearsted Green	2	Bearsted FC	4.0	2.0	+2.0	2.0	1.0	+1.0
Gatland Recreation Ground	1	Barming Youth FC	1.0	3.5	-2.5	1.0	4.0	-3.0
Jubilee Playing Field	1	Staplehurst Monarchs FC	2.0	2.0	Balanced	1.0	2.0	-1.0
Leeds Recreation Ground	1	Loose Lions FC	2.0	3.0	-1.0	1.0	2.0	-1.0
The Orchard Ground	1	Castle Colts FC Castle Wanderers FC	2.0	2.0	Balanced	1.0	1.0	Balanced
Ulcombe Recreation Ground	1	Headcorn Juniors FC	2.0	2.0	Balanced	1.0	1.0	Balanced
War Memorial Playing Field	1	Loose Lions FC Lenham Wanderers FC	2.0	1.0	+1.0	1.0	1.0	Balanced
TOTALS	10	-	19.0	19.5	-0.5	10.0	14.0	-4.0

- Peak time utilisation shows an overall deficit at three sites and is balanced at a further five sites.
- There is spare capacity at one site.
- The collective peak time deficit in the borough to 4.0 match equivalent sessions.
- The collective peak time capacity calculation remains the same if the sites without secured community access is excluded.

5.7.4 Youth 9v9 grass pitches

Site	Pitches	Users	Weekly	2	Weekly	Peak	Peak	Peak
			capacity			capacity		
Allington	1	Castle Colts FC	2.0	2.0	Balanced	1.0	1.0	Balanced
Primary School		School use						
Barming	1	Barming Youth FC	2.0	2.0	Balanced	1.0	1.0	Balanced
Primary School								
Beacon Playing	1	Coxheath & Farleigh JFC	2.0	2.0	Balanced	1.0	2.0	-1.0
Field		Coxheath Colts						
Bearsted FC	2	Bearsted FC	12.0	6.0	+6.0	2.0	2.0	Balanced
Cornwallis	1	Maidstone Utd. Ladies FC	2.0	1.0	+1.0	1.0	1.0	Balanced
Academy								
Gatland	1	Barming Youth FC	1.0	1.0	Balanced	1.0	1.0	Balanced
Recreation								
Ground								
Jubilee Playing	1	Staplehurst Monarchs FC	2.0	3.0	-1.0	1.0	2.0	-1.0
Field								
Mallards Way	1	MPE FC	2.0	1.0	+1.0	1.0	1.0	Balanced
Marden	1	Marden Minors FC	4.0	2.0	+2.0	1.0	1.0	Balanced
Minors FC								
Molehill Copse	1	Loose Lions FC	2.0	2.0	Balanced	1.0	1.0	Balanced
Primary School		School use						
New Barming	1	Barming Youth FC	2.0	2.0	Balanced	1.0	1.0	Balanced
Pavilion								
Roseacre	1	Roseacre Raiders FC	2.0	2.0	Balanced	1.0	2.0	-1.0
Junior School		School use						
South Borough	1	Roseacre Raiders FC	2.0	2.0	Balanced	1.0	1.0	Balanced
Primary School		School use						
South Park	1	MPE FC	2.0	1.0	+1.0	1.0	1.0	Balanced
The Orchard	2	Castle Colts FC	4.0	4.0	Balanced	2.0	2.0	Balanced
Ground								
Valley Park	3	Vinters FC	12.0	10.0	+2.0	3.0	3.0	Balanced
School		School use						
William Pitt	1	Lenham Wanderers FC	2.0	2.0	Balanced	1.0	1.0	Balanced
Field								
TOTALS	21	-	57.0	45.0	+12.0	21.0	24.0	-3.0

- Peak time utilisation shows an overall deficit at three sites and is balanced at all other sites.
- There is no peak time spare capacity at any sites.
- The collective peak time deficit in the borough amounts to 3.0 match equivalent sessions.
- The collective peak time capacity calculation shows a deficit of 12.0 match equivalent sessions if the sites without secured community access are excluded.

5.7.5 Mini-soccer 7v7 grass pitches

Site	Pitches	Users	Weekly	Weekly	Weekly	Peak	Peak	Peak
			capacity	demand	balance	capacity	demand	balance
Allington	2	Castle Colts FC	8.0	6.0	+2.0	2.0	2.0	Balanced
Primary School		Castle Wanderers FC						
		School use						
Barming	1	Barming Youth FC	4.0	4.0	Balanced	1.0	3.0	-2.0
Primary School		School use						
Beacon Playing	1	Coxheath & Farleigh JFC	4.0	2.0	+2.0	1.0	1.0	Balanced
Field								
Bearsted FC	1	Bearsted FC	6.0	3.0	+3.0	1.0	2.0	-1.0
Bower Grove	1	Maidstone Utd. Juniors	4.0	3.0	+1.0	1.0	1.0	Balanced
School		School use						
Giddyhorn	1	Maidstone Utd. Ladies FC	4.0	2.0	+2.0	1.0	1.0	Balanced
Recreation								
Ground								
Headcorn	1	Headcorn Juniors FC	4.0	3.0	+1.0	1.0	2.0	-1.0
Football Club								
Jubilee Playing	1	Staplehurst Monarchs FC	4.0	2.0	+2.0	1.0	1.0	Balanced
Field		_						
Madgingford	1	MPE FC	4.0	3.0	+1.0	1.0	2.0	-1.0
Primary School		School use						
Molehill Copse	1	Loose Lions FC	4.0	3.0	+1.0	1.0	1.0	Balanced
Primary School		School use						
The Kintons	2	Yalding & Laddingford	8.0	2.0	+7.0	2.0	1.0	+1.0
		FC						
TOTALS	13	-	54.0	33.0	+21.0	13.0	17.0	-4.0

- Peak time utilisation shows an overall deficit at four sites, is balanced at six sites and a surplus at one site.
- The collective peak time deficit in the borough amounts to 4.0 match equivalent sessions.
- The collective peak time capacity calculation shows a deficit of 10.0 match equivalent sessions if the sites without secured community access are excluded.

5.7.6 Mini-soccer 5v5 grass pitches

Site	Pitches	Users	Weekly	Weekly	Weekly	Peak	Peak	Peak
			capacity	demand	balance	capacity	demand	balance
Allington	1	Castle Colts FC	4.0	6.0	-2.0	1.0	3.0	-2.0
Primary School		Castle Wanderers						
		School use						
Barming	1	Barming Youth FC	4.0	3.0	+1.0	1.0	1.0	Balanced
Primary School		School use						
Beacon Playing	1	Coxheath & Farleigh JFC	4.0	1.0	+3.0	1.0	1.0	Balanced
Field								
Elizabeth	1	Rosecare Raiders FC	4.0	4.0	Balanced	1.0	2.0	-1.0
Harvie Field								
Giddyhorn	2	Barming Youth FC	8.0	4.0	+4.0	2.0	2.0	Balanced
Recreation		Maidstone Utd. Ladies FC						
Ground								
Headcorn FC	1	Headcorn Juniors FC	6.0	2.0	+4.0	1.0	1.0	Balanced
Jubilee Playing	1	Staplehurst Monarchs FC	4.0	1.0	+3.0	1.0	1.0	Balanced
Field								
Mallards Way	1	MPE FC	2.0	4.0	-2.0	1.0	2.0	-1.0
Molehill Copse	1	Loose Lions FC	4.0	3.0	+1.0	1.0	1.0	Balanced
Primary School		School use						
The Kintons	1	Yalding & Laddingford	4.0	2.0	+2.0	1.0	1.0	Balanced
		FC						
Valley Park	1	Vinters FC	4.0	4.0	Balanced	1.0	2.0	-1.0
School								
TOTALS	12	-	48.0	34.0	+14.0	12.0	17.0	-5.0

The key findings are:

- Peak time utilisation shows an overall deficit at three sites and is balanced at all other sites.
- There is no spare capacity at any of the utilised sites.
- The collective peak time deficit in the borough amounts to 5.0 match equivalent sessions.
- The collective peak time capacity calculation shows a deficit of 9.0 match equivalent sessions if the sites without secured community access are excluded.

5.7.7 '3G' football turf pitches

The methodology for assessing the used capacity of full-sized artificial turf pitches is based upon their used capacity in the peak period:

Facility	Peak hours	Utilised peak hours	Peak utilisation rate
Lenham School	17.00 - 21.00 Mon - Fri	15	75%
The Gallagher Stadium	18.00 - 22.00 Mon - Fri	20	100%
The Maplesden Noakes School	17.00 - 21.30 Mon - Fri	18	80%
Valley Park School	18.00 - 21.00 Mon - Fri	12	80%
YMCA (Maidstone)	18.00 - 22.00 Mon - Fri	15	75%

- The Gallagher Stadium pitch is fully utilised in the peak period.
- There is limited spare peak time capacity the other four pitches, which collectively amounts to 17.5 hours per week (equivalent to 0.7 pitches), although this figure reduces to 5 hours per week (equivalent to 0.25 pitches) if the sites without secured community access are excluded.

Another way to assess '3G' pitch needs is to apply the FA's guide figure of one full-sized pitch per 38 teams. With 231 football teams in Maidstone at present, there is a requirement for 6.08 pitches the borough. Existing provision of five full-sized pitches should meet the needs of 190 teams. This creates an effective need for 1.08 full-sized '3G' pitches.

5.8 Assessment of future needs

5.8.1 Population growth

MBC's 'Strategic Housing Market Assessment' (2015) confirmed the objectively assessed housing need for the borough over the period 2011 to 2031 as 17,660 dwellings. Of these 8,335 have already been built or granted planning permission. This scale of development will increase the borough's population by 22,380 to 177,523 people by 2031. This will represent an increase of 14.4% over the 2011 census figure.

5.8.2 Potential changes in demand

Changes in demand for football in the in future can also be modelled on a trend-based projection. Three sets of data can help to inform this:

• 'Active People' survey: The national rates of football participation between 2005 and the present, as measured by the 'Active People' survey, are as follows:

2005/6	2007/8	2008/9	2009/10	2010/1	2011/2	2012/3	2013/4	2014/5	2015/6	% Change
4.97%	5.18%	5.08%	4.96%	4.98%	4.94%	4.25%	4.39%	4.34%	4.28%	-0.69%

- Local participation trends: The national trends are reflected in Maidstone where there has been a decline in adult football demand in recent years. For example, the Maidstone and District Football League, which was the grass-roots Saturday competition, had 22 teams in two divisions in 2017 compared with six divisions of 12 to 14 teams at its height in the late 1980s. Following a fall to eight teams in 2018 the league folded and the remaining teams now play in the local Sunday league.
- *FA strategic targets:* The FA's 'National Game Strategy 2018 2021' sets the following participation targets:
 - Retain and support the 129,000 male, female and disability teams.
 - Increase female youth participation by 11% by 2021.
 - Increase the number of over 16's playing every week by over 200,000, by offering a variety of formats by 2021.

Balancing past trends that identify falling demand against the target increases in participation suggests that projecting future need based in current demand patterns is a reasonable basis for forecasting.

5.8.3 Site-specific pressures

Maidstone Borough Council needs to identify sites upon which it can deliver its housing targets. Whilst planning policy offers protection to playing pitches, those sites that do not currently accommodate formal football activity may be vulnerable unless it can be proved that they are needed to accommodate existing or future shortfalls in supply or serve some other green space functions.

5.8.4 Potential changes in supply

Lenham is designated by Maidstone Borough Council as a broad location for a further 1,000 dwellings between now and 2031. A draft Neighbourhood Plan is currently out for consultation and it proposes that the William Pitt Field will be used for housing development. The Parish Council and Lenham Wanderers Football club are proposing a replacement facility to the east of the Village with two grass pitches and a '3G' pitch plus Clubhouse.

The Jubilee Fields Management Committee in Staplehurst is also considering the provision of a '3G' football turf pitch at its site, which already has a Football Foundation-funded clubhouse.

Additionally, there is no secured community use of most of the pitches on school sites and so access could, in theory, be withdrawn at any time. For most types of grass pitch, there is currently insufficient capacity at secured sites to cover this eventuality, apart from:

- *Adult pitches:* There would be a deficit of 10.0 match equivalent sessions per week if sites without secured community access are excluded.
- **Youth 11v11 pitches:** There would be a deficit of 4.0 match equivalent sessions per week if access to the pitch on a school site was lost.
- **Youth 9v9 pitches:** There would be a deficit of 12.0 match equivalent sessions per week if sites without secured community access are excluded.
- *Mini-soccer 7v7 pitches:* There would be a deficit of 10.0 match equivalent sessions per week if sites without secured community access are excluded.

To secure existing pitches to meet both current and future needs, a priority should be to negotiate secured community use agreements with as many schools as possible.

5.8.5 Existing spare capacity

Existing spare football pitch capacity in the peak period has been calculated in section 5.7 above and is as follows:

Pitch type	Match equivalent sessions	Pitch equivalents
Adult	2.0	1.0
Youth 11v11	-4.0	-2.0
Youth 9v9	-3.0	-1.5
Mini-soccer 7v7	-4.0	-1.0
Mini-soccer 5v5	-5.0	-1.25
'3G' football turf pitches	14 hours	0.7

5.8.6 Future grass pitch needs

Future formal grass pitch needs to 2031 are modelled below using 'Team Generation Rates' (TGRs), which identify how many people in a specified age group in the borough are required to generate one team. These are then applied to projected changes in population to identify the likely number of teams in the future.

Sport	Age	Current	Current	TGR	Population	Teams	Extra	Extra
	range	population	teams		2031	2031	teams	pitches
Adult male football	17-45	28,710	54	1: 532	32,844	62	8	4
Adult female football	17-45	29,280	1	1: 29,280	33,496	1	0	0
Boys youth 11v11 football	12-16	3,984	57	1:70	4,558	65	8	4
Girls youth 11v11 football	12-16	4,016	1	1: 4,016	4,594	1	0	0
Boys youth 9v9 football	10-11	1,594	38	1: 42	1,824	43	5	3
Girls youth 9v9 football	10-11	1,606	10	1: 161	1,837	11	1	1
Mini-soccer 7v7 (mixed)	8-9	4,039	35	1: 115	4,621	40	5	2
Mini-soccer 5v5 (mixed)	6-7	3,961	35	1: 113	4,531	40	5	2

5.8.7 Future '3G' pitch needs

Future '3G' pitch needs to 2031 are modelled below based upon the following:

- The existing number of FA-affiliated teams seeking access to '3G' pitches in Maidstone at present is 231. On the basis of the FA calculation of 38 teams equating to demand for one '3G' pitch, this creates current demand for 6.08 pitches.
- The projected number of teams seeking access to '3G' pitches in Maidstone in 2031 is 263. On the basis of the FA calculation of 38 teams equating to demand for one '3G' pitch, this creates future demand for 6.92 pitches.

5.9 Key findings and issues

5.9.1 What are the main characteristics of current supply and demand?

- **Demand trends:** There has been a long-term decline in adult football in the borough, mirroring wider national trends.
- **Women and Girls:** Women and girls football is significantly under-developed in Maidstone, with only one adult women's teams and one girl's youth 11v11 team. However, there are ten girl's youth 9v9 teams and girls are also well represented in mixed mini-soccer teams, so there appears to be an issue with participation drop-off in the older age groups.
- **Poor quality changing facilities:** Almost 40% of grass football pitches in Maidstone are served by poor quality or no changing facilities. The impact of this on user experiences may be one factor behind the poor rates of female participation.

- **Perception of poor quality grass pitches:** Although fewer than 7% of football pitches in the borough were assessed as 'poor' using the FA's pitch quality audit methodology, there is a widespread perception amongst local clubs that the problem is more widespread. This is probably due to the fact that that most borough council owned pitches are towards the lower end of the 'standard' quality rating, but several clubs are opting not to hire council pitches as a result. The pitches at Maidstone Leisure Centre are significantly underused for this reason.
- **Dependence on unsecured school pitches:** More than 30% of football pitches in the borough are on school sites with no secured community use, so access could in theory be rescinded at any time. The issue is particularly significant for '3G' pitches, where three of the five full-sized pitches are on unsecured education sites.
- **Perception of high pitch prices:** Several local clubs were critical of what they perceive to be high prices for pitch hire. Comparison with the charges in neighbouring areas reveals that pricing levels are comparable, so the perception of high prices perhaps relates more to the value for money in relation to what are frequently regarded as poor-quality pitches and changing facilities.

5.9.2 Is there enough accessible and secured community use to meet current demand?

- **Adult grass pitches:** There is a deficit of 10.0 weekly match equivalent sessions at the community-secured sites, which equates to 5.0 'standard' quality pitches. However, a further ten pitches available for community use are currently unused.
- **Youth 11v11 pitches:** There is a deficit of 4.0 weekly match equivalent sessions at the community-secured sites, which equates to 2.0 'standard' quality pitches.
- **Youth 9v9 pitches:** There is a deficit of 12.0 weekly match equivalent sessions at community-secured sites, which equates to around 6.0 'standard' quality pitches.
- *Mini-soccer 7v7 pitches:* There is a deficit of 10.0 weekly match equivalent sessions at community-secured sites, which equates to around 3.0 'standard' quality pitches.
- *Mini-soccer 5v5 pitches:* There is collective spare capacity of 9.0 weekly match equivalent sessions at the community-secured sites, which equates to 3.0 'standard' quality pitches.
- *'3G' football turf pitches:* At sites with secured community access, there is 35 hours of peak time use. Total current demand is for 66 hours of peak use per week, so if access to the pitches on education sites was to be withdrawn, there would be a shortfall of 31 hours of peak time usage per week.

5.9.3 Is the accessible provision of suitable quality and appropriately maintained?

- **Quality:** Pitch quality was rated 'poor' at only six out of 84 football pitches in the borough. However, quality is at the lower end of 'standard' at a further eight pitches, many of which are likely to fall into the 'poor' category in the future, without enhanced maintenance.
- Maintenance: Consultation with pitch providers indicates that current annual expenditure is typically in the range of £4,000 to £5,000 per pitch, with several sites relying on volunteer labour to maintain standards. These figures compare with Sport England's latest cost guidance of £11,700 per annum for an adult football pitch and £9,600 per annum for a youth football pitch.
- Fewer but better: Notwithstanding the above, a case can be made for concentrating grounds maintenance resources on fewer but better quality pitches, to provide a similar or better carrying capacity. The advantages of this approach would be that football hub sites could be developed, ideally based on the FA's model of focusing '3G' and good quality grass pitches at a limited number of sites to deliver a more sustainable operation.

5.9.4 What are the main characteristics of future supply and demand?

- **Population growth:** The borough's population is projected to increase by 22,380 to 177,523 people by 2031. This will represent an increase of 14.4% over the 2011 figure.
- **Changes in demand:** Balancing past trends that identify falling demand against the target increases in participation suggests that projecting future need based on current demand patterns is a reasonable basis for forecasting.
- Changes in supply: There are no known development threats to any existing pitch sites, including those that are currently disused. However, there is no secured community use of any of the pitches on school sites and so access could, in theory, be withdrawn at any time.
- **Existing spare capacity:** Apart from adult grass pitches, all the other pitch types have a current shortfall in provision.
- Future needs: Based on projected population growth, these have been assessed as follows:
 - Adult grass pitches: 4 additional pitches.
 - Youth 11v11 grass pitches: 4 additional pitches.
 - Youth 9v9 grass pitches: 4 additional pitches.
 - Mini-soccer 7v7 pitches: 2 additional pitches.
 - Mini-soccer 5v5 pitches: 2 additional pitches.
 - '3G' football turf pitches: 0.84 additional pitches.

5.9.5 Is there enough accessible and secured provision to meet future demand?

The situation at community accessible pitches in the borough is summarised below. Match equivalent sessions have been converted into pitch requirements:

Pitch type	Current Secured pitches	Current secured Peak spare pitch capacity	Current Peak needs	Extra peak by 2031	Total peak by 2031	Additional Extra secured pitch needs
Adult football	21	-1.0	30	4	34	15
Youth 11v11	10	-2.0	12	4	16	8
Youth 9v9	12	-6.0	18	4	22	11
Mini 7v7	9	-3.0	11	2	13	4
Mini 5v5	8	-3.0	11	2	13	5
'3G'	5	-0.52	5.52	0.84	6.36	1.36

5.10 Scenario Testing

5.10.1 Introduction

Based upon the key findings and issues identified above, a number of scenarios have been examined, to identify the optimum approach to addressing needs.

5.10.2 Scenario 1: Re-instating un-used and disused pitches

- Rationale: There are 10 un-used or disused adult football pitches (with collective weekly capacity of 20.0 match equivalent sessions), three youth 11v11 pitches (with collective weekly capacity of 6.0 match equivalent sessions), four youth 9v9 pitches (with collective weekly capacity of 8.0 match equivalent sessions) and 11 mini 7v7 pitches (with collective weekly capacity of 22.0 match equivalent sessions). It would therefore make sense to resume use and/or reinstate these pitches to meet additional future demand, rather than making entirely new provision.
- *Advantages:* The advantages of this scenario are as follows:
 - Most pitches were used until recently, so could be reinstated at relatively low cost.
 - Eight of the have secured community access so usage would be assured.
- **Disadvantages:** The disadvantages of this scenario are as follows:
 - Usage was discontinued at all the sites because of localised falling demand and despite capacity issues at many of the currently used sites in Maidstone, clubs and teams have declined to take advantage of the available alternatives at present.
 - Use at some sites was discontinued because of pitch quality issues which will need to be addressed if the pitch capacity is to be maximised and users attracted back.
 - Some of the school sites with previous community use permitted access on a temporary basis and may not be prepared to re-instate it.

• *Conclusions:* This scenario offers some advantages for enhancing local pitch capacity on a cost-effective basis and should therefore be examined further on a site-by-site basis.

5.10.3 Scenario 2: Accessing pitches on education sites

- **Rationale:** Four adult football pitches (with collective weekly capacity of 8.0 match equivalent sessions), three youth 11v11 pitches (with collective weekly capacity of 6.0 match equivalent sessions) and six mini-soccer 7v7 pitches (with collective weekly capacity of 12.0 match equivalent sessions) are on school sites with no current community access. These represent one option for expanding current and future pitch capacity.
- *Advantages:* The advantages of this scenario are as follows:
 - The pitches already exist and therefore could be brought into use at little or no additional cost.
 - There would be opportunities to establish closer school-club links if community-based clubs were playing on school sites.
- *Disadvantages:* The disadvantages of this scenario are as follows:
 - None of the schools has community use at present, so there is no guarantee that they would be prepared to commence such an arrangement.
 - None of the sites has a formal Community Use Agreement, so continued access would not be secured.
- *Conclusions:* This scenario offers some advantages for enhancing local pitch capacity on a cost-effective basis and should therefore be examined further on a site-by-site basis.

5.10.4 Scenario 3: De-commission all council-operated football pitches

- **Rationale:** Maidstone Borough Council provides 13 football pitches at eight sites in the borough in the borough, all which are either poor quality, or towards the lower end of 'standard' quality. In addition, six further pitches at Council-owned sites are currently unused. Additionally:
 - Five Council sites have only a single used pitch, which creates a relatively expensive maintenance regime.
 - Local demand for adult pitches has been falling and the first sites where usage has been discontinued are Council-owned, because they are perceived to be relatively poor quality and comparatively expensive.
 - The quality of Council-owned pitches is believed by local clubs to have fallen in recent years, which suggest that additional expenditure on maintenance will be required if usage levels are to be sustained in the future.
 - Providing pitches is a permissive rather than a statutory requirement for local authorities, therefore Maidstone Borough Council is under no obligation to provide pitches. If alternatives were available therefore, the Council could decommission all its pitches.

- Advantages: The advantages of this scenario are as follows:
 - The table below models the effects of removing Council pitches, but re-instating un-used and disused pitches, plus those on school sites with no current community access. The data shows that with some rationalisation (conversion of some pitch types which show a surplus to those types showing a deficit), all current football needs could theoretically be met without using Council-owned pitches.

Pitch type	Secured non-MBC	peak		non-MBC		,
	pitches	needs	pitches	pitches	access	pitches
Adult football	26	30	-2	8	4	+10
Youth 11v11	9	14	-7	1	3	-3
Youth 9v9	9	24	-8	4	0	-4
Mini 7v7	7	17	-5	11	6	+6
Mini 5v5	6	17	-6	0	0	-6

- There would be significant pitch maintenance cost savings for the Council.
- **Disadvantages:** The disadvantages of this scenario are as follows:
 - As indicated in Scenario 1 above, some of the disused pitches were abandoned because of their poor quality and therefore there would be capital cost implications in re-instating them to a standard that would sustain sufficient use to compensate for the loss of the Council pitches.
 - As indicated in Scenario 2 above, schools are under no obligation to hire their pitches for community use and many are unwilling to do so for a variety of reasons including wear-and-tear to the playing surfaces that impacts adversely upon education use and logistical problems of accessing school fields out of hours. For this reason, no assumptions could be made about community accessibility to school pitches.
- **Conclusions:** It would be unacceptably risky to decommission all the Council's football pitches, given the high degree of uncertainty over the quality of the currently unused pitch stock and the difficulties of securing community use of school pitches. However, the Council should keep the position under regular review and could decommission pitches at the single pitch sites should demand patterns permit, which would improve the logistics of its grounds maintenance regime. Furthermore, any sites with decommissioned pitches should be kept as public open space, to allow for the re-instatement of pitches in the future, in response to increases in demand.

5.11 Policy recommendations

5.11.1 Introduction

The recommendations in relation to football are made in the context of the National Planning Policy Framework (NPPF) which stipulates that existing open space including playing pitches, should not be built upon unless:

- An assessment has taken place which has clearly shown the open space to be surplus to requirements, or;
- The loss resulting from the proposed development would be replaced by equivalent or better provision in terms of quantity and quality, in a suitable location, or;
- The development is for alternative sport and recreation provision, the needs for which clearly outweighs the loss.

The following recommendations are arranged under the three main headings of 'protect', 'enhance' and 'provide'.

5.11.2 Protect

Recommendation 1 - Safeguarding existing provision: The Maidstone PPS comprises a robust and evidence-based assessment of current and future needs for football in the borough. The PPS identifies a need for all current and disused football pitch sites to be retained, on the basis of the specific identified roles that each can play in delivering the needs of the sport and/or other wider open space functions in Maidstone both now and in the future. It is therefore recommended that existing planning policies continue to support the retention of all sites, based upon the evidence in the PPS. In the event that any pitch sites do become the subject of development proposals, this will only be permissible they are replaced and meet policy exception E4 of Sport England's Playing Fields Policy, which states that 'the playing field or playing fields which would be lost as a result of the proposed development must be replaced by a playing field or playing fields of an equivalent or better quality and of equivalent or greater quantity, in a suitable location and subject to equivalent or better management arrangements, prior to the commencement of development'.

Recommendation 2 - Security of tenure: More than 30% of football pitches with community use in Maidstone do not have security of tenure, principally those on school sites. The absence of a Community Use Agreement (CUA) at a school makes it impossible to assume the continued availability of the pitches for the community. It also difficult for a school to apply for external grant funding to improve its facilities, including receiving funds from developer contributions. It is therefore recommended that efforts are made to achieve CUAs at sites without them.

5.11.3 Enhance

Recommendation 3 - Improving existing 'poor' quality provision: Five pitches (6.0%) in the borough are rated as 'poor' quality and several more are rated at the lower end of 'standard' quality. Additionally, 33 pitches (39.3%) are served by 'poor' quality or no changing facilities. This reduces the quality of playing experience, may present child protection issues in relation to simultaneous male and female and adult and junior use of changing provision and may deter some potential participants. Subject to security of tenure issues, it is recommended that:

- Site owners concerned should be supported to apply for external funding for facility enhancements, including the receipt of developer contributions (see below) where the usage capacity would be enhanced.
- If funding is not available, sites could be designated as exclusively adult or youth sites, to avoid the problems of mixed adult-youth changing areas.

• Sites with poor playing surfaces should apply to be part of the FA Pitch Improvement Programme, which will offer a programme to improve the short, medium and long-term maintenance of pitches to improve pitch quality.

Recommendation 4 - Developer contributions (enhancements): Some of the additional demand for football arising from the proposed housing development in Maidstone to 2031, should be accommodated through enhancements to existing pitches and facilities. It is recommended that the site-specific action plan in the PPS be used as the basis for determining facility enhancements that demonstrably relate to the scale and location of specific developments and that an appropriate level of financial contributions be sought under CIL arrangements, to cover the capital and revenue implications of the enhancements. To facilitate this, specific larger playing pitch projects should be listed as 'relevant infrastructure', under CIL Regulation 123.

5.11.4 Provide

Recommendation 5 - '3G' football turf pitches: There is a current shortfall of one full-sized '3G' pitch in the borough, with demand equivalent to a further full-sized pitch being generated by population growth by 2031. '3G' pitches are an important component of football provision, because their all-weather nature and floodlights enable a high volume of play to be accommodated on good quality playing surfaces. Providing '3G' pitches to meet needs identified in the Maidstone PPS should be supported as a priority in appropriate locations.

Recommendation 6 - Developer contributions (new provision): Most of the extra demand for football arising from the proposed housing development in Maidstone to 2031, will need to be accommodated through the provision of new pitches and facilities. It is recommended that the site-specific action plan in the Maidstone Playing Pitch Strategy be used as the basis for determining which proposed new facilities demonstrably relate to the scale and location of specific developments and that an appropriate level of financial contributions be sought under Section 106 or CIL arrangements, to cover their capital and revenue cost implications. To facilitate this, specific larger playing pitch projects should be listed as 'relevant infrastructure', under CIL Regulation 123.

5.12 Action Plan

5.12.1 Introduction

In the context of the high-level recommendations above, the tables below set out the football site-specific action plan to guide the implementation of the strategy. The abbreviations stand for MBC - Maidstone Borough Council and FA - Football Association. The capital cost estimates are based upon Sport England's Facility Costs - Second Quarter of 2018' (2018).

5.12.2 Key strategic actions

Issues	Action	Lead	Partners	Cost estimates	Priority
Community access	Pursue formal Community Use	MBC	Academies	Possible funding for	High
to education pitches	agreements at all existing and any		and schools	improvements to site	
	future proposed pitches on			accessibility.	
	education sites.				
Securing developer	Ensure that policy provision is	MBC	Developers	-	High
contributions	made to secure developer				
	contributions towards new and				
	improved football facilities.				

5.12.3 Site specific actions - Sites with community use and used

• '3G' football turf pitches:

Site	Issues	Action	Lead	Partners	Cost estimates	Priority
Lenham	No secured	Pursue Community	MBC	Lenham	-	Medium
School	community use	Use Agreement		School		
The	Future pitch	Keep the situation	Maidstone	-	-	Low
Gallagher	resurfacing may	under review	United FC			
Stadium	preclude community					
	use					
Maplesden	No current issues	No action required	-	-	-	-
Noakes						
School						
Valley Park	No secured	Pursue Community	MBC	Valley Park	-	Medium
School	community use	Use Agreement		School		
YMCA	Pitch dimensions too	Prioritise youth, mini-	YMCA	-	-	Low
(Maidstone)	small for adult 11v11	soccer and small-				
		sided games.				

• Grass football pitches:

Site	Issues	Action	Lead	Partners	Cost estimates	Priority
Allington	No secured	Pursue Community	MBC	Allington	-	Medium
Primary	community use	Use Agreement		Primary		
School	·	-		School		
Barming	No on-site changing	Review need for	Barming	User clubs	-	Medium
Heath		changing facilities	Parish			
			Council			
Barming	No secured	Pursue Community	MBC	Barming	-	Medium
Primary	community use	Use Agreement		Primary		
School				School		
Beacon	No current issues	No action required	-	-	-	-
Playing Field						
Bearsted FC	No current issues	No action required	-	-	-	-
Bearsted	No accessible	Negotiate access to	Bearsted	Bearsted CC	-	Medium
Green	changing facilities	cricket pavilion	FC			
Bower Grove	No secured	Pursue Community	MBC	Bower Grove	-	Medium
School	community use	Use Agreement		School		
Chart Sutton	- D 174 74 1	Feasibility study for	Chart		£7,500	High
Memorial PF	1 - 1	pitch and changing	Sutton PC	_	£,7,300	Tilgii
Wiemonai i i	 Poor quality 	improvements	Sutton I C			
0	changing	*				
Civil Service	No current issues	No action required	-	-	-	-
S&SC			1.50.0			
Cornwallis	No secured	Pursue Community	MBC	Cornwallis	-	Medium
Academy	community use	Use Agreement		Academy		
Elizabeth	No current issues	No action required	-	-	-	-
Harvie Field						

Site	Issues	Action	Lead	Partners	Cost estimates	Priority
Elmscroft Park	• Pitches used to	Feasibility study for	Rookery	-	£5,000	High
	over capacity	pitch improvements	Estates			
	• No on-site					
	changing					
Gatland	• Poor quality pitches	Feasibility study for	MBC	-	£5,000	High
Recreation	used to over	pitch improvements				
Ground	capacity					
	• No on-site					
	changing					
Giddyhorn	No on-site changing	Review need for	MBC	User clubs	-	Medium
Recreation		changing facilities				
Ground						
Headcorn FC	No current issues	No action required	-	=	-	1
Jubilee	 Poor quality pitches 	• Feasibility study for	Staplehurst	-	£10,000 for	High
Playing Field	• '3G' pitch	pitch improvements	Parish		feasibility study	
	proposals	and '3G' pitch	Council		£750,000 for	
	1 1	• Provide '3G' pitch			'3G' pitch	
KGV Playing	Poor quality changing	Feasibility study for	Hunton	-	£7,500	High
Field, Hunton	1 7 0 0	changing	Parish		~ '	O
		improvements	Council			
KGV Playing	No current issues	No action required	-	-	-	-
Field, Loose		_				
Kent Police	No current issues	No action required	-	-	-	-
HQ						
Lance	No current issues	No action required	-	-	-	-
Memorial						
Playing Field						
Langley	No current issues	No action required	-	-	-	-
Recreation						
Ground					27.000	
Leeds Playing	Pitches used to over	Feasibility study for	Leeds PC	-	£5,000	High
Field	capacity	pitch improvements	N TO C	36.1:6.1		3.6.11
Madginford	No secured	Pursue Community	MBC	Madginford	-	Medium
Primary School	community use	Use Agreement		Primary		
Maidstone	No current issues	No action required	_	School	_	_
Leisure Centre	No current issues	No action required	-	_	-	-
Mallards Way	- D 1'4 ' '	Feasibility study for	MBC	_	£5,000	High
Manaius way	• Poor quality mini-	pitch improvements	MIDC	-	£3,000	rngn
	soccer pitch used	piten improvements				
	to over capacity					
	• No on-site					
Marden	changing	N				
Marden Playing Field	No current issues	No action required	-	-	-	-
Marden	Poor quality changing	Improve changing	Marden	Football	£,200,000	High
Minors FC	roof quality changing	Improve changing facilities	Minors FC	Foundation	£,400,000	Lugu
Molehill Copse	No secured	Pursue Community	MBC	Molehill	_	Medium
Primary	community use	Use Agreement	MDC	Copse	-	ivicululli
Academy	community use	OSC MIGIECINICIII		Primary		
1 scacciny				Academy		
				1 TCaucilly		

Site	Issues	Action	Lead	Partners	Cost estimates	Priority
New Barming Pavilion	No current issues	No action required	-	-	-	-
New Line Learning Academy	No secured community use	Pursue Community Use Agreement	MBC	New Line Learning Academy	-	Medium
Oakwood Park Grammar School	No secured community use	Pursue Community Use Agreement	MBC	Oakwood Park Grammar School	-	Medium
Parish Recreation & Sports Field	No current issues	No action required	-	-	-	-
Parkwood	No current issues	No action required	-	-	-	1
Roseacre Junior School	No secured community use	Pursue Community Use Agreement	MBC	Roseacre Junior School	-	Medium
South Borough Primary School	No secured community use	Pursue Community Use Agreement	MBC	South Borough Primary School	-	Medium
South Park	No on-site changing	Review need for changing facilities	MBC	User clubs	-	Medium
Lenham School	No secured community use	Pursue Community Use Agreement	MBC	Lenham School	-	Medium
The Kintons	Poor quality changing	Improve changing facilities	Yalding Parish Council	Y&LFC Football Foundation	£200,000	High
Maplesden Noakes School	No current issues	No action required	-	-	-	-
The Orchard Ground	No current issues	No action required	-	-	-	-
Ulcombe Recreation Ground	No current issues	No action required	-	-	-	-
Valley Park School	No secured community use	Pursue Community Use Agreement	MBC	Valley Park School	-	Medium
War Memorial Playing Field	Poor quality changing	Improve changing facilities	Sutton Valance Parish Council	-	£200,000	Low
William Pitt Field	Possible relocation of pitches to a new site in Lenham.	Investigate the feasibility of the new site for a '3G' pitch and two grass pitches	Lenham Parish Council	Lenham Wanderers FC	£10,000 for feasibility study	High

6 CRICKET NEEDS IN MAIDSTONE

6.1 Key stakeholders

The key stakeholders delivering cricket in Maidstone are:

- **Kent Cricket:** The Community Team of Kent Cricket manages recreational cricket in the county, from its grass-roots foundations through to the interface with the first-class game and beyond. Its mission is to encourage, support and promote participation and development of the game at all levels, ages and abilities and to promote excellence in playing, coaching, officiating and the quality of both playing surfaces and social accommodation facilities.
- **Kent Cricket-affiliated clubs:** There are 20 affiliated clubs in Maidstone, who collectively run 52 adult and 30 junior teams.
- *Pitch providers:* All the pitches in the borough are managed and maintained by cricket clubs.

6.2 Strategic context

6.2.1 National cricket strategy

The England and Wales Cricket Board's strategy for 2016 - 2020 'Cricket Unleashed' (2016) contains the following priorities of relevance to Maidstone

Clubs and leagues:

- Promoting player driven formats of the game in leagues.
- Providing more opportunities to play across the whole league structure.
- Delivering a new club affiliation core offer.
- Delivering new training opportunities for coaches, officials and groundstaff.
- Delivering a volunteer offer to drive recruitment, retention and recognition.

Kids:

- Developing an ability-based pathway for children aged 5-12 for adoption in clubs, schools and youth organisations.
- In partnership with Chance to Shine, expanding the reach of the game into all schools across the country through a combination of bat and ball opportunities, a national teacher ambassador programme and curriculum-aligned classroom resources.
- Creating a seamless transition across the age groups and different formats to reduce the current drop out at key ages.
- Promoting shorter pitch lengths for younger age groups.

Communities:

- Implementing inclusion and engagement strategies to deliver welcoming environments and opportunities for players of diverse backgrounds.
- Prioritising additional investment in coaches for women's, girl's, multicultural groups and disability cricket.

- Increasing the opportunities for people with a disability to take part and play cricket at all levels.
- Maximising the impact of hosting ICC global events to inspire a more diverse participation base to play cricket.
- Delivering and investing in cricket programmes that are specifically designed to bring communities together and improve physical and mental wellbeing.

Casual:

- Delivering simple and enjoyable casual cricket offers.
- Developing a 5 or 6-a-side version of cricket, played on artificial wickets to engage players at all ages and levels.
- Supporting innovation such as Last Man Stands, Indoor, Tape-ball and Beach Cricket.
- Creating a year-round participation programme using artificial wickets, indoor centres and other indoor spaces to allow all-year round play.
- Driving availability of bats and balls for unstructured play.

6.2.2 Neighbouring local authorities

Playing pitch strategies in neighbouring boroughs identify cross-boundary issues:

Ashford

The Council is in the final stages of producing a new playing pitch strategy. Draft findings include:

- All current demand can be met from within current provision.
- Existing facilities have the capacity to meet the needs of anticipated population growth, with some small capacity improvements.
- There is no evidence of any imported cricket demand from Maidstone, nor any exported demand to Maidstone.

Medway

The council has an adopted strategy dating from 2012 which it plans to revise in 2018. The strategy identified:

- There is a current need for an additional 4 cricket pitches.
- Future demand will increase the shortfall to 5 pitches by 2028.
- There is no evidence of any imported cricket demand from Maidstone, nor any exported demand to Maidstone.

Swale

The council has an adopted playing pitch strategy dating from 2015. It identifies:

- A current shortage of 6 cricket pitches.
- Future demand will increase the shortfall to 10 pitches by 2025.
- There is no evidence of any imported cricket demand from Maidstone, nor any exported demand to Maidstone.

Tonbridge and Malling

The council does not have a playing pitch strategy but plans to draft one in the near future. Its most recent assessment states that:

- Cricket is 'favourably provided for'.
- There is no evidence of any imported cricket demand from Maidstone, nor any exported demand to Maidstone.

Tunbridge Wells

The council is finalising a playing pitch strategy in 2018. However, there is no evidence of any imported cricket demand from Maidstone, nor any exported demand to Maidstone.

6.2.3 Implications of the strategic context

The implications of the strategic context for cricket in Maidstone are as follows:

- **Wider agendas:** Given the increasing limitations on public finances, demonstrating the role that cricket can play in delivering wider agendas such as health and wellbeing is a key requirement for attracting investment.
- **Policy shifts:** The move in national sports policy towards prioritising new participants will create a challenge for cricket to demonstrate that it can attract new and lapsed participants. Recent innovations such as Last Man Stands and Tape-ball might prove more attractive than the more traditional model. 'All Stars Cricket', an entry level programme aimed at 5-8 year olds, was launched by the ECB in 2017 attracting 37,500 children nationally to cricket. A successful pilot was run in the Maidstone which is expected to lead to an expanded take up in the future.
- Neighbouring areas: There are assessed deficiencies in cricket pitch provision in two
 neighbouring areas, which may lead to imported demand into Maidstone if they are not
 rectified.

6.3 Cricket demand in Maidstone

6.3.1 Affiliated clubs and teams

A questionnaire survey of clubs affiliated to Kent Cricket produced responses from seven clubs, collectively representing 30 teams, or 38% of the 36.6% affiliated teams in Maidstone. The following clubs responded:

- Bearsted Cricket Club
- Blue House Cricket Club
- Detling Cricket Club
- Headcorn Cricket Club
- Hunton Wanderers Cricket Club
- Marden Cricket Club
- Staplehurst Cricket Club

The survey was supplemented by on-site consultations with four further clubs (Leeds and Broomfield Cricket Club, Hollingbourne Cricket club, Linton Park Cricket Club and The Mote Cricket Club), which increased the collective response rate from cricket clubs in the borough to 64 teams, or 81% of the 82 affiliated teams in Maidstone. The following clubs that are based in Maidstone borough affiliate to Kent Cricket.

Club	Home Ground	Adult Teams	Junior Teams
Bearsted Cricket Club	Bearsted Green	4	4
Blue House Cricket Club	Mile Bush Lane, Marden	1	0
Detling Cricket Club	Pilgrims Way, Detling	2	0
East Sutton Cricket Club	East Sutton Cricket Club	1	0
Harrietsham Cricket Club	Booth Field, Harrietsham	2	0
Headcorn Cricket Club	Lenham Road, Headcorn	3	0
Hunton Wanderers Cricket Club	West Street, Hunton	3	0
Leeds and Broomfield CC	Burberry Lane, Leeds	4	9
Lenham Cricket Club	Lenham Cricket Ground	2	1
Linton Park Cricket Club	Linton Park, Maidstone	6	4
Loose Cricket Club	White Horse Lane, Otham	1	0
Marden Cricket Club	Maidstone Road, Marden	3	3
Otterden Place Cricket Club	Otterden Place	1	0
Rumwood Cricket Club	White Horse Lane, Otham	1	0
Staplehurst Cricket Club	Frittenden Road, Staplehurst	6	4
Stockbury with Hartlip CC	Stockbury Sports Ground	2	0
Teston Cricket Club	Barham Court, Teston	2	1
The Mote Cricket Club	Mote Park, Maidstone	5	3
West Farleigh Cricket Club	Church Lane, West Farleigh	2	0
Yalding Cricket Club	The Kintons, Yalding	1	1
TOTALS	-	52	30

6.3.2 Demand trends

Data from the last six years of the ECB's 'National Cricket Playing Survey' shows a trend of stabilisation in adult (U14+) participation with a minimal decline over the period. Of the 850,000 players nationally, 250,000 are 'core' players (playing at least 12 times per season), 400,000 are 'occasional' players (playing between three and 11 times per season) and 200,000 are 'cameo' players (playing once or twice per season). 5% of all organised fixtures were cancelled in 2014 because at least one of the teams was unable to field eleven players. The survey also revealed that 30 per cent of grassroots cricketers are drawn from ethnic minorities.

6.3.3 Displaced demand

Displaced demand relates to play by teams or other users of playing pitches from within the study area which takes place outside of the area:

- Maidstone-based clubs responding to the club's survey collectively draw all their membership from within the borough.
- There is no evidence of imported demand to Maidstone from neighbouring areas.

6.3.4 Unmet demand

Unmet demand takes a number of forms:

- Teams may have access to a pitch for matches but nowhere to train or vice versa.
- Some pitches may be unavailable to the community.
- The poor quality and consequent limited capacity of pitches in the area and/or a lack of provision and ancillary facilities which meet a certain standard of play/league requirement.

Consultation with local clubs and cricket leagues indicated that there is no unmet demand in Maidstone at present.

6.3.5 Latent demand

Latent demand is demand that may be generated from the current population if they had access to more or better provision. Clubs' survey identified a trend for static or falling membership, despite good levels of available provision, which suggests that there is no local latent demand.

6.4 Cricket supply in Maidstone

6.4.1 Outdoor cricket facilities

Provision of cricket pitches in Maidstone is set out below:

• Available for community use and used:

Site	Address	Grass Wickets	Artificial wickets
Bearsted Green	Bearsted Green, Bearsted ME14 4EF	10	1
Blue House Cricket Club	Milebush Lane, Marden TN12 9AS	6	-
Detling Cricket Club	Pilgrims Way, Detling ME14 3JY	6	-
East Sutton Cricket Club	East Sutton Road, East Sutton ME17 3DT	12	-
Headcorn Cricket Club	Lenham Road, Headcorn TN27 9LE	12	-
Hollingbourne Cricket Club	Pilgrims Way, Hollingbourne ME17 1UW	14	-
Hunton Cricket Club	West Street, Hunton ME15 0RR	8	-
Leeds and Broomfield CC	Burberry Lane, Leeds ME17 1PL	14	1
Lenham Cricket Club	Ham Lane, Lenham ME17 2QB	10	-
Linton Park Cricket Club	Linton Park, Maidstone ME17 4HT	15	1
Marden Cricket Club	Maidstone Road, Marden TN12 9AG	15	1
Otterden Place Cricket Club	Otterden Place ME13 0BU	8	-
Rumwood Cricket Club	White Horse Lane, Otham ME15 8RG	10	-
Staplehurst Cricket Club	Frittenden Road, Staplehurst TN12 0DH	12	-
Stockbury Cricket Club	The Street, Stockbury ME9 7UD	5	-
Teston Cricket Club	Barham Court, Teston ME18 5BZ	8	-
The Booth Field	Church Road, Harrietsham ME17 1AP	8	-
The Mote Cricket Club	Mote Park, Maidstone ME15 7RN	30	-
West Farleigh Cricket Club	Church Lane, West Farleigh ME15 0DT	8	-
Yalding Cricket Club	The Kintons, Yalding ME18 6DP	14	-
TOTALS	-	223	4

Available for community use and not used:

Facility	Address	Grass Wickets	Artificial wickets
Lenham School	Ham Lane, Lenham ME17 2LL	0	1
Maidstone Grammar School	Barton Road, Maidstone ME15 7BT	14	2
New Line Learning Academy	Boughton Lane, Maidstone ME15 9QL	0	1
Oakwood Park Grammar School	Oakwood Park, Maidstone ME16 8AH	8	1
St Augustine Academy	Oakwood Park, Maidstone ME16 8AE	6	0
St Simon Stock School	Oakwood Park, Maidstone ME16 0JP	12	0
Valley Park School	Huntsman La., Maidstone ME14 5DT	0	1
TOTALS	-	40	6

Not available for community use:

Facility	Address	Grass Wickets	Artificial wickets
Sutton Valence School	North Street, Sutton Valence ME17 3HN	12	1
Sutton Valence Prep School	Chart Road, Sutton Valence ME17 3HL	6	0
TOTALS	-	18	1

• Not available as disused:

Facility	Address	Grass Wickets	Artificial wickets
Loose Cricket Club	Lancet Lane, Loose ME15 8SH	10	1
Ulcombe Cricket Club	Headcorn Road, Ulcombe ME17 1EB	6	-
TOTALS	-	16	1

6.4.2 Cricket facilities quality

The qualitative analysis of pitches in Maidstone involved visits to all cricket pitches during the playing season, to undertake the sport-specific non-technical visual inspections produced by the ECB for Sport England's *Playing Pitch Strategy Guidance*' (2013). The assessment generated 'scores' for each site by evaluating the condition of:

- *Grass wickets:* This includes presence of line markings, evidence of rolling, grass cut and height, repaired wickets, grass coverage and ball bounce.
- *Outfield:* This includes grass coverage, length of grass, evenness and evidence of unofficial use or damage to the surface.
- **Non-turf wickets:** This includes integration with the surrounding grass, evenness, stump holes any evidence of moss, tears or surface lifting and ball bounce.
- *Changing facilities:* This includes the presence or absence of umpires' provision, toilets, hot/cold water, heating and an assessment of the condition of the building.
- **Non-turf practice nets:** This includes integration with the surrounding grass, surface quality, ball bounce, safety and integrity of the steel frame and nets and safety signage.

The assessment generates a 'score' for each site by evaluating the condition of the wickets, outfield, ancillary facilities and practice nets. Blank cells in the table mean that the feature concerned is absent from the site in question. The ratings for each cricket pitch site in Maidstone based upon the application of the ECB assessment methodology are as follows, with features rated as 'good' highlighted in green, 'standard' in yellow and 'poor' in red.:

Site	Grass wicket	Artificial wicket	Outfield	Pavilion	Practice nets
Bearsted Green	Good	Good	Good	Good	-
Blue House Cricket Club	Standard	-	Standard	Poor	-
Detling Cricket Club	Good	-	Good	Poor	-
East Sutton Cricket Club	Good	-	Standard	Standard	Poor
Headcorn Cricket Club	Good	-	Good	Good	Standard
Hollingbourne Cricket Club	Good	-	Good	Good	-
Hunton Cricket Club	Good	-	Good	Good	-
Leeds and Broomfield CC	Good	Good	Good	Standard	Good
Lenham Cricket Club	Good	-	Good	Good	Standard
Linton Park Cricket Club	Good	Good	Good	Standard	-
Marden Cricket Club	Good	-	Good	Good	Good
Otterden Place Cricket Club	Good	-	Standard	Standard	-
Rumwood Cricket Club	Good	-	Good	Poor	ı
Staplehurst Cricket Club	Good	-	Good	Good	-
Stockbury Cricket Club	Good	-	Good	Standard	-
Teston Cricket Club	Good	-	Good	Good	-
The Booth Field	Good	-	Good	Good	-
The Mote Cricket Club	Good	-	Good	Standard	Poor
West Farleigh Cricket Club	Standard	-	Standard	Standard	-
Yalding Cricket Club	Standard		Standard	Poor	-

6.4.3 Pitch carrying capacity

The carrying capacity of pitches is related to their quality and is expressed as the number of 'match equivalent sessions' that can be accommodated each season. The *Playing Pitch Strategy Guidance*' indicates the following seasonal carrying capacities for cricket pitches:

- A 'good' quality wicket will accommodate five, a 'standard' quality wicket will accommodate four and a 'poor' quality wicket will accommodate no matches per season.
- 'Good' and 'Standard' quality artificial turf wickets accommodate 60 matches per season.
- The seasonal pitch carrying capacity of each cricket site in Maidstone is as follows:

Site	Grass wicket	Artificial wicket	Total carrying
	carrying capacity	carrying capacity	capacity
Bearsted Green	50	60	110
Blue House Cricket Club	24	-	24
Detling Cricket Club	30	-	30
East Sutton Cricket Club	60	-	60
Headcorn Cricket Club	60	-	60
Hollingbourne Cricket Club	70	-	70

230

Site	Grass wicket	Artificial wicket	Total carrying
	carrying capacity	carrying capacity	capacity
Hunton Cricket Club	40	-	40
Leeds and Broomfield CC	70	60	130
Lenham Cricket Club	50	-	50
Linton Park Cricket Club	75	60	135
Marden Cricket Club	75	60	135
Otterden Place Cricket Club	40	-	40
Rumwood Cricket Club	50	-	50
Staplehurst Cricket Club	60	-	60
Stockbury Cricket Club	25	-	25
Teston Cricket Club	50	-	50
The Booth Field	40	-	40
The Mote Cricket Club	150	-	150
West Farleigh Cricket Club	32	-	32
Yalding Cricket Club	56	-	56

6.4.4 Pitch maintenance

Most cricket pitches with community use and used in Maidstone are maintained by the incumbent clubs themselves, although a minority of clubs hire external contractors.

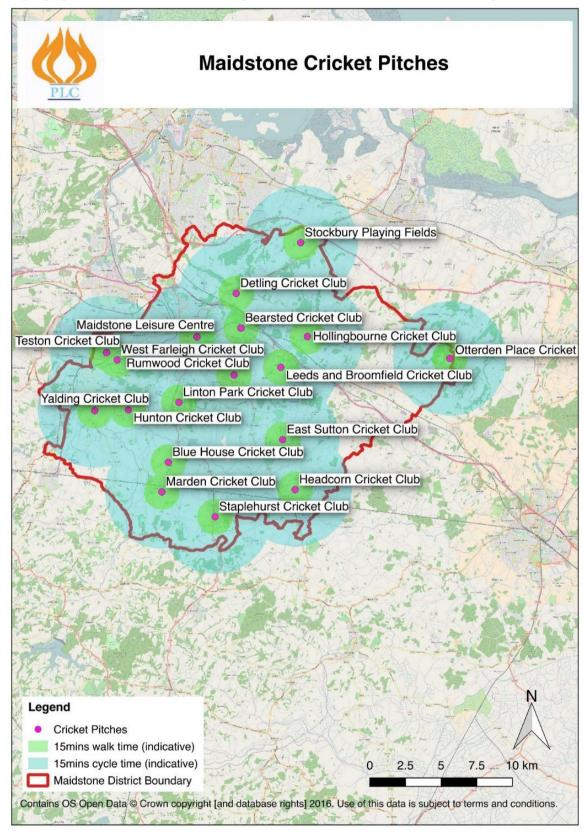
6.4.5 Ownership, management and security of access

The ownership, management and security of access of all cricket pitch sites in Maidstone with community use and used is detailed below:

Site	Ownership	Management	Security of access
Bearsted Green	Bearsted Parish Council	Bearsted Cricket Club	Secured
Blue House Cricket Club	Private	Blue House Cricket Club	Unsecured
Detling Cricket Club	Detling Cricket Club	Detling Cricket Club	Secured
East Sutton Cricket Club	East Sutton Parish Council	East Sutton Cricket Club	Secured
Headcorn Cricket Club	Headcorn Cricket Club	Headcorn Cricket Club	Secured
Hollingbourne Cricket Club	Hollingbourne CC	Hollingbourne Cricket Club	Secured
Hunton Cricket Club	Fields in Trust	Hunton Cricket Club	Secured
Leeds and Broomfield CC	Leeds Castle estate	Leeds and Broomfield CC	Unsecured
Lenham Cricket Club	Lenham Parish Council	Lenham Cricket Club	Secured
Linton Park Cricket Club	Linton Park	Linton Park Cricket Club	Unsecured
Marden Cricket Club	Marden Cricket Club	Marden Cricket Club	Secured
Otterden Place Cricket Club	Private Estate	Otterden Place CC	Unsecured
Rumwood Cricket Club	Rumwood Cricket Club	Rumwood Cricket Club	Secured
Staplehurst Cricket Club	Staplehurst Cricket and	Staplehurst Cricket and	Secured
	Tennis Club	Tennis Club	
Stockbury Cricket Club	Stockbury Parish Council	Stockbury Cricket Club	Secured
Teston Cricket Club	Private	Teston Cricket Club	Unsecured
The Booth Field	Harrietsham Parish Council	Harrietsham Cricket Club	Secured
The Mote Cricket Club	The Mote Trust	The Mote Cricket Club	Secured
West Farleigh Cricket Club	Private owner	West Farleigh Cricket Club	Secured
Yalding Cricket Club	Yalding Parish Council	Yalding Cricket Club	Secured

6.4.6 Geographical distribution

The geographical distribution of cricket pitches in Maidstone is set out in the map below.



6.4.7 The views of stakeholders on pitch supply

Consultation with Kent Cricket's Director of Community Cricket identified the following key issues in relation to Maidstone:

- **Local demand:** Local cricket participation is high, with Kent having the second highest level of participation of any English county.
- Facilities priorities: The emphasis in recent times has been on preserving the quality of grounds, developing and supporting structures such as pavilions and nets and working to improve security of tenure.
- *Types of play:* Formal match play is the only form of the game played in Maidstone at present, with no informal versions like 'Last Man Stands' played in the borough.
- Women and girls: Only one club, Leeds and Broomfield, has a Women and Girls section.
- **Schools pitches:** None of the school cricket pitches in Maidstone is used by community-based clubs.

Consultation with affiliated cricket clubs identified the following issues in relation to Maidstone:

- **Preferred sites:** All clubs are playing at their preferred sites.
- **Security of tenure:** 13 clubs either own the freehold or have a long lease at their pitch sites. The remaining clubs do not have formal security of tenure but have used their ground for a long time under informal agreements with the landlord.
- Hunton Cricket Club: Hunton Cricket Club commented that 'we are generally very happy with our main playing facility. We are however seeing clubs fold all around us and our main concern is our ability to retain players and/or grow the club. We see the main obstacle to this being our current Saturday league structure and the requirements of Clubmark, both of which favour large well-established clubs at the expense of village clubs with fewer members and volunteers'.
- Staplehurst Cricket Club: 'We are bursting at the seams when it comes to formal play. This season, our 12 wickets (and two edge of square Under-13 wickets) hosted over 80 matches including Kent representative games. While we have made several unsuccessful approaches to our neighbouring landowner to come to some arrangement on buying or leasing land to extend our playing area, our top priority for investment is the Clubhouse. We are currently seeking funding from the sports' governing bodies and Sport England to match the £300k we have raised ourselves from selling a small part of our estate for housing development'.
- **Yalding Cricket Club:** 'We don't have dedicated practice facilities (i.e. cricket nets) so the adult and junior practice sessions take place on the main cricket square and so the pitches designated for this purpose are not available for match day use. The first and second strip at each end are used for practice, meaning only 8 are available for play. Of these, only strips 5-10 are eligible for adult league play as they need at least 50 yards to the boundary. So in reality we only have six strips available for matches, as opposed to the 14 theoretically available. Permanent training nets would therefore be a huge asset'.

6.5 The implications for cricket in Maidstone

Analysis of local supply of cricket pitches in Maidstone indicates the following:

- Two former club sites are currently available but unused, as are cricket pitches on seven school sites, which suggests that there is some current spare capacity.
- Whilst the standard of the playing surfaces is high with 18 of 21 pitches rated as good, the pavilions show far greater variety in style and quality. Most clubs are tenants at their sites and therefore reliant on buildings provided by landlords. Most do not have the resources to undertake major building work to refurbish or renovate their built facilities. As a result, many pavilions do not meet modern standards of space with poor access for disabled players and spectators. Changing for officials is inadequate and few pavilions are able to accommodate female changing.
- 15 out of 20 pitch sites have secured community access, which makes it difficult for the five clubs based at the unsecured sites to apply for external funding to improve facilities, because they have insufficient security of tenure.

6.6 Assessment of current needs

To assess whether the current supply of pitches is adequate to meet existing demand an understanding of the situation at all sites available to the community needs to be developed. This is achieved by providing a brief overview for each site, which comprises:

- A comparison between the carrying capacity of a site with how much demand currently takes place there. The carrying capacity of a site is defined as the amount of play it can regularly accommodate without adversely affecting its quality and use. Demand is defined in terms of the number of 'match equivalent' sessions at each site.
- An indication of the extent to which pitches are being used during their peak periods.

The site overviews identify the extent to which pitches are

- **Being overplayed:** Where use exceeds the carrying capacity (highlighted in red in the tables below).
- **Being played to the level the site can sustain:** Where use matches the carrying capacity (highlighted in yellow in the tables below).
- **Potentially able to accommodate some additional play:** Where use falls below the carrying capacity (highlighted in green in the tables below).

In line with ECB guidance, the following assumptions have been made in relation to the number of weekly match equivalents that can be accommodated by different quality pitches:

- Overall capacity is expressed as match equivalents per **season**, as opposed to per **week** for all other pitch types.
- The number of wickets at each site is shown below. Artificial wickets are listed in brackets.
- In line with the guidance it has been assumed that a 'good' quality wicket will accommodate five matches per season, a 'standard' quality wicket will accommodate four and a 'poor' quality wicket will accommodate no matches per season.

- Adult teams account for an average of 0.5 'home' games per week and junior teams for 0.35 'home' games per week.
- Artificial turf wickets will accommodate 60 matches per season.
- Aspects of each site shaded in red indicate a deficiency, those shaded in yellow indicate that supply and demand are balanced and those shaded in green have some spare capacity.

Site	Wickets	Users	Seasonal	Seasonal	Seasonal	Peak	Peak	Peak
			capacity	demand	balance	capacity	demand	balance
Bearsted Green	10(1)	Bearsted Cricket Club	110	80	+30	1	2	-1.0
Blue House Cricket Club	6	Blue House Cricket Club	24	10	+14	1	0.5	+0.5
Detling Cricket Club	6	Detling Cricket Club	30	20	+10	1	1	Balanced
East Sutton Cricket Club	12	East Sutton Cricket Club	60	10	+50	1	0.5	+0.5
Headcorn Cricket Club	12	Headcorn Cricket Club	60	30	+30	1	1	Balanced
Hollingbourne Cricket Club	14	Bearsted CC Kent age group and disability teams	70	30	+40	1	1	Balanced
Hunton Cricket Club	8	Hunton Cricket Club	40	30	+10	1	1	Balanced
Leeds and Broomfield CC	14(1)	Leeds & Broomfield CC	130	120	+10	1	2	-1.0
Lenham Cricket Club	10	10 Lenham Cricket Club		30	+20	1	1.5	-0.5
Linton Park Cricket Club	15(1)	Linton Park Cricket Club	135	80	+55	1	2	-1.0
Marden Cricket Club	15	Marden Cricket Club	135	60	+75	1	1	Balanced
Otterden Place Cricket Club	8	Otterden Place Cricket Club	40	10	+30	1	0.5	+0.5
Rumwood Cricket Club	10	Rumwood Cricket Club Loose Cricket Club	50	20	+30	1	0.5	+0.5
Staplehurst Cricket Club	12	Staplehurst Cricket Club	60	100	-40	1	1	Balanced
Stockbury Cricket Club	5	Stockbury Cricket Club	25	20	+5	1	1	Balanced
Teston Cricket Club	8	Teston Cricket Club	50	20	+30	1	1	Balanced
The Booth Field	8	Harrietsham Cricket Club	40	20	+20	1	1	Balanced
The Mote Cricket Club	30	The Mote Cricket Club	150	70	+80	2	2	Balanced
West Farleigh Cricket Club	8	West Farleigh Cricket Club	32	20	+12	1	1	Balanced
Yalding Cricket Club	14	Yalding Cricket Club	56	40	+16	1	0.5	+0.5
TOTALS	223(4)	-	1,347	820	+527	21.0	22.0	-1.0

The key findings are as follows:

- One site shows a significant seasonal deficit, although collectively there is significant seasonal spare capacity in the borough as a whole.
- Four sites show a peak time deficit, although this is generally managed by fixture scheduling. Peak usage is balanced at nine further sites and there is a collective peak time deficit of 1.0 match equivalent session in the borough as a whole.
- Seasonal spare capacity at secured community access sites only reduces to 283 match equivalent sessions.
- The peak time spare capacity at secured sites only reduces to a precise balance between supply and demand.

6.7 Assessment of future needs

6.7.1 Population growth

MBC's 'Strategic Housing Market Assessment' (2015) confirmed the objectively assessed housing need for the borough over the period 2011 to 2031 as 17,660 dwellings. Of these 8,335 have already been built or granted planning permission. This scale of development will increase the borough's population by 22,380 to 177,523 people by 2031. This will represent an increase of 14.4% over the 2011 census figure.

6.7.2 Potential changes in demand

Changes in demand for cricket in the future can be modelled on a trend-based projection. Two sets of data can help to inform this:

• **'Active People' survey:** The national rates of cricket participation between 2005 and the present, as measured by the 'Active People' survey, are as follows:

2005/06	2007/08	2008/09	2009/10	2010/11	2011/12	2012/13	2013/14	2014/15	2015/16	% Change
0.48%	0.49%	0.49%	0.41%	0.51%	0.43%	0.34%	0.37%	0.32%	0.42%	-0.06%

• **National cricket playing survey:** The ECB's most recent 'National Cricket Playing Survey' (2016) identified a 7% decrease in player numbers between 2014 and 2015.

Balancing past trends that identify falling demand against target increases in participation suggests that projecting future need based on static demand patterns is a reasonable basis for forecasting.

6.7.3 Site-specific pressures

Maidstone Borough Council needs to identify sites upon which it can deliver its housing targets. Whilst planning policy offers protection to playing pitches, those sites that do not currently accommodate formal cricket activity may be vulnerable unless it can be proved that they are needed to accommodate existing or future shortfalls in supply or serve some other green space functions.

6.7.4 Potential changes in supply

Staplehurst Cricket Club is currently seeking funding for a larger clubhouse to address capacity issues and has also investigated leasing adjacent land to expand its playing facilities.

There are no known development threats to any existing pitch sites, including those that are currently disused.

6.7.5 Existing spare capacity

Existing spare cricket pitch capacity has been calculated in section 6.7 above and indicates seasonal spare capacity of 527 match equivalent sessions at all sites and 283 match equivalent sessions at sites with secured community use. This equates to 105 good quality grass wickets or nine artificial turf wickets at all sites or 57 good quality grass wickets or five artificial turf wickets at secured sites. However, if weekly peak time capacity is considered, there is a deficit of 1.0 match equivalent, which means that there is no effective spare capacity as present.

6.7.6 Future cricket pitch needs

Future cricket pitch needs to 2031 are modelled below using 'Team Generation Rates' (TGRs), which identify how many people in a specified age group in the borough are required to generate one team. For women and girls, future team numbers have been estimated on the basis of efforts to promote the game for these groups. These are then applied to projected changes in population to identify the likely number of teams in the future. The extra wickets calculation is based upon the seasonal capacity of a 'good' quality grass wicket.

Team type	Age	Current	Current	TGR	Population	Teams	Extra	Extra
	range	population	teams		2031	2031	teams	wickets
Adult males	16-55	42,828	52	1: 824	48,995	59	7	14
Adult females	16-55	43,172	0	-	49,389	1	0	0
Junior males	10-15	5,976	30	1: 199	6,837	34	4	8
Junior females	10-15	6,024	0	-	6,891	2	0	0

6.8 Key findings and issues

6.8.1 What are the main characteristics of current supply and demand?

- **Demand trends:** There has been a long-term decline in cricket participation nationally, which has been mirrored to a lesser extent in the borough.
- Women and Girls: There are currently no women and girls' teams in the borough.
- **Spare capacity:** Two former club sites are currently available but unused, as are cricket pitches on seven school sites, which confirms that there is some current spare capacity.
- **Changing facilities:** Whilst the standard of the playing surfaces is high with 16 of 19 wickets rated as good, many changing pavilions do not meet modern standards of space with poor access for disabled players and spectators. Changing for officials is frequently inadequate and few pavilions are able to accommodate female changing.

• **Security of tenure:** 15 out of 20 pitch sites have secured community access, which makes it difficult for the five clubs based at the unsecured sites to apply for external funding to improve facilities, because they have insufficient security of tenure.

6.8.2 Is there enough accessible and secured community use to meet current demand?

- **Seasonal pitch capacity:** One site shows a seasonal deficit, although collectively there is seasonal spare capacity of 527 matches in the borough as a whole. Seasonal spare capacity just at secured community access sites reduces to 283 match equivalent sessions.
- **Peak time pitch capacity:** Four sites show a peak time deficit, although this is managed by fixture scheduling. Peak usage is balanced at nine further sites and there is a collective peak time deficit of 2.0 match equivalent sessions in the borough as a whole. The collective peak time spare capacity just at secured sites reduces to a precise balance between supply and demand.

6.8.3 Is the accessible provision of suitable quality and appropriately maintained?

- **Quality:** All cricket pitches on secured sites with community use and used are 'good' or 'standard' quality, but changing facilities are rated as 'poor' at four sites.
- *Maintenance:* All club cricket pitches in the borough are appropriately maintained, although the quality of maintenance of some school pitches is generally lower than would be required to sustain use by external clubs.

6.8.4 What are the main characteristics of future supply and demand?

- **Population growth:** The borough's population is projected to increase by 22,380 to 177,523 people by 2031. This will represent an increase of 14.4% over the 2011 census figure.
- **Changes in demand:** Balancing past trends that identify falling demand against the target increases in participation suggests that projecting future need based on current demand patterns is a reasonable basis for forecasting.
- *Changes in supply:* There are no known development threats to any existing pitch sites, including those that are currently disused.
- **Existing spare capacity:** Existing collective seasonal spare capacity amounts to 527 match equivalents, which equates to 105 good quality grass wickets or nine artificial turf wickets. However, weekly peak time supply and demand are effectively balanced, which means that there is no current spare capacity.
- **Future needs:** Based on projected population growth, there will be additional demand from 11 extra cricket teams by 2031, which is equivalent to 22 good quality grass wickets (equivalent to three pitches) or one artificial turf wicket.

6.8.5 Is there enough accessible and secured provision to meet future demand?

There is sufficient accessible and secured provision to meet future demand at present, but additional capacity could be created in two ways:

- Utilising provision at the two sites with community access that are currently unused, which collectively comprise 16 grass and one artificial turf wicket.
- Enhancing capacity at existing secured club sites with community use and used, such as the addition of artificial turf wickets. This is preferable to creating new sites in housing developments in areas with no established teams.

6.9 Scenario Testing

6.9.1 Introduction

Based upon the key findings and issues identified above, a number of scenarios have been examined, to identify the optimum approach to addressing needs.

6.9.2 Scenario 1: Re-instating disused pitches

- Rationale: The pitches at Loose Cricket Club's former ground (ten grass wickets and one artificial wicket comprising 65 seasonal match equivalent sessions) and Ulcombe Cricket Club (six grass wickets comprising 18 seasonal match equivalent sessions) are both currently unused and it would therefore make sense to reinstate both facilities to meet additional future demand, rather than providing entirely new provision:
- Advantages: The advantages of this scenario are as follows:
 - Both pitches were recently abandoned due to localised falling demand, so could be reinstated at relatively low cost.
 - There is sufficient collective capacity at both sites to cater for the needs of up to 11 teams, which is the projected additional number of teams by 2031.
- *Disadvantages:* The disadvantages of this scenario are as follows:
 - With no established club at either site, new clubs would need to be formed from demand arising from new housing development. It is generally more difficult to organise a new club from scratch, as opposed to adding teams to a club with an established operational structure.
 - Re-instatement costs are likely to escalate the longer the facilities remain unused and given that the increase in demand will be gradual to 2031, future restoration may not be as economically viable as current restoration.
 - The Ulcombe pitch in particular is not well-located in relation to proposed new housing developments.

• **Conclusions:** Whilst this scenario offers some advantages, it would be preferable to pursue other options for enhancing local pitch capacity.

6.9.3 Scenario 2: Accessing pitches on education sites

- **Rationale:** A total of 40 grass wickets and six artificial grass wickets (collectively comprising 520 seasonal match equivalent sessions) are available for community use on school sites but are currently unused by external clubs. These represent one option for expanding current and future pitch capacity.
- Advantages: The advantages of this scenario are as follows:
 - The pitches already exist and in most cases there is established community use of other facilities at the respective sites.
 - There would be opportunities to establish closer school-club links if community-based clubs were playing on school sites.
- **Disadvantages:** The disadvantages of this scenario are as follows:
 - The quality of maintenance of most school pitches falls below the standard required for competitive club cricket.
 - None of the sites has a formal Community Use Agreement, so continued access would not be secured.
 - School cricket pitches are only available for a relatively short period during the summer term (April to July), whereas the club cricket season extends to September.
 - Schools use of the pitches reduces their effective capacity for community use to well below the theoretical 520 match equivalent sessions per season.
- *Conclusions:* The poor quality and limited availability of cricket pitches on school sites makes this scenario an inferior option to the other scenarios considered.

6.9.4 Scenario 3: Expanding capacity at existing sites

- **Rationale:** Accommodating the additional demand arising from housing at existing cricket pitch sites is the most effective, efficient and economic way of catering for extra participants. The type of measures that will improve capacity include the installation of artificial wickets, extending the existing pitch to include additional grass wickets, provision of an additional junior pitch on the current outfield (where there is sufficient space and expanding changing and ancillary facilities.
- *Advantages:* The advantages of this scenario are as follows:
 - The demand arising from new housing normally builds over a protracted period and it may be a period of years before there is sufficient critical mass to form a new club at a new site. Joining an existing club allows new members to be integrated immediately into an organised team set up.

- The established administrative structures of clubs at existing sites provide an effective operational model for managing cricket facilities, particularly the grounds maintenance implications.
- Expanding capacity at existing sites, is a more cost-effective way of accommodating additional demand than providing an entirely new facility, particularly given the large land take involved with cricket pitches.
- An influx of new members will secure the long-term viability of existing clubs.
- There is a wide geographical spread of clubs throughout the district, so implementing capacity improvements at sites that are closely related to the location of new housing developments is relatively straightforward.
- *Disadvantages:* The disadvantages of this scenario are as follows:
 - Because of the configuration of cricket pitches, only one wicket per site can be used for a game in the peak period, so even if overall site capacity is expanded, the ability to accommodate additional teams will depend upon scheduling activity outside of the peak periods.
 - Five sites do not have security of tenure so investing developer contributions in facility improvements without secured access would be problematic at those sites.
- **Conclusions:** Expanding the capacity of cricket pitches and ancillary facilities at established club sites in Maidstone should be considered as the default option for meeting the additional demand arising from new housing developments, unless site-specific issues are identified which establish that this is not feasible at particular sites, at which stage the option for new provision should be examined.

6.9.5 Scenario 4: Installing artificial wickets in parks

- Rationale: All the pitch sport governing bodies have developed and are promoting innovative and informal variations of their games, to attract new and lapsed participants. Cricket has developed shortened versions of the game (twenty over matches and 'Last Man Stands') and soft ball variants including tape ball cricket and has promoted play in non-formal pitch settings ('cage cricket' on multi-use games areas and casual play in parks). Installing artificial turf wicket at appropriate locations in parks and open spaces would provide for and encourage informal play.
- *Advantages:* The advantages of this scenario are as follows:
 - An artificial wicket can be installed at relatively low cost (£10,000) and can sustain high levels of use compared with natural grass.
 - Maintenance costs are minimal.
 - It would provide an 'entry level' route into cricket, either through informal casual participation or through promotional events run by cricket clubs.

- **Disadvantages:** The only disadvantage of this scenario is that facilities like artificial wickets in areas with unrestricted public access might be prone to vandalism and misuse.
- **Conclusions:** Providing artificial wickets in appropriate locations within parks and open spaces conforms with sports development trends in seeking to attract new and lapsed participants in informal settings.

6.10 Policy recommendations

6.10.1 Introduction

The recommendations in relation to cricket are made in the context of the National Planning Policy Framework (NPPF) which stipulates that existing open space including playing pitches, should not be built upon unless:

- An assessment has taken place which has clearly shown the open space to be surplus to requirements, or;
- The loss resulting from the proposed development would be replaced by equivalent or better provision in terms of quantity and quality, in a suitable location, or;
- The development is for alternative sport and recreation provision, the needs for which clearly outweighs the loss.

The following recommendations are arranged under the three main headings of 'protect', 'enhance' and 'provide'.

6.10.2 Protect

Recommendation 1 - Safeguarding existing provision: The Maidstone Playing Pitch Strategy comprises a robust and evidence-based assessment of current and future needs for cricket in the borough. The Strategy has identified a need for all current and disused cricket pitch sites to be retained, on the basis of the specific identified roles that each can play in delivering the needs of the sport in Maidstone both now and in the future. It is therefore recommended that existing planning policies continue to support the retention of all sites, based upon the evidence in the Playing Pitch Strategy. In the event that any pitch sites do become the subject of development proposals, this will only be permissible they are replaced and meet policy exception E4 of Sport England's Playing Fields Policy. This states that 'the playing field or playing fields which would be lost as a result of the proposed development must be replaced by a playing field or playing fields of an equivalent or better quality and of equivalent or greater quantity, in a suitable location and subject to equivalent or better management arrangements, prior to the commencement of development'.

Recommendation 2 - Security of tenure: The users of five of the 20 pitch sites with community use in Maidstone do not have security of tenure. Whilst most have occupied the respective sites for many years and are under no known threats of eviction, the absence of a long-term (minimum 25-year) lease makes it impossible for the clubs concerned to apply for external funding to improve their facilities. This will include the receipt of funds from developer contributions. It is therefore recommended that:

- Efforts are made to achieve security of tenure at the five sites without such status at present.
- Arrangements are reviewed at other sites where leases have less than 25-years to run, to extend the current periods.

6.10.3 Enhance

Recommendation 3 - Improving existing 'poor' quality provision: Four sites in the borough have pavilions and changing facilities that are rated as 'poor' quality and two sites have 'poor' quality practice nets. This reduces the quality of playing experience, may present child protection issues in relation to simultaneous adult and junior use of changing provision and may deter some potential participants. Subject to security of tenure issues, it is recommended that the clubs concerned should be supported to apply for external funding for facility enhancements, including the receipt of developer contributions (see below) where the usage capacity would be enhanced.

Recommendation 4 - Developer contributions (enhancements): Most of the additional demand for cricket arising from the proposed housing development in Maidstone to 2031, should be accommodated through enhancements to existing pitches and facilities. It is recommended that the site-specific action plan in the Maidstone Playing Pitch Strategy be used as the basis for determining facility enhancements that demonstrably relate to the scale and location of specific developments and that an appropriate level of financial contributions be sought under Section 106 or CIL arrangements, to cover the capital and revenue implications of the enhancements. To facilitate this, specific larger playing pitch projects should be listed as 'relevant infrastructure', under CIL Regulation 123.

6.10.4 Provide

Recommendation 5 - Artificial wickets for informal play: The provision of artificial turf wickets in MBC-owned parks and open spaces will encourage informal and casual participation in cricket and provide opportunities for an initial introduction to the game. It is therefore recommended that:

- Opportunities for providing artificial wickets are investigated in MBC-owned parks and open spaces, with particular attention paid to siting them in proximity to thoroughfares used by young people, to maximise visibility and accessibility.
- The provision of appropriately located artificial wickets is included within the open space obligations of developers, either through off-site financial contributions or direct on-site provision.

Recommendation 6 - Developer contributions (new provision): Some of the extra demand for cricket arising from the proposed housing development in Maidstone to 2031, will need to be accommodated through the provision of new pitches and facilities. It is recommended that the site-specific action plan in the Maidstone Playing Pitch Strategy be used as the basis for determining which proposed new facilities demonstrably relate to the scale and location of specific developments and that an appropriate level of financial contributions be sought under Section 106 or CIL arrangements, to cover their capital and revenue cost implications. To facilitate this, specific larger playing pitch projects should be listed as 'relevant infrastructure', under CIL Regulation 123.

6.11 Action Plan

6.11.1 Introduction

In the context of the high-level recommendations above, the tables below set out the cricket action plan to guide the implementation of the strategy. The abbreviations stand for MBC - Maidstone Borough Council, ECB - England and Wales Cricket Board and KC - Kent Cricket. The capital cost estimates are based upon Sport England's Facility Costs - Second Quarter of 2018' (2018).

6.11.2 Key strategic actions

Issues	Action	Lead	Partners	Cost estimates	Priority
Artificial wickets in	Identify suitable sites in MBC-	MBC	KC	£10,000 per wicket	High
MBC-owned parks	owned parks and open spaces for		ECB	_	
and open spaces	artificial wickets and install				
Securing developer	Ensure that policy provision is	MBC	Developers	-	High
contributions	made to secure developer				
	contributions towards new and				
	improved cricket facilities.				

6.11.3 Site specific actions

Site	Issues	Action	Lead	Partners	Cost estimates	Priority
Bearsted Green	Site overused in the peak period.	Expand pitch capacity with additional grass wickets.	Bearsted PC	Bearsted CC KC ECB	£50,000	High
Blue House Cricket Club	No security of tenurePoor quality changing facilities	Investigate security of tenure with landowner Improve pavilion	Landowner	Blue House Cricket Club KC ECB	£200,000 for improved pavilion	High
Detling Cricket Club	Poor quality changing facilities.	Improve pavilion	Detling Cricket Club	KC ECB	£200,000	High
East Sutton Cricket Club	Poor quality practice nets	Provide new practice nets	East Sutton PC	East Sutton Cricket Club KC ECB	£20,000	Medium
Headcorn Cricket Club	No current issues	No action required	-	-	-	-
Hollingbourne Cricket Club	Site overused in the peak period.	Expand pitch capacity with artificial grass wicket.	Hollingbourne Cricket Club	KC ECB	£10,000	High
Hunton Cricket Club	No current issues	No action required	-	-	-	-
Leeds and Broomfield CC	 No security of tenure Site overused seasonally and in the peak period 	Investigate security of tenure with landowner Expand pitch capacity with additional grass wickets.	Leeds Castle Estate	Leeds and Broomfield CC KC ECB	£50,000	High

Site	Issues	Action	Lead	Partners	Cost estimates	Priority
Lenham Cricket Club	Site overused in the peak period.	Expand pitch capacity with artificial grass wicket.	Lenham PC	Cricket Club KC ECB	£10,000	High
Linton Park Cricket Club	No security of tenureSite overused in the peak period	Investigate security of tenure with landowner Expand pitch capacity with additional grass wickets.	Leeds Castle Estate	Linton Park Cricket Club CC KC ECB	£50,000	High
Marden Cricket Club	No current issues	No action required	-	-	-	-
Otterden Place Cricket Club	No security of tenure	Investigate security of tenure with landowner	Landowner	Otterden Place CC	-	Medium
Rumwood Cricket Club	Poor quality changing facilities.	Improve pavilion	Rumwood CC	KC ECB	£200,000	High
Staplehurst Cricket Club	 Site overused seasonally Clubhouse development to extend capacity 	 Expand pitch capacity with additional grass or artificial grass wickets. Provide new clubhouse 	Staplehurst Cricket Club	KC ECB	£10,000 for extra wickets £600,000 for clubhouse	High
Stockbury Cricket Club	No current issues	No action required	-	-	-	-
Teston Cricket Club	No security of tenure	Investigate security of tenure with landowner	Landowner	Teston CC	-	Medium
The Booth Field	No current issues	No action required	-	-	-	-
The Mote Cricket Club	 Changing facilities need upgrading Poor quality practice nets 	Improve pavilionImprove practice nets	The Mote Trust	The Mote Cricket Club KC ECB	£200,000 to improve pavilion £20,000 for practice nets	High
West Farleigh Cricket Club	No current issues	No action required	-	-	-	-
Yalding Cricket Club	 Changing facilities need upgrading Practice nets needed to free up pitch use 	Improve pavilionProvide practice nets	Yalding PC	Yalding CC KC ECB	£200,000 to improve pavilion £20,000 for practice nets	High

7 RUGBY UNION NEEDS IN MAIDSTONE

7.1 Organisational context

- **Rugby Football Union:** The RFU is the governing body of the sport and supports the development of the game in Maidstone.
- **RFU-affiliated clubs:** There are two clubs based in the borough, who collectively field six adult teams, five junior teams and six mini-rugby teams.

7.2 Strategic context

7.2.1 National rugby facilities strategy

The RFUs National Facilities Strategy for Rugby Union in England 2013 - 2017' (2013) provides a framework for facility provision.

- Increase the provision of integrated changing facilities that are child friendly and can sustain concurrent male and female activity at the club.
- Improve the quality and quantity of natural turf pitches.
- Increase the number of Artificial Turf Pitches.
- Improve social, community and catering facilities, which can support diversification and the generation of additional revenues.
- Invest in facility upgrades which result in an increase in energy-efficiency, in order to reduce the running costs of clubs.

7.2.2 Neighbouring local authorities

Playing pitch strategies in neighbouring local authority areas identify cross-boundary issues:

Ashford

The Council is in the final stages of producing a new playing pitch strategy. Draft findings include:

- All current demand can be met from within existing provision.
- Four additional grass rugby pitches or one rugby-compliant artificial turf pitch will be required to meet the needs of anticipated population growth.
- There is no evidence of any imported rugby demand from Maidstone, nor any exported demand to Maidstone.

Medway

The council has an adopted strategy dating from 2012 which it plans to revise in 2018. The strategy identified:

- All current demand can be met from within existing provision.
- One additional pitch will be needed to meet extra demand by 2028.
- There is no evidence of any imported rugby demand from Maidstone, nor any exported demand to Maidstone.

Swale

The council has an adopted playing pitch strategy dating from 2015. It identifies:

- A current surplus of one adult and 2.8 mini-rugby pitches.
- Future demand by 2025 cab be accommodated by the existing spare capacity.
- There is no evidence of any imported rugby demand from Maidstone, nor any exported demand to Maidstone.

Tonbridge and Malling

The council does not have a playing pitch strategy but plans to draft one in the near future. Its most recent assessment states that:

- Rugby is 'much less well provided for than the country as a whole, which is a constraint on the growth of club rugby'.
- There is no evidence of any imported rugby demand from Maidstone, nor any exported demand to Maidstone.

Tunbridge Wells

• The council is finalising a playing pitch strategy in 2018. However, there is no evidence of any imported rugby demand from Maidstone, nor any exported demand to Maidstone.

7.2.3 Implications of the strategic context

The implications of the strategic context for rugby union in Maidstone are:

- **Existing deficits:** There are either identified surpluses or modest deficits in rugby pitch provision in neighbouring areas, which is likely to have no significant impact on provision within Maidstone.
- *Future deficits:* In all cases where a detailed assessment has been undertaken, rugby pitch shortfalls are projected to increase in the future. Artificial Grass Pitches may offer some additional capacity, but these need to comply with a specification based on World Rugby's Regulation 22 to accommodate competitive play and contact training.

7.3 Rugby Union demand

7.3.1 RFU-affiliated clubs and teams

The following clubs affiliate to the RFU:

Club	Home ground	Adult male teams	Adult female teams	Junior male teams	Junior female teams	Mini teams
Maidstone Rugby Club	Mote Park	5	0	5	0	6
Weavering Warriors RFC	Park Wood Recreation Ground	1	0	0	0	0
TOTALS	-	6	0	5	0	6

7.3.2 Demand trends

Sport England's 'Active People' survey national data for rugby union indicates that the percentage of adults (16+) who played rugby the four weeks prior to each survey has remained static in the period since 2005.

2005/6	2007/8	2008/9	2009/10	2010/1	2011/2	2012/3	2013/4	2014/5	2015/6	% Change
0.46%	0.56%	0.50%	0.46%	0.42%	0.42%	0.37%	0.43%	0.40%	0.46%	0.00%

7.3.3 Displaced demand

Displaced demand relates to play by teams or other users of playing pitches from within the study area which takes place outside of the area:

- Both the Maidstone-based rugby union clubs draw all their membership from within the borough.
- There is no evidence of imported demand to Maidstone from neighbouring areas.

7.3.4 Unmet demand

Unmet demand takes a number of forms:

- Teams may have access to a pitch for matches but nowhere to train or vice versa.
- Some pitches may be unavailable to the community.
- The poor quality and consequent limited capacity of pitches in the area and/or a lack of provision and ancillary facilities which meet a certain standard of play/league requirement.

Consultation with the local clubs indicated that the quality of pitches and facilities is appropriate to the standards of play and that there is currently sufficient capacity to accommodate some additional demand, should it arise.

7.3.5 Latent demand

Whereas unmet demand is known to currently exist latent demand is demand that evidence suggests may be generated from the current population should they have access to more or better provision. There are currently no women's or girl's rugby teams in Maidstone, although Maidstone Rugby Club has organised a female section in the recent past. It is likely that latent demand for women's rugby still exists in the borough and that the lack of spare pitch capacity is one factor inhibiting greater participation.

7.4 Rugby union supply in Maidstone

7.4.1 Quantity

Provision of rugby union pitches in Maidstone is set out below:

Available for community use and used:

Site	Address	Floodlit	Non-	Floodlit
		Pitches	floodlit	training
			pitches	areas
Mote Park	Willow Way, Maidstone ME15 7RN	1	2	1
Park Wood Recreation Ground	Bicknor Road, Maidstone ME15 9PS	0	1	0
TOTAL	-	1	3	1

Available for community use and not used:

Site	Site Address	
Lenham School	Ham Lane, Lenham ME17 2LL	1
Maidstone Grammar School	Barton Road, Maidstone ME15 7BT	2
New Line Learning Academy	Boughton Lane, Maidstone ME15 9QL	1
Oakwood Park Grammar School	Oakwood Park, Maidstone ME16 8AH	1
St Augustine Academy	Oakwood Park, Maidstone ME16 8AE	1
Simon Stock School	Oakwood Park, Maidstone ME16 0JP	1
The Maplesden Noakes School	Great Buckland, Maidstone ME16 0TJ	1
Valley Park School	Huntsman Lane, Maidstone ME14 5DT	1
TOTAL	1	9

Not available for community use:

Site	Address	Non-floodlit pitches	
Sutton Valance School	North St., Sutton Valance ME17 3NH	6	
Sutton Valence Prep. School	Chart Rd., Sutton Valance ME17 3RF	4	
TOTAL	-	10	

• **Not available as disused:** There are no rugby pitches that are available for community use and not used.

7.4.2 Grass pitch quality

The qualitative analysis involved visits to both rugby union sites with community use and used during the playing season, to undertake the sport-specific non-technical visual inspections produced by the RFU for Sport England's *Playing Pitch Strategy Guidance'* (2013). The assessment generated 'scores' for each site by evaluating the condition of:

- **Pitch drainage:** Inadequately naturally drained (scores D0), adequately naturally drained (scores D1) pipe drained (scores (D2) and pipe and slit drained pitches (scores D3).
- **Grounds maintenance:** Frequency of aeration, sand-dressing, fertilising, weed killing and chain harrowing. This generates scores of 'Poor' (M0), 'Adequate' (M1) and 'Good' (M2).

The scores for each rugby union pitch in Maidstone with community use and used are as follows. 'Good' ratings are highlighted in green and 'Adequate' in yellow.

Site	Drainage	Maintenance
Mote Park Pitch One	D2	M2
Mote Park Pitch Two	D1	M1
Mote Park Pitch Three	D1	M1
Park Road Recreation Ground	D1	M1

7.4.3 Grass pitch carrying capacity

The carrying capacity of grass pitches is related to their quality and is expressed as the number of 'match equivalent sessions' that can be accommodated each week. The *Playing Pitch Strategy Guidance*' indicates the following weekly carrying capacities for rugby union pitches:

Drainage	Maintenance		
	Poor	Standard	Good
Natural inadequate	0.5	1.0	2.0
Natural adequate	1.5	2.0	3.0
Pipe drained	1.75	2.5	3.25
Pipe and slit drained	2.0	3.0	3.5

The weekly collective carrying capacity of the rugby union pitches at each site with community use and used in Maidstone is as follows:

Site	Capacity	
Mote Park	5.0	
Park Road Recreation Ground	1.0	
TOTALS	6.0	

7.4.4 Changing quality

The quality of changing facilities at each rugby union site with community use and used was assessed in terms of changing accommodation for players and officials, disability access and building layout:

Site	Rating	Comments
Mote Park	Poor	The capacity of the changing facilities is inadequate if all pitches are in use
		and there is a lack of segregation for simultaneous adult and youth usage.
Park Road	Poor	The changing facilities are ageing and too small. There is no provision for
Recreation Ground		use by women or youth players.

7.4.5 Pitch maintenance

Pitch maintenance arrangements at the two sites with community use and used are as follows:

- *Mote Park:* Maidstone Rugby Club maintains the two pitches on the cricket ground part of the site, whilst the council's grounds maintenance contractor maintains the adjacent pitch on the leisure centre part of the site.
- **Park Road Recreation Ground:** The pitch is maintained by the council's grounds maintenance contractor.

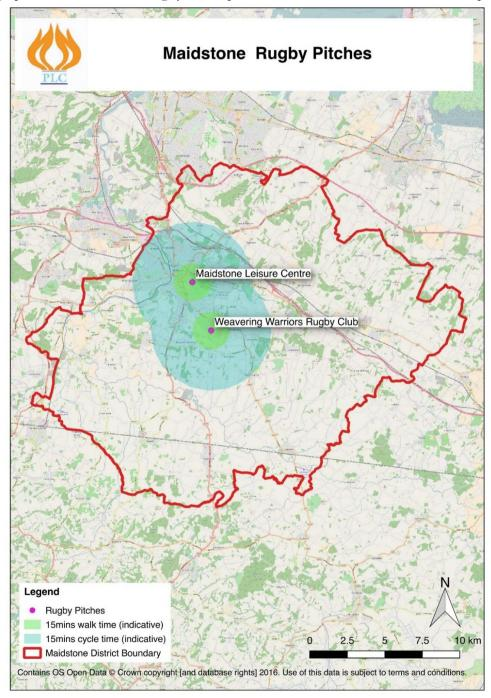
7.4.6 Ownership, management and security of access

Neither of the rugby clubs has security of tenure at their home sites.

Site	Ownership	Management	Security of access
Mote Park	The Mote Trust	The Mote Trust	Unsecured
Park Road Recreation Ground	Maidstone BC	Maidstone BC	Unsecured

7.4.7 Geographical distribution

The geographical distribution of rugby union pitches in Maidstone is set out in the map below.



7.4.8 The views of stakeholders on pitch supply

Consultation with the RFU's Regional Facilities Manager and Rugby Development Officer identified the following key issues in relation to Maidstone:

- Maidstone Rugby Club: The Club was founded in 1880 and has played at its current ground at Mote Park since the early 1950s under an arrangement with the Mote Cricket Club. The RFU supported the club by funding for floodlights on their training pitch. The club is negotiating with the Mote Trust to extend its lease, but in the long term is seeking a purpose-built rugby centre on a different site. The RFU's view is that pitches, especially the training ground, are overplayed. As a result, pitches other than the main pitch are deteriorating. Changing accommodation at Mote Park does not meet modern standards for space, provision for female players and officials, disabled access and the ability to separate adult and junior players
- Weavering Warriors RFC: The club was established in 2004 with a single league team playing in the Premier 2 division of the Kent Rural League and occasional 2nd XV who play friendlies. It has no junior section. At present, it has no security of tenure at its home ground at Park Wood Recreation Ground which is an obstacle to their long-term ability to grow.

Consultation with affiliated rugby clubs identified the following issues in relation to Maidstone:

- *The local demand profile:* Both clubs report increased membership over the last two years, although the women and girls' sections at Maidstone RFC have declined.
- Maidstone RFC: The club leases its main home ground from the Mote Cricket Club, which holds the ground in trust. The rugby club's lease has expired and it is currently negotiating a five-year extension. In the medium term, the club would like to move to new, wholly owned premises and it is actively investigating options at present. The club also hires pitches from time to time from Maidstone Council at Mote Park
- **Weavering Warriors:** The club plays at the council-owned recreation ground at Park Road. It would like to secure a lease on the ground but has not yet been able to do so.

7.5 The implications for rugby union in Maidstone

Analysis of local supply of rugby union pitches in Maidstone indicates the following:

- The two sites with community use and used are both served by poor standard changing facilities, which are particularly poorly suited to accommodating use by women and juniors.
- There are nine further pitches on school sites that are available for community use, but which are unused. This is primarily because of the cohesive nature of club rugby, which generally favours a single site delivery model.
- Neither of the key sites has secured community use, which hampers the ability of both clubs to secure external investment for facilities improvements.

7.6 Assessment of current needs

To assess whether the current supply of pitches is adequate to meet existing demand an understanding of the situation at all sites available to the community needs to be developed. This is achieved by providing a brief overview for each site, which comprises:

- A comparison between the carrying capacity of a site and how much demand currently takes place there. The carrying capacity of a site is defined as the amount of play it can regularly accommodate without adversely affecting its quality and use. Demand is defined in terms of the number of 'match equivalent sessions' at each site.
- An indication of the extent to which pitches are being used during their peak periods.

The site overviews identify the extent to which pitches are

- **Being overplayed:** Where use exceeds the carrying capacity (highlighted in red in the table below).
- **Being played to the level the site can sustain:** Where use matches the carrying capacity.
- **Potentially able to accommodate some additional play:** Where use falls below the carrying capacity.

As per RFU guidance, rugby pitch capacity, demand and the resultant balance are expressed as 'match equivalent' sessions, both weekly and at peak times.

Site	Pitches	Users	Weekly	Weekly	Weekly	Peak	Peak	Peak
			capacity	demand	balance	capacity	demand	balance
Mote Park	3	Maidstone RFC	4.5	4.5	-0.5	3.0	5.5	-2.5
Park Road Rec.	1	Weavering Warriors RFC	1.0	1.0	Balanced	1.0	0.5	+0.5

The key findings are:

- The weekly supply and demand figures at Mote Park both indicate a deficit, but there is a small peak demand surplus at Park Road Recreation Ground.
- The floodlit training area at Mote Park adds some capacity to the three formal pitches at that site.

7.7 Assessment of future needs

7.7.1 Population growth

MBC's 'Strategic Housing Market Assessment' (2015) confirmed the objectively assessed housing need for the borough over the period 2011 to 2031 as 17,660 dwellings. Of these 8,335 have already been built or granted planning permission. This scale of development will increase the borough's population by 22,380 to 177,523 people by 2031. This will represent an increase of 14.4% over the 2011 census figure.

7.7.2 Potential changes in demand

Sport England's 'Active People' survey national data for rugby union indicates that the percentage of adults who played rugby the four weeks prior to each survey has remained static in the period since 2005. This suggests that projecting needs based on current demand patterns is a reasonable basis for forecasting.

7.7.3 Site-specific pressures

Maidstone Borough Council needs to identify sites upon which it can deliver its housing targets. Whilst planning policy offers protection to playing pitches, any sites that do not currently accommodate formal rugby activity may be vulnerable unless it can be proved that they are needed to accommodate existing or future shortfalls in supply, or serve some other green space functions.

7.7.4 Potential changes in supply

Maidstone Rugby Club has aspirations to move from its current site, which is owned by the Mote Trust and is shared with the Mote Cricket Club, to a dedicated rugby facility with additional pitch capacity. However, no specific site has yet been identified.

7.7.5 Existing spare capacity

There is no collective peak time spare capacity, with a deficit at Mote Park only partially offset by a surplus at Park Road Recreation Ground.

7.7.6 Future rugby pitch needs

Future rugby pitch needs are modelled below using 'Team Generation Rates' (TGRs), which identify how many people in a specified age group in the borough are required to generate one team. These are then applied to projected changes in population to identify the likely number of teams in the future.

- Team numbers are based on the participation data supplied by the RFU.
- The extra pitches calculation is based upon the weekly capacity of a pipe-drained grass pitch with standard maintenance.

Team type	Age	Current	Current	TGR	Population	Teams	Extra	Extra
	range	population	teams		2031	<i>2031</i>	teams	pitches
Adult males	19-45	26,660	6	1: 4,443	30,499	7	1	0.5
Adult females	19-45	27,467	0	-	31,422	0	0	0
Junior males	13-18	5,282	5	1: 1,056	6,043	6	1	0.5
Junior females	13-18	5,304	0	-	6,068	0	0	0
Mini-rugby (mixed)	7-12	11,200	6	1: 1,887	12,813	8	2	0.5

7.8 Key findings and issues

7.8.1 What are the main characteristics of current supply and demand?

- **Women and girls rugby:** Despite a number of past initiatives to develop women and girls rugby in the borough, none has resulted in sustainable teams. In part, this reflects the lack of pitch capacity, but the quality and layout of changing facilities at both clubs is also an inhibiting factor.
- **Pitch capacity:** The existing grass pitches are currently used to their sustainable capacity in the peak periods. Pitch drainage and maintenance could be improved to enhance overall weekly capacity, but this would not solve the issue of the deficit in the peak demand period.

7.8.2 Is there enough accessible and secured community use to meet current demand?

There is some limited weekly spare capacity, but supply and demand are balanced in the peak periods. Neither site has secured community access for either rugby club.

7.8.3 Is the accessible provision of suitable quality and appropriately maintained?

Three of the four pitches with community use and used are of 'standard' quality, which is appropriate to the nature of their use. The changing facilities at both sites are rated as poor quality and each has limited capacity to accommodate female and youth players.

7.8.4 What are the main characteristics of future supply and demand?

- **Population growth:** The population of the borough is projected to increase by 22,380 people by 2031. This represents an increase of 14.4% over the 2011 census figure.
- **Changes in demand:** The projected increase in population will generate one additional adult male team, one junior male team and two mixed mini-rugby teams by 2031.
- Changes in supply: There are no known prospective changes in rugby pitch supply, although neither club has security of tenure of their respective sites so access could, in theory be withdrawn.
- Existing spare capacity: There is no current spare pitch capacity.
- Future needs: Additional future needs equate to demand for 1.5 extra rugby pitches.

7.8.5 Is there enough accessible and secured provision to meet future demand?

There is insufficient accessible and secured provision to meet future demand at present, but additional capacity could be created in five ways:

- Enhancing the carrying capacity of the existing grass rugby pitches, with drainage and maintenance improvements.
- Converting one or more of the under-utilised adult football pitches at Mote Park to rugby.

- Achieving security of tenure at the two existing sites, to at least secure current provision.
- Negotiating secured access to existing rugby pitches on school sites in the borough, although this would be the least satisfactory option from the point of view of the operational cohesiveness of single site rugby club operations.
- Installing a World Rugby Regulation 22-compliant artificial grass pitch (which could also cater for local rugby league and American football needs).

7.9 Scenario Testing

7.9.1 Introduction

Based upon the key findings and issues identified above, a number of scenarios have been examined, to identify the optimum approach to addressing needs.

7.9.2 Scenario 1: Enhancing grass pitch carrying capacity

- **Rationale:** Improving the drainage and maintenance of the existing pitches could theoretically add capacity equivalent to 8.0 weekly match equivalents sessions.
- **Advantages:** The advantage of this scenario is that improvements could be made at the existing sites.
- **Disadvantages:** The disadvantages of this scenario are as follows:
 - The overall weekly carrying capacity would be increased but peak-time demand is defined by the number, rather than the quality of pitches and this would be unaffected by the quality improvements.
 - The increased costs with a more intensive grounds maintenance regime may be unaffordable for a single team club like Weavering Warriors.
 - The lack of security of tenure at both sites would make it difficult to secure external funding for the improvements.
- **Conclusions:** It would be preferable to pursue other options for enhancing local pitch capacity.

7.9.3 Scenario 2: Converting football to rugby pitches at Mote Park

- **Rationale:** There is some spare capacity at adult football pitches at Mote Park, so converting one pitch to rugby would improve capacity adjacent to Maidstone Rugby Club's site.
- *Advantages:* The advantages of this scenario are as follows:
 - The conversion of a football pitch to rugby could be achieved relatively cheaply, without detriment to current football needs.

- The extra pitch would enhance peak-time capacity by 1.0 match equivalent, which is where the greatest deficit exists at present.
- This would offer a straightforward temporary solution that would not compromise Maidstone Rugby Club's desire to move from the site in the medium term by investing in a high-cost solution.
- *Disadvantages:* The disadvantages of this scenario are as follows:
 - The peak-time deficit at Mote Park is 2.5 match equivalents, so the provision of one extra pitch would not solve all Maidstone Rugby Club's needs.
 - The pitch is likely to be needed to meet increasing demand for football in the future, unless alternative provision is made.
- *Conclusions:* This offers a pragmatic short-term solution to meeting some of Maidstone Rugby Club's immediate needs.

7.9.4 Scenario 3: Security of tenure at existing sites

- **Rationale:** The absence of security of tenure at both sites is an impediment to long-term planning for both clubs, so achieving a long-term lease would overcome this. The loss of rugby use of both the current sites would place the future of both clubs in jeopardy.
- **Advantages:** The advantages of this scenario are that both clubs could plan for the future with greater certainty and apply for external funding for pitch and facility improvements.
- **Disadvantages:** The disadvantages of this scenario are as follows:
 - Mote Park is not an ideal site for Maidstone Rugby Club because of the shortage of pitch capacity and inadequate changing facilities. Seeking long-term security of tenure at a sub-optimal site would therefore not best serve their needs, providing that a better alternative site can be identified.
 - Maidstone Borough Council may be reluctant to grant a long-term lease to Weavering Warriors at Park Road Recreation Ground, although subject to some investment in improving the pitch and changing facilities, the site would meet the club's current and future needs.
- Conclusions: The constraints of the Mote Park site mean that it cannot meet all of Maidstone Rugby Club's needs, so seeking security of tenure at the site would not be a sensible priority. However, security of tenure at Park Road Recreation Ground would allow Weavering Warriors the scope to seek funding bids for improved provision at a site that could meet their long-term needs.

7.9.5 Scenario 4: Securing access to school rugby pitches

• **Rationale:** There are nine rugby pitches on school sites, several of which have community access for other pitch sport users. It would be sensible to investigate whether these pitches might offer an alternative means of expanding local pitch capacity.

- Advantages: The advantages of this scenario are as follows:
 - The pitches are already there, so would require little or no investment to facilitate community use.
 - Several of the schools already accommodate community use for other pitch sports.
- *Disadvantages:* The disadvantages of this scenario are as follows:
 - Spreading matches and/or training across more than one site would threaten the cohesiveness of club operations.
 - Some schools only mark out rugby pitches for a single term, so their availability would be time-limited within the rugby season.
- Conclusions: There is little current appetite from either of the local rugby clubs to access school rugby pitches, mainly because of the single site with a clubhouse model of operation favoured by most clubs.

7.9.6 Scenario 5: Provision of a rugby-compliant artificial grass pitch

- **Rationale:** Artificial grass pitches that are compliant with the World Rugby Regulation 22 specification can be used for rugby training and matches. As all-weather floodlit facilities, they can accommodate a least 35-hours per week of peak-time usage. Current collective demand in Maidstone for 21 hours of use per week could thus be accommodated with flexible programming, as could the additional 7 hours per week of projected future demand.
- *Advantages:* The advantages of this scenario are as follows:
 - All local rugby demand could be accommodated at a single pitch site.
 - There would be sufficient spare capacity also to accommodate local rugby league and American Football needs.
- **Disadvantages:** The disadvantages of this scenario are as follows:
 - Neither of the current rugby club sites would be physically suitable to accommodate an artificial grass pitch (and neither has security of tenure), so a new site would need to be identified.
 - The capital cost of provision is high in the order of £850,000.
- **Conclusions:** Further feasibility work would need to be undertaken to establish whether this option is viable, but it might provide one operational model for Maidstone Rugby Club in particular to consider in relation to its proposed ground move.

7.10 Policy recommendations

7.10.1 Introduction

The recommendations in relation to rugby union are made in the context of the National Planning Policy Framework (NPPF) paragraph 74, which stipulates that existing open space including playing pitches, should not be built upon unless:

- An assessment has taken place which has clearly shown the open space to be surplus to requirements, or;
- The loss resulting from the proposed development would be replaced by equivalent or better provision in terms of quantity and quality, in a suitable location, or;
- The development is for alternative sport and recreation provision, the needs for which clearly outweighs the loss.

The following recommendations are arranged under the three main headings of 'protect', 'enhance' and 'provide'.

7.10.2 Protect

Recommendation 1 - Safeguarding existing provision: The Maidstone Playing Pitch Strategy comprises a robust and evidence-based assessment of current and future needs for rugby union in the borough. The Strategy has identified a need to increase local rugby pitch capacity and to this extent, it will be important for both current community used rugby pitch sites to be retained. However, there are issues relating to the suitability of both sites and the options for moving to sites with security of tenure and additional capacity are being investigated. It is therefore recommended that existing planning policies continue to support the retention of all sites, based upon the evidence in the Playing Pitch Strategy. In the event that proposals to move rugby pitches from the sites do come forward, this will only be permissible they are replaced and meet policy exception E4 of Sport England's Playing Fields Policy. This states that 'the playing field or playing fields which would be lost as a result of the proposed development must be replaced by a playing field or playing fields of an equivalent or better quality and of equivalent or greater quantity, in a suitable location and subject to equivalent or better management arrangements, prior to the commencement of development'.

Recommendation 2 - Security of tenure: Neither of the rugby pitch sites with community use in Maidstone has security of tenure. Whilst this is less of an issue at Mote Park, where Maidstone Rugby Club is actively seeking to move, it is more significant for Weavering Warriors. Whilst there are no known threats of eviction, the absence of a long-term (minimum 25-year) lease makes it impossible for the club to apply for external funding to improve the facilities at Park Road Recreation Ground. This will include the receipt of funds from developer contributions. It is therefore recommended that:

- Efforts are made to achieve security of tenure at Park Road Recreation Ground
- Adequate security of tenure should be a condition at any site to which Maidstone Rugby Club might move.

7.10.3 Enhance

Recommendation 3 - Improving existing 'poor' quality provision: Both club sites in the borough have pavilions and changing facilities that are rated as 'poor' quality. This reduces the quality of playing experience and may deter some potential participants. Subject to resolving the security of tenure issues, it is recommended that both clubs concerned should be supported to apply for external funding for facility enhancements, including the receipt of developer contributions (see below) where the usage capacity would be enhanced. In the case of Maidstone Rugby Club, this is likely to involve provision at a new site.

Recommendation 4 - Developer contributions (enhancements): Some of the additional demand for rugby arising from the proposed housing development in Maidstone to 2031, should be accommodated through enhancements to provision at the rugby club sites. It is recommended that the action plan in the Maidstone Playing Pitch Strategy be used as the basis for determining facility enhancements that demonstrably relate to the scale and location of specific developments and that an appropriate level of financial contributions be sought under Section 106 or CIL arrangements, to cover the capital and revenue implications of the enhancements To facilitate this, specific larger playing pitch projects should be listed as 'relevant infrastructure', under CIL Regulation 123.

7.10.4 Provide

Recommendation 5 - New facilities: Given the lack of capacity at its current site and the limited options at Mote Park to improve the situation, Maidstone Rugby Club is actively seeking to find a new site where it can provide better quality facilities with sufficient capacity to cater for existing and future needs. It is therefore recommended that the club be supported in their efforts.

Recommendation 6 - Developer contributions (new provision): Some of the extra demand for rugby arising from the proposed housing development in Maidstone to 2031, will need to be accommodated through the provision of new pitches and facilities. It is recommended that the action plan in the Maidstone Playing Pitch Strategy be used as the basis for determining which proposed new facilities demonstrably relate to the scale and location of specific developments and that an appropriate level of financial contributions be sought under Section 106 or CIL arrangements, to cover their capital and revenue cost implications. To facilitate this, specific larger playing pitch projects should be listed as 'relevant infrastructure', under CIL Regulation 123.

7.11 Action Plan

7.11.1 Introduction

In the context of the high-level recommendations above, the tables below set out the rugby union action plan to guide the implementation of the strategy. The abbreviations stand for MBC - Maidstone Borough Council and RFU - Rugby Football Union. The capital cost estimates are based upon Sport England's Facility Costs - Second Quarter of 2018' (2018).

7.11.2 Key strategic actions

Issues	Action	Lead	Partners	Cost estimates	Priority
Securing developer	Ensure that policy provision is	MBC	Rugby Clubs	-	High
contributions	made to secure developer				
	contributions towards new and				
	improved rugby facilities.				

7.11.3 Site specific actions

Site	Issues	Action	Lead	Partners	Cost estimates	Priority
Maidstone Rugby Club	 No security of tenure Poor quality changing facilities Site overused in the peak period 	Investigate alternative sites. Obtain secured tenure at preferred site. Provide new pitches clubhouse and ancillary facilities with increased capacity.	Maidstone RFC	MBC RFU	TBA	High
Weavering Warriors Rugby Club	No security of tenurePoor quality changing facilities	Investigate security of tenure Provide new or improved changing facilities	Weavering Warriors Rugby Club	MBC RFU	£350,000	High

8 RUGBY LEAGUE NEEDS IN MAIDSTONE

8.1 Organisational context

- **Rugby Football League:** The RFL is the governing body of the sport and supports the development of the game in Maidstone.
- London Rugby League Foundation: The Foundation is a charitable trust established to increase participation and engagement in rugby league in London and the surrounding counties. The Foundation supports the development of rugby league in Maidstone.
- Invicta Panthers RLC: Invicta Panthers is the only rugby league club in the borough and currently fields one adult team, two junior teams and two mini-rugby teams. The Club is based at the New Line Learning Academy in Maidstone.

8.2 Strategic context

8.2.1 National rugby league facilities strategy

The RFL's 'Community Rughy League Facilities Strategy - England' (2011) sets out the priorities and targets for developing facilities provision.

- The need for clubs to acquire security of tenure to secure grant funding.
- The need to improve club management.
- The need to improve pitch and clubhouse quality.
- The need to access economically priced '3G' pitches.
- The need to develop the appropriate facilities to develop the game in primary and secondary schools.

The RFL is currently commissioning a new national strategy to lead its facilities development programme. This is seeking to maximise the anticipated legacy arising from them winning the rights to stage the 2021 World Cup. As part of the award the RFL have secured a £10 million capital legacy infrastructure fund which should enable investment into the community game. However, Maidstone lies outside what the RFL's 'Emerging Affinity Areas' and it therefore unlikely that any investment will be made in the borough.

8.2.2 Neighbouring local authorities

The situation regarding rugby league in neighbouring boroughs is as follows:

Ashford

There is no rugby league activity in the borough.

Medway

The Medway Dragons RLC is based at the Garrison Stadium in Gillingham and runs one adult and six junior teams.

Swale

There is no rugby league activity in the borough.

Tonbridge and Malling

There is no rugby league activity in the borough.

Tunbridge Wells

There is no rugby league activity in the borough.

8.2.3 Implications of the strategic context

Rugby league is a minority pitch sport in Kent, but the Invicta Panthers provide local opportunities to play the game. Their lack of security of tenure of the pitch they use at the New Line Learning Academy runs counter to the RFL's strategic objectives for club facilities.

8.3 Rugby League demand

8.3.1 RFL-affiliated clubs and teams

Invicta Panthers RLC affiliates to the RFL:

Club	Home ground	Adult male	Adult female	Junior male	Junior female	Mini teams
		teams	teams	teams	teams	
Invicta Panthers RLC	New Line Learning Academy	1	0	2	0	2

8.3.2 Demand trends

• **National trends:** Sport England's 'Active People' survey national data for rugby union indicates that the percentage of adults (16+) who played rugby league in the four weeks prior to each survey has fallen in the period since 2005.

2005/06	2013/14	2014/15	2015/16	% Change
0.18%	0.09%	0.09%	0.12%	-0.06%

• **Local trends:** Invicta Panthers has been established for only three years and has 150 juniors and 40 adult members. Membership has increased steadily year-on-year.

8.3.3 Displaced demand

Almost all of the Invicta Panthers membership is drawn from within Maidstone borough and there is no evidence of exported demand to the Medway Dragons club.

8.3.4 Unmet demand

Unmet demand takes a number of forms:

Teams may have access to a pitch for matches but nowhere to train or vice versa.

- Some pitches may be unavailable to the community.
- The poor quality and consequent limited capacity of pitches in the area and/or a lack of provision and ancillary facilities which meet a certain standard of play/league requirement.

The pitch used by Invicta Panthers at New Line Learning Academy is poor quality and the site lacks any ability to generate revenue through the sale of refreshments. The London Rugby League Foundation advocates the need for a training pitch to supplement match play and this is not available at the current site. These deficiencies have hampered the further expansion of the club and therefore there is some local unmet demand.

8.3.5 Latent demand

Whereas unmet demand is known to currently exist, latent demand is demand that evidence suggests may be generated from the current population should they have access to more or better provision. The current facility deficiencies outlined above suggest that there is an element of latent demand within the local population, that would be realised with more and better provision.

8.4 Rugby league pitch supply

8.4.1 Quantity

Provision of rugby league pitches in Maidstone is set out below:

Available for community use:

Site	Address	Non-floodlit pitch	
New Line Learning Academy	Boughton Lane, Maidstone ME15 9QL	1	

- Available for community use and not used: There are no rugby league pitches that are available for community use and not used.
- **Not available for community use:** There are no rugby league pitches that are not available for community use.
- **Not available as disused:** There are no rugby league pitches that are not available for community use because they are disused.

8.4.2 Pitch quality

The qualitative analysis involved visits to both rugby union sites with community use and used during the playing season, to undertake the sport-specific non-technical visual inspections produced by the RFL for Sport England's *Playing Pitch Strategy Guidance'* (2013). The assessment generated 'scores' for each site by evaluating the condition of:

• **Pitch drainage:** Inadequately naturally drained (scores D0), adequately naturally drained (scores D1) pipe drained (scores (D2) and pipe and slit drained pitches (scores D3).

• **Grounds maintenance:** Frequency of aeration, sand-dressing, fertilising, weed killing and chain harrowing. This generates scores of 'Poor' (M0), 'Adequate' (M1) and 'Good' (M2).

The scores for the pitch at the New Line Learning Academy are as follows.

Site	Drainage	Maintenance
New Line Learning Academy	D 0	M1

8.4.3 Pitch carrying capacity

The carrying capacity of grass pitches is related to their quality and is expressed as the number of 'match equivalent sessions' that can be accommodated each week. The *Playing Pitch Strategy Guidance*' indicates the following weekly carrying capacities for rugby pitches:

Drainage	Maintenance				
	Poor	Standard	Good		
Natural inadequate	0.5	1.0	2.0		
Natural adequate	1.5	2.0	3.0		
Pipe drained	1.75	2.5	3.25		
Pipe and slit drained	2.0	3.0	3.5		

The weekly carrying capacity of the pitch at the New Line Learning Academy is therefore 1.0 match equivalent session.

8.4.4 Changing quality

The quality of changing facilities the New Line Learning Academy was assessed terms of changing accommodation for players and officials, disability access and building layout and were rated as 'good' quality.

8.4.5 Pitch maintenance

The pitch is maintained by the New Line Learning Academy.

8.4.6 Pitch hire charges

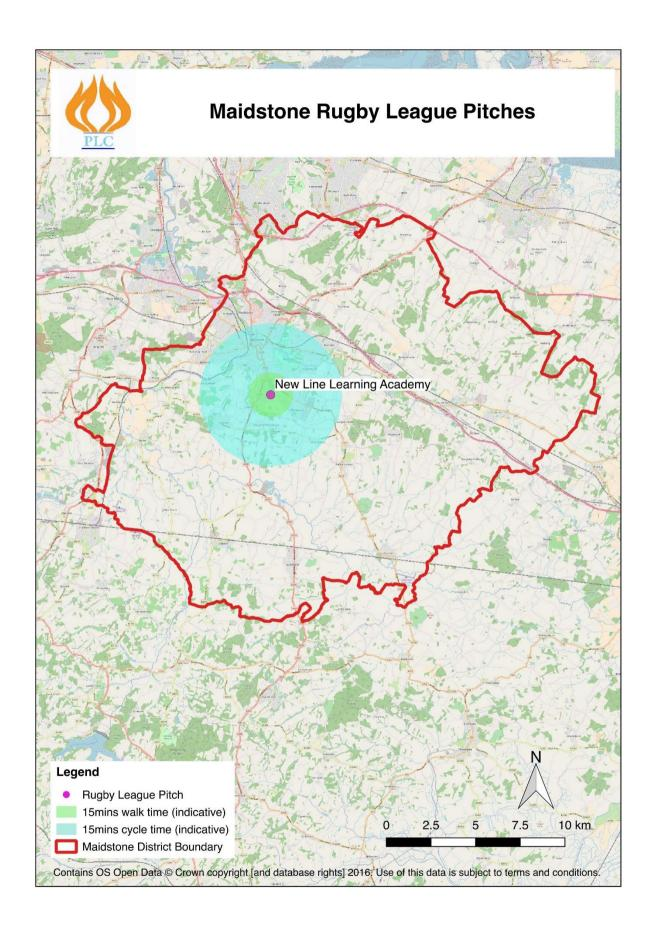
The Invicta Panthers pay £40 to hire the pitch for each 2.5 hour session.

8.4.7 Ownership, management and security of access

Site	Ownership	Management	Security of access
New Line Learning Academy	New Line Learning	New Line Learning	Unsecured
	Academy	Academy	

8.4.8 Geographical distribution

To location of the rugby league pitch in Maidstone is set out in the map below. The single site is located relatively centrally to the borough.



8.4.9 The views of stakeholders on pitch supply

Consultation with the London Rugby League Foundation's Director identified the following key issues in relation to Maidstone:

- **Local demand:** Invicta Panthers are a young, enthusiastic and ambitious club with a senior team supported by a strong youth programme. The playing season is March to July
- Facilities priorities: Current requirements are for secured access to a competition pitch and training pitch. This will allow the club to grow organically and in the long term look to acquire its own facilities

Consultation with Invicta Panthers RLC identified the following issues in relation to Maidstone:

- *Current facilities:* The club uses the New Line Learning Academy pitch for both training and matches. The pitch is uneven and rated by the club as poor. Plans by the Academy to develop an artificial grass pitch for rugby league and American football have been put on hold.
- Future facilities: The club would ideally like to secure a home site with a clubhouse to act as a base and to sell refreshments. It had found what it considered an ideal site at Boughton Monchelsea Recreation Ground, although this is opposed by the Parish Council which owns the site, on the grounds of inadequate car parking. The Club is also looking to establish a wheelchair rugby league team at a sports hall in the borough.

8.5 The implications for rugby league in Maidstone

Analysis of local supply of rugby league pitches in Maidstone indicates the following:

- The New Line Learning Academy pitch is inadequate to meet the current needs of the Invicta Panthers.
- Unmet and latent demand is equivalent to one more adult team, one junior team and one mini-rugby team.
- The quality of the pitch is poor and the site does not have secured community access.

8.6 Assessment of current needs

To assess whether the current supply of pitches is adequate to meet existing demand an understanding of the situation at all sites available to the community needs to be developed. This is achieved by providing a brief overview for each site, which comprises:

- A comparison between the carrying capacity of a site with how much demand currently takes place there. The carrying capacity of a site is defined as the amount of play it can regularly accommodate without adversely affecting its quality and use. Demand is defined in terms of the number of 'match equivalent' sessions at each site.
- An indication of the extent to which pitches are being used during their peak periods.

The site overviews identify the extent to which pitches are

- **Being overplayed:** Where use exceeds the carrying capacity (highlighted in red in the table below).
- **Being played to the level the site can sustain:** Where use matches the carrying capacity (highlighted in yellow in the table below).
- **Potentially able to accommodate some additional play:** Where use falls below the carrying capacity.

As per RFL guidance, rugby pitch capacity, demand and the resultant balance are expressed as 'match equivalent sessions', both weekly and at peak times.

Site	Pitches	Users	Weekly	Weekly	Weekly	Peak	Peak	Peak
			capacity	demand	balance	capacity	demand	balance
New Line Learning	1	Invicta Panthers	1.0	3.0	-2.0	1.0	2.0	-1.0
Academy		RLC						

8.7 Assessment of future needs

8.7.1 Population growth

MBC's 'Strategic Housing Market Assessment' (2015) confirmed the objectively assessed housing need for the borough over the period 2011 to 2031 as 17,660 dwellings. Of these 8,335 have already been built or granted planning permission. This scale of development will increase the borough's population by 22,380 to 177,523 people by 2031. This will represent an increase of 14.4% over the 2011 census figure.

8.7.2 Potential changes in demand

Sport England's 'Active People' survey national data for rugby league indicates that the percentage of adults who played rugby league in the four weeks prior to each survey has fallen in the period since 2005.

2005/06	2013/14	2014/15	2015/16	% Change
0.18%	0.09%	0.09%	0.12%	-0.06%

However, there is local evidence of both unmet and latent demand, equivalent to one adult, one junior and one mini-rugby team and this demand should be factored in to assessments of current and future needs.

8.7.3 Site-specific pressures

The overuse of the grass pitch at the New Line Learning Academy will prevent it from accommodating additional future demand without increases in capacity. This could be achieved through improved grass pitch quality (which would be unlikely to provide sufficient capacity), or the provision of an artificial turf pitch (which if floodlit and compliant with the relevant RFL performance specification, would meet all needs).

8.7.4 Potential changes in supply

There are no known potential changes to rugby league pitch supply, although the Academy's proposal for an artificial grass pitch would provide sufficient capacity for all the needs of the Invicta Panthers.

8.7.5 Existing spare capacity

There is no spare capacity at present.

8.7.6 Future pitch needs

Future rugby league pitch needs are modelled below using 'Team Generation Rates' (TGRs), which identify how many people in a specified age group in the borough are required to generate one team. These are then applied to projected changes in population to identify the likely number of teams in the future. The team numbers include an assessment of the additional teams that would be generated if identified unmet and latent demand were met, to give a more accurate representation of local demand levels:

Team type	Age	Current	Current	TGR	Population	Teams	Extra	Extra
	range	population	teams		2031	2031	teams	pitches
Adult males	19-45	26,660	2	1: 13,330	30,499	2	0	0
Adult females	19-45	27,467	0	-	31,422	0	0	0
Junior males	13-18	5,282	3	1: 1,321	6,043	5	2	1.0
Junior females	13-18	5,304	0	-	6,068	0	0	0
Mini-rugby (mixed)	7-12	11,200	3	1: 2,800	12,813	5	2	0.5

8.8 Key findings and issues

8.8.1 What are the main characteristics of current supply and demand?

The poor quality of the pitch at the New Line Learning Academy means that it is already being used to beyond its sustainable capacity to accommodate existing expressed demand. Latent and unmet demand collectively amounts to one further adult, one junior and one mini-rugby team.

8.8.2 Is there enough accessible and secured community use to meet current demand?

There is insufficient grass pitch capacity to meet current needs and community use of the pitch is also unsecured.

8.8.3 Is the accessible provision of suitable quality and appropriately maintained?

The grounds maintenance schedule at the New Line Learning Academy is not currently adequate to sustain current levels of rugby league usage.

8.8.4 What are the main characteristics of future supply and demand?

- **Population growth:** The population of the borough is projected to increase by 22,380 people by 2031. This represents an increase of 14.4% over the 2011 census figure.
- **Changes in demand:** The projected increase in population will generate one additional adult male team, two junior male teams and two mixed mini-rugby teams by 2031.
- Changes in supply: There are no known potential changes to rugby league pitch supply, although the Academy's proposal for an artificial grass pitch would provide sufficient capacity for all the needs of the Invicta Panthers.
- Existing spare capacity: There is no current spare pitch capacity.
- *Future needs:* Additional future needs equate to demand for an additional 1.5 rugby league pitches.

8.8.5 Is there enough accessible and secured provision to meet future demand?

There is insufficient accessible and secured provision to meet future demand at present, but additional capacity could be created in four ways:

- Converting one or two adult football pitches with spare capacity at a site elsewhere in the borough to rugby league pitches.
- Providing an artificial turf pitch at New Line Learning Academy, which if floodlit and compliant with the relevant RFL performance specification, would meet all needs.
- Providing an artificial turf pitch at another site also serving football, rugby union and American Football's needs for additional '3G' pitches, which if floodlit and compliant with the relevant RFL performance specification, would meet all needs.

8.9 Scenario Testing

8.9.1 Introduction

Based upon the key findings and issues identified above, a number of scenarios have been examined, to identify the optimum approach to addressing needs.

8.9.2 Scenario 1: Securing access to school rugby pitches

- **Rationale:** There are nine rugby pitches on school sites (collectively providing 18.0 weekly match equivalent sessions), several of which have community access for other pitch sport users. It would be sensible to investigate whether these pitches might offer an alternative means of expanding local pitch capacity.
- Advantages: The advantages of this scenario are as follows:

- The pitches are already there, so would require little or no investment to facilitate community use.
- Several of the schools already accommodate community use for other pitch sports.
- *Disadvantages:* The disadvantages of this scenario are as follows:
 - None of the schools in Maidstone currently has secured community access to their pitches so there would be no security of tenure for the Invicta Panthers.
 - Some schools only mark out rugby pitches for a single term during the winter months, so their availability does not correspond with the spring/summer rugby league season.
- *Conclusions:* The Rugby League summer playing season does not fit with the availability of school rugby pitches.

8.9.3 Scenario 2: Converting football pitches to rugby league

- **Rationale:** There is some spare capacity at adult football pitches at several community-accessible sites in Maidstone, so converting two pitches for rugby league would improve capacity.
- Advantages: The advantages of this scenario are as follows:
 - The conversion of football pitches to rugby league could be achieved relatively cheaply, without detriment to current football needs.
 - The conversion could be effected at a site with secured community use, thereby solving the lack of security of tenure at the club's current site.
- **Disadvantages:** The disadvantages of this scenario are as follows:
 - Although there is some current peak time spare capacity at adult football pitches in the borough, deficits of youth football and mini-soccer pitches mean that conversion for other local football needs is a higher priority.
 - All existing football pitches are likely to be needed to meet increasing demand for football in the future, unless alternative provision is made.
- **Conclusions:** Whilst this scenario offers a pragmatic and cost-effective solution to meeting some short-term rugby league needs, it is not the preferred longer-term solution.

8.9.4 Scenario 3: Providing an Artificial Grass Pitch suitable for rugby league at New Line Learning Academy

• **Rationale:** Enhancing pitch capacity at the existing site used for rugby league would avoid the disruption of a ground move and would also serve a range of needs for other sports.

- *Advantages:* The advantages of this scenario are as follows:
 - Whilst demand for rugby league alone would be insufficient to justify its provision, there is a deficit in artificial grass provision for football in the borough and a range of local needs for rugby union and American Football could also be met by a pitch with a specification acceptable to all the governing bodies of the sports concerned.
 - The pitch could meet a range of educational needs for the New Line Learning Academy.
- **Disadvantages:** The disadvantages of this scenario are as follows:
 - There is no secured community use of the site at present, although this could be rectified through conditions attached to planning consent and/or external funding.
 - The capital cost of provision is high in the order of £850,000.
- *Conclusions:* Further feasibility work will need to be undertaken to establish whether this option is viable.

8.9.5 Scenario 4: Artificial grass pitch suitable for rugby league elsewhere in Maidstone

- Rationale: Providing an artificial grass pitch at an alternative site in Maidstone might better meet the needs of rugby league and other sports. For example, were Maidstone Rugby Club to provide an artificial turf pitch as part of their proposed ground move, rugby league's summer playing season would dovetail well with the rugby union winter season to facilitate shared usage.
- Advantages: The advantages of this scenario are as follows:
 - Whilst demand for rugby league alone would be insufficient to justify its provision, there is a deficit in artificial grass provision for football in the borough and a range of local needs for rugby union and American Football could also be met by a pitch with a specification acceptable to all the governing bodies of the sports concerned.
 - Meeting a range of pitch sport needs at a single site would create a critical mass of activity and improve the viability of the operation.
 - Locating an artificial turf pitch at a site with secured community access would overcome any security of tenure issues associated with school sites.
- **Disadvantages:** The disadvantage of this scenario is the capital cost of provision is high in the order of £850,000.
- **Conclusions:** Further feasibility work will need to be undertaken to establish whether this option is viable, but subject to the outcome, this would appear to be the most advantageous longer-term option.

8.10 Policy recommendations

8.10.1 Introduction

The recommendations in relation to rugby league are made in the context of the National Planning Policy Framework (NPPF) which stipulates that existing open space including playing pitches, should not be built upon unless:

- An assessment has taken place which has clearly shown the open space to be surplus to requirements, or;
- The loss resulting from the proposed development would be replaced by equivalent or better provision in terms of quantity and quality, in a suitable location, or;
- The development is for alternative sport and recreation provision, the needs for which clearly outweighs the loss.

The following recommendations are arranged under the three main headings of 'protect', 'enhance' and 'provide'.

8.10.2 Protect

Recommendation 1 - Safeguarding existing provision: The Maidstone Playing Pitch Strategy comprises a robust and evidence-based assessment of current and future needs for rugby league in the borough. The Strategy has identified a need to increase local rugby league pitch capacity and to this extent, it will be important for the current site at New Line Learning Academy to be retained. However, a number of alternative site options are being investigated because the current pitches do not meet all the Invicta Panthers needs. It is therefore recommended that existing planning policies continue to support the retention of all sites, based upon the evidence in the Playing Pitch Strategy. Given the general shortfall in rugby pitch provision in the borough, any loss of existing pitches will only be permissible they are replaced and meet policy exception E4 of Sport England's Playing Fields Policy. This states that 'the playing field or playing fields which would be lost as a result of the proposed development must be replaced by a playing field or playing fields of an equivalent or better quality and of equivalent or greater quantity, in a suitable location and subject to equivalent or better management arrangements, prior to the commencement of development'.

Recommendation 2 - Security of tenure: Invicta Panthers have no security if tenure at New Line Learning Academy at present. Whilst the club is not committed to remaining at the site, doing so with facilities enhancements is one option under consideration. It is therefore recommended that efforts are made to achieve security of tenure at New Line Learning Academy.

8.10.3 Enhance

Recommendation 3 - Improving existing 'poor' quality provision: Pitch drainage is poor at New Line Learning Academy, which compromises usage capacity. Subject to resolving the security of tenure issues, it is recommended that the Academy should be supported to apply for external funding for pitch capacity enhancements, including the receipt of developer contributions (see below).

Recommendation 4 - Developer contributions (enhancements): Some of the additional demand for rugby arising from the proposed housing development in Maidstone to 2031, should be accommodated through enhancements to provision at the rugby club sites. It is recommended that the action plan in the Maidstone Playing Pitch Strategy be used as the basis for determining facility enhancements that demonstrably relate to the scale and location of specific developments and that an appropriate level of financial contributions be sought under Section 106 or CIL arrangements, to cover the capital and revenue implications of the enhancements. To facilitate this, specific larger playing pitch projects should be listed as 'relevant infrastructure', under CIL Regulation 123.

8.10.4 Provide

Recommendation 5 - New facilities: Given the lack of capacity at its current site, Invicta Panthers are seeking to secure access to new facilities, either at their current site or elsewhere. It is therefore recommended that the club be supported in their efforts.

Recommendation 6 - Developer contributions (new provision): All of the extra demand for rugby league arising from the proposed housing development in Maidstone to 2031, will need to be accommodated through the provision of new pitches and facilities. It is recommended that the action plan in the Maidstone Playing Pitch Strategy be used as the basis for determining which proposed new facilities demonstrably relate to the scale and location of specific developments and that an appropriate level of financial contributions be sought under Section 106 or CIL arrangements, to cover their capital and revenue cost implications. To facilitate this, specific larger playing pitch projects should be listed as 'relevant infrastructure', under CIL Regulation 123.

8.11 Action Plan

In the context of the high-level recommendations above, the table below sets out the rugby league action plan to guide the implementation of the strategy. The abbreviations stand for MBC - Maidstone Borough Council, LRLF - London Rugby League Foundation and RFL - Rugby Football League. The capital cost estimates are based upon Sport England's Facility Costs - Second Quarter of 2018' (2018).

Issues	Action	Lead	Partners	Cost estimates	Priority
Securing developer	Ensure that policy provision is	MBC	Invicta	-	High
contributions	made to secure developer		Panthers		
	contributions towards new and		RLC		
	improved rugby league facilities.				
Increasing short-	Convert unused football pitches	MBC	Invicta	£2,000 for two sets	High
term pitch capacity	into two rugby league pitches.		Panthers	of rugby posts.	
			RLC		
Increasing long-	Commission a feasibility study to	MBC	Invicta	£20,000 for	High
term pitch capacity	establish the options for expanding		Panthers	feasibility study to	
	local pitch capacity, including an		LRLF	cover all sports.	
	artificial grass pitch shared with		RFL	£850,000 got new	
	other sports and provision at New		(other	artificial grass pitch.	
	Line Learning Academy.		governing	£500,000 for	
	Subject to the outcome of the		bodies of	changing facilities.	
	feasibility study, provide new		sport)		
	community-secured facilities.				

9 HOCKEY NEEDS IN MAIDSTONE

9.1 Organisational context

- **England Hockey:** England Hockey is the governing body of the sport and supports the development of the game in Maidstone.
- *Affiliated Hockey Clubs:* There are three England Hockey-affiliated clubs in Maidstone, Maidstone HC, Sutton Valance HC and Marden Russets HC.

9.2 Strategic context

9.2.1 National hockey strategy

England Hockey's strategic plan 2013 - 2017 'A Nation Where Hockey Matters' (2013) contains the following priorities of relevance to Maidstone:

Adults: The number playing regularly in the club network will be increased by:

- Working with universities, schools and colleges to deliver quality playing experiences and clear pathways to club hockey.
- Working with regional and local leagues and affiliated clubs, to deliver the highest quality playing experience and appropriate competition frameworks.
- Developing more opportunities for over 40s to play hockey.
- Delivering a quality programme of competitions that meet the needs of players and clubs.

Young people: The number playing hockey in schools and clubs will be increased by:

- Developing more relationships between clubs and primary and secondary schools.
- Working with clubs to increase the number of junior hockey sessions being provided.
- Delivering a quality programme of competitions that meet the needs of players, schools and clubs.
- Developing an ability-based pathway for children aged 5-12 for adoption in clubs, schools and youth organisations.

Informal hockey: The numbers of people playing informal hockey will be increased by:

- Setting up opportunities to play Quicksticks in community sites.
- Increasing the opportunities to play Rush Hockey at schools, colleges, universities, clubs and community sites.
- Increasing the opportunity for women to take part in Back to Hockey sessions at clubs and community sites.

9.2.2 Hockey facilities strategy

England Hockey's Facilities Strategy' (2016) contains the following key elements:

• **Protect - To conserve the existing hockey provision:** There are currently over 800 pitches that are used by hockey clubs (club, school, universities.) The current provision must be retained where appropriate, to ensure that hockey is maintained across the country.

- Improve To improve the existing facilities stock (physically and administratively): The current facilities stock is ageing and there needs to be strategic investment into refurbishing the pitches and ancillary facilities. There needs to more support for clubs to obtain better agreements with facilities providers and education around owning an asset.
- Develop To strategically build new hockey facilities where there is an identified need
 and ability to deliver and maintain: The research has identified key areas across the country
 where there is a lack of suitable Hockey provision and there is a need for additional pitches.
 There is an identified demand for multi pitches in the right places to consolidate hockey and
 allow clubs to have all of their provision catered for at one site.

9.2.3 Neighbouring local authorities

Playing pitch strategies in neighbouring boroughs identify cross-boundary issues:

Ashford

The Council is in the final stages of producing a new playing pitch strategy. Draft findings include:

- All current hockey pitches in the borough should be protected.
- An additional artificial grass pitch for hockey should be provided at Ashford HC.
- There is no evidence of any imported hockey demand from Maidstone, nor any exported demand to Maidstone.

Medway

The council has an adopted strategy dating from 2012 which it plans to revise in 2018. The strategy identified:

- All current demand can be met from within existing provision.
- 0.5 additional pitches will be needed to meet extra demand by 2028.
- There is no evidence of any imported hockey demand from Maidstone, nor any exported demand to Maidstone.

Swale

The council has an adopted playing pitch strategy dating from 2015. It identifies:

- A small current and future shortage of artificial grass pitches for hockey, equivalent to 0.2 pitches.
- This can be met through transferring current football use of artificial grass pitches for hockey to proposed new '3G' football turf pitches.
- There is no evidence of any imported hockey demand from Maidstone, nor any exported demand to Maidstone.

Tonbridge and Malling

The council does not have a playing pitch strategy but plans to draft one in the near future. Its most recent assessment states that:

- Hockey is underdeveloped in the borough due in part to a shortage of pitches.
- There is some evidence of exported hockey demand to Maidstone, with use of the Sutton Valance School pitch by Cobdown HC from Aylesford.

Tunbridge Wells

The council is finalising a playing pitch strategy in 2018. However, there is no evidence of any imported hockey demand from Maidstone, nor any exported demand to Maidstone.

9.2.4 Implications of the strategic context

There is no significant spare capacity at artificial grass pitches for hockey in neighbouring areas that could accommodate additional users from Maidstone.

9.3 Hockey demand

9.3.1 England Hockey-affiliated clubs and teams

The following clubs affiliate to England Hockey:

Club	Home ground		Adult	Adult	Junior	Junior	Junior
		male	female	mixed	male	female	mixed
		teams	teams	teams	teams	teams	teams
Maidstone HC	South Park, Maidstone	6	4	0	3	2	1
Marden Russets HC	Marden Cricket and Hockey Club	4	3	1	5	5	0
Sutton Valance HC	Sydney Wooderson Sports Centre	5	1	1	0	3	1
	Sutton Valance Prep School						
TOTALS	-	15	8	2	8	10	2

9.3.2 Demand trends

• **National trends:** Sport England's 'Active People' survey national data indicates that the percentage of adults who played hockey in the four weeks prior to each survey has fallen in the period since 2005.

2005/6	2007/8	2008/9	2009/10	2010/1	2011/2	2012/3	2013/4	2014/5	2015/6	% Change
0.23%	0.23%	0.24%	0.23%	0.21%	0.19%	0.25%	0.20%	0.20%	0.20%	-0.03%

National affiliation data for hockey club members provided by England Hockey reveals a different picture compared with the 'Active People' survey, recording successive increases in the period since 2010 as follows:

Year	No. players	Annual % increase
2010/11	102,313	-
2011/12	106,665	4.3%
2012/13	114,642	7.5%
2013/14	113,575	-0.9%
2014/15	120,404	6.0%
2015/16	129,857	7.9%
2016/17	138,915	6.6%
2017/18	143,762	3.6%

• **Local trends:** All three local clubs report increased membership over the last two years particularly amongst junior members. Adult membership is stable or slightly increasing.

9.3.3 Displaced demand

Consultation with local clubs indicated that there is no evidence of any displaced demand for hockey currently being met by clubs and facilities outside the borough.

9.3.4 Unmet demand

Unmet demand takes a number of forms:

- Teams may have access to a pitch for matches but nowhere to train or vice versa.
- Some pitches may be unavailable to the community.
- The poor quality and consequent limited capacity of pitches in the area and/or a lack of provision and ancillary facilities which meet a certain standard of play/league requirement.

Consultation with England Hockey and the local clubs indicated that there is no evidence of any unmet demand in the borough at present, with some spare pitch capacity available to accommodate any extra demand that might arise.

9.3.5 Latent demand

Whereas unmet demand is known to currently exist latent demand is demand that evidence suggests may be generated from the current population should they have access to more or better provision. Consultation with England Hockey and the local clubs indicated that there is no evidence of any latent demand in the borough at present.

9.4 Hockey pitch supply in Maidstone

9.4.1 Quantity

Provision of artificial turf pitches for Hockey (sand-filled and sand-based surfaces) in Maidstone is below:

Available for community use and used:

Facility	Address	Size	Surface	Year built
Marden Cricket and Hockey Club	Maidstone Road, Marden TN12 9AE	100m x 60m	Sand-dressed	2017
		100m x 60m	Sand-dressed	
South Park, Maidstone	Armstrong Rd., Maidstone ME15 6AZ	97m x 60m	Sand-dressed	2007
Sutton Valence Prep. School	Chart Rd., Sutton Valence ME17 3RF	98m x 61m	Sand-dressed	2004
Sydney Wooderson Sports Centre	North St., Sutton Valence ME17 3HN	100m x 60m	Sand-dressed	2005

• Available for community use and used:

Facility	Address	Size	Surface	Year built
Invicta Grammar School	Huntsman Lane, Maidstone ME14 5DS	80m x 50m	Sand-filled	2015

9.4.2 Hockey pitch quality

The qualitative analysis of pitches in Maidstone involved visits to all hockey pitches, to undertake the sport-specific non-technical visual inspections produced by England Hockey for Sport England's *Playing Pitch Strategy Guidance* (2013).

The assessment generates an overall 'score' for each pitch by evaluating the condition of the playing surface, fencing, floodlighting, disability access and changing provision. The overall scores for each artificial grass pitch for hockey use with community use and used in Maidstone are as follows:

Site	Pitch	Changing
Marden Cricket and Hockey Club	Good	Good
South Park, Maidstone	Standard	Good
Sutton Valence Prep. School	Standard	None
Sydney Wooderson Sports Centre	Standard	Good

9.4.3 Pitch maintenance

The maintenance of pitches suitable for hockey use in the borough is organised by the managers of each facility.

9.4.4 Pitch hire charges

Marden Russets HC and Maidstone HC own their own facilities and so do not pay hire charges. Sutton Valence HC pay seasonal fees to Sutton Valence School of around £7,000.

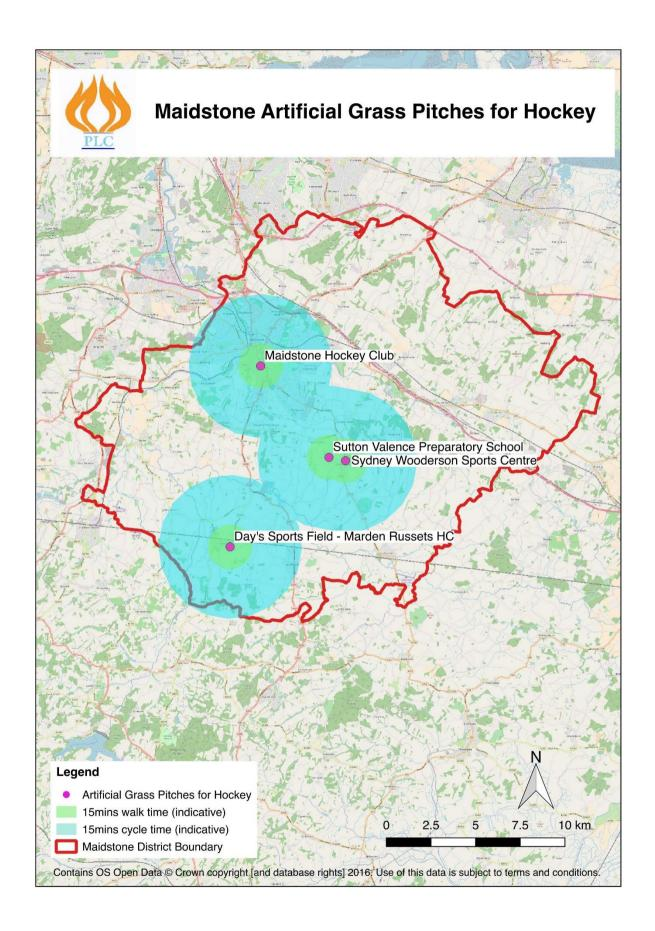
9.4.5 Ownership, management and security of access

Half the hockey pitches in the borough are on sites without secured community access.

Site	Ownership	Management	Security of access
Marden Cricket and Hockey Club	Marden Cricket & HC	Marden Cricket & HC	Secured
South Park, Maidstone	Maidstone BC	Maidstone Hockey Club	Secured
Sutton Valence Prep. School	Sutton Valence Prep. Sch.	Sutton Valence Prep. Sch.	Unsecured
Sydney Wooderson Sports Centre	Sutton Valance School	Sutton Valance School	Unsecured

9.4.6 Geographical distribution

The geographical spread of artificial turf pitches with surfaces suitable for hockey in Maidstone, is set out in the map below.



9.4.7 The views of stakeholders on pitch supply

Consultation with England Hockey's Relationship Manager for Kent identified the following key issues in relation to Maidstone:

- **Key objective:** England Hockey's key facilities objective in Maidstone is to protect and enhance the current facilities.
- **Demand profile:** Hockey participation is increasing in the borough.
- *Imported demand:* Cobdown HC from Aylesford in Tonbridge and Malling uses the pitch at Sutton Valence School for training.
- Informal demand: 'Back to Hockey' sessions are run by Marden Russets HC during the summer months and by Maidstone HC on a year-round basis, in both cases during midweek evenings. This supplements the demand by formal established teams.
- *Maidstone HC:* England Hockey is aware of some capacity issues at the club at weekends but understands that this is resolved with flexibility of match start times and occasional use of other local pitches with spare capacity, including Sutton Valance, Marden and some outside the borough.
- **Overall capacity:** England Hockey supports the aspiration for additional facilities in the Maidstone area once need and demand align.
- **Participation trends:** Since 2012, hockey has seen a 65% increase of U16 players taking up Hockey within the club environment. This is increase across all age groups expected to continue especially with the success of Rio Olympics. England Hockey is also hosting the Vitality Hockey Women's World Cup in July 2018 and it is hoped that the event will also create a springboard for the game across all ages, but especially amongst young females.
- **Pitches suitable for hockey:** Unlike some sports, hockey can only be played competitively on sand or water-based artificial grass pitches. Water-based pitches are not common and only found at elite sites, whereas as in Runnymede sand-based/sand dressed pitches can be found on school sites, leisure centres and higher education establishments.
- **Pitch re-surfacing:** The popularity of artificial grass pitches on school sites is due to the surface being able is used for a number of sports to be played and taught. However, many schools do not financially plan to replace the pitch surface, or carpet as it is called. A carpet has roughly a 10-year life span dependant on use.
- The impact of '3G' pitches: Since the introduction of the Third Generation ('3G') artificial grass pitches catering for football and rugby, some pitch providers have been attracted by the concept of replacing sand-based/filled carpets with a '3G' surface, to generate greater income levels from hire to football clubs/commercial football providers. Because hockey cannot be played on '3G' surfaces, it has had a detrimental effect on the game in some areas causing teams to be displaced to different areas or even to disband completely.

• **Pitch surface conversion:** Any providers proposing to change the type of surface on their artificial grass pitch should take advice from the appropriate sports' governing bodies or refer to Sport England's guidance. Due to the impact on hockey, it is important to ensure that sufficient sand-based pitches are retained for playing and developing hockey within each local authority area. To that end, any proposed change of an artificial grass pitch's surface or carpet should require a planning application and as part of the process, the applicants will need to show that there is sufficient alternative provision available for hockey in the locality if the surface is changed. Advice from Sport England and England Hockey should be sought prior to any planning application being submitted.

Consultation with affiliated hockey clubs identified the following issues in relation to Maidstone:

- Maidstone HC: The club has 265 members and has 25-year lease on its pitch (which has 14 years to run), with the site owned by the council. There is a lack of capacity at the peak time at weekends and consequently the club wishes to build a second pitch immediately adjacent to its clubhouse to the north of Armstrong Road on South Park. This will require support from the council as land owner and planning authority. The club is aware that the carpet on its current pitch is coming to the end of its design life and will need replacing in the next two seasons. The club is already making financial provision to achieve this. Part of the wear on the pitch surface is attributable to informal use of the pitch for football by young people and the club has even provided access points in the perimeter fence to allow entry without damage to the surrounds. There are significant community benefits from this use, although there are also cost implications for the club. England Hockey's Facilities Relationship Manager for Kent has suggested that dialogue with Maidstone Borough Council would be beneficial, to establish whether through positive intervention a better user relationship with the informal footballers could be arranged, to preserve the pitch surface and to prolong its usable life.
- Marden Russets HC: The club currently has 453 members and has relocated to a two-pitch complex on Maidstone Road in Marden at the start of the 2017/18 season, although the current clubhouse will continue to be used until the new one opens in 2018. The new facilities were funded by sale of the current ground for housing. It will own the freehold of the site through the Marden Cricket and Hockey Club.
- **Sutton Valence HC:** The club currently has 140 members and has no security of tenure on the Sutton Valence School sites but has a long-standing arrangement to hire facilities from the school. The club is content with the quality of maintenance of the playing surfaces but has had problems with some floodlights being out of action.

9.5 Assessment of current needs

To assess whether the current supply of pitches is adequate to meet existing demand an understanding of the situation at all sites available to the community needs to be developed. This is achieved by providing a brief overview for each site, which comprises:

• A comparison between the carrying capacity of a site and how much demand currently takes place there. The carrying capacity of a site is defined as the amount of play it can regularly accommodate without adversely affecting its quality and use. Demand is defined in terms of the number of 'match equivalent sessions' at each site.

- An indication of the extent to which pitches are being used during their peak periods. The site overviews identify the extent to which pitches are:
- **Being overplayed:** Where use exceeds the carrying capacity.
- Being played to the level the site can sustain: Where use matches the carrying capacity.
- **Potentially able to accommodate some additional play:** Where use falls below the carrying capacity.

As per England Hockey guidance, pitch capacity is expressed as weekly peak time hours of availability, demand as actual hours of use and the resultant balance is expressed as hours of availability at peak times. The actual used capacity of artificial turf pitches is based upon their hours of use in the peak period supplied by the pitch operators.

Site	Users	Peak capacity	Peak demand	Peak balance
Marden Cricket and Hockey Club	Marden Russets HC	50.0	27.0	+23.0
South Park, Maidstone	Maidstone HC	25.0	22.5	-5.5
	Football users		8.0	
Sutton Valence Prep. School	Sutton Valance HC	25.0	11.0	+14.0
Sydney Wooderson Sports Centre	Sutton Valance HC	25.0	8.5	+9.5
	Cobdown HC		5.0	
	Maidstone Lacrosse		2.0	

The assessment shows that the South Park pitch are overused in the peak period (particularly at weekends), which is managed by scheduling activity in timeslots immediately adjacent to the peak period. There is some spare capacity at the Marden and Sutton Valance pitches. The football use of the South Park pitch provides an important income stream to Maidstone HC and should be retained or expanded on those midweek evenings when the pitch is not required for hockey use.

9.6 Assessment of future needs

9.6.1 Population growth

MBC's 'Strategic Housing Market Assessment' (2015) confirmed the objectively assessed housing need for the borough over the period 2011 to 2031 as 17,660 dwellings. Of these 8,335 have already been built or granted planning permission. This scale of development will increase the borough's population by 22,380 to 177,523 people by 2031. This will represent an increase of 14.4% over the 2011 census figure.

9.6.2 Potential changes in demand

Notwithstanding the data from the 'Active People' survey, which shows a fall in adult participation in the game since 2005, England Hockey's national membership figures show an increase of 24% in the past four years and local club membership has increased in the same period. However, in the absence of any unmet or latent demand in Maidstone, it seems reasonable to project future needs based upon current demand levels.

9.6.3 Site-specific pressures

The pitch surfaces at South Park and both the Sutton Valence facilities are all ten years old or more, which exceeds the normal life expectancy of pitch carpets. Both facilities will need to be refurbished in the near future to ensure their continued availability.

9.6.4 Potential changes in supply

The only known potential change in pitch supply is Maidstone Hockey Club's aspiration to provide a second pitch in South Park.

9.6.5 Existing spare capacity

Existing collective spare capacity in the borough in the peak period amounts to 41 hours, which equates to 1.64 pitches.

9.6.6 Future hockey pitch needs

Future hockey pitch needs are modelled below using 'Team Generation Rates' (TGRs), which identify how many people in a specified age group in the borough are required to generate one team. These are then applied to projected changes in population to identify the likely number of teams in the future.

- Mixed teams have been apportioned between male and female teams.
- The extra pitch calculation is based upon each team requiring an average of 2.5 hours of peak time pitch use per week (1.5 hour match and 1 hour for training), based on a peak period of 25 hours per week.

Team type	Age	Current	Current	TGR	Population	Teams	Extra	Extra
	range	population	teams		2031	2031	teams	pitches
Adult male hockey	18-45	27,720	16	1: 1,733	31,712	18	2	0.2
Adult female hockey	18-45	28,270	9	1: 3,141	32,341	10	1	0.1
Boys junior hockey	8-17	8,623	9	1: 958	9,865	10	1	0.1
Girls junior hockey	8-17	8,687	11	1: 790	9,938	13	2	0.2

Projected future demand by 2031 amounts to the equivalent of 0.6 of an artificial grass pitch.

9.7 Key findings and issues

9.7.1 What are the main characteristics of current supply and demand?

- Overuse of one pitch: The Maidstone pitch is overused during the peak period at weekends, although this is mitigated by scheduling activity in timeslots immediately adjacent to the peak periods and occasional use of other local pitches with spare capacity.
- **Spare capacity at two pitches:** The pitches in Marden and Sutton Valance have spare capacity and when aggregated for the borough as a whole, there is collective peak time spare capacity equivalent to 1.64 pitches.

9.7.2 Is there enough accessible and secured community use to meet current demand?

The two pitches on school sites in Sutton Valance do not have secured community access and the capacity at the three pitches which do would be insufficient to meet all current demand.

9.7.3 Is the accessible provision of suitable quality and appropriately maintained?

All the pitches are well-maintained, but two have playing surfaces that are ten years older or more and which therefore require replacement in the near future. Maidstone HC has made financial provision to replace the carpet at the South Park pitch.

9.7.4 What are the main characteristics of future supply and demand?

- **Population growth:** The population of the borough is projected to increase by 22,380 people by 2031. This represents an increase of 14.4% over the 2011 census figure.
- *Changes in demand:* The projected increase in population will generate six additional teams by 2031.
- *Changes in supply:* The recent provision of two new artificial grass pitches at Maidstone Road, Marden has created a net gain of one pitch in the borough.
- **Existing spare capacity:** Current collective peak time spare capacity is equivalent to 1.64 pitches.
- **Future needs:** Additional future needs equate to demand equivalent to 0.6 artificial grass pitches for hockey.

9.7.5 Is there enough accessible and secured provision to meet future demand?

The position is as follows:

- The existing collective peak time spare capacity in the borough amounts to the equivalent of 1.64 pitches.
- Future demand from Maidstone will be equivalent to an additional 0.6 hockey pitches by 2031, all of which can be accommodated by identified spare capacity.
- Not all current provision has secured community access, however, and if the use of the two pitches on education sites was lost, there would be a current deficit of 0.32 pitches and a future shortfall of 1.32 pitches.

9.8 Scenario Testing

9.8.1 Introduction

Based upon the key findings and issues identified above, a number of scenarios have been examined, to identify the optimum approach to addressing needs.

9.8.2 Scenario 1: The impact of loss of access to the school pitches

- **Rationale:** It is possible that access to the pitches on school sites which do not have secured community access could be withdrawn, therefore it is advisable to examine the impact that this would have on available capacity.
- **Advantages:** There are no advantages to this option, but the effect of losing unsecured provision needs to be considered.
- *Disadvantages:* The disadvantages of this scenario are as follows:
 - The peak-time pitch capacity in the borough would reduce by a cumulative total of 50 hours per week.
 - Current weekly peak-time demand in the borough is for 84 hours of pitch time and supply is 75 hours, so there would be a resultant shortfall of 9 hours of current demand per week.
 - Additional future demand is projected to amount to an extra 15 hours of peak-time demand per week, which would increase the deficit to 24 hours per week.
- *Conclusions:* Efforts should be made to secure community access to the pitches at the Sydney Wooderson Sports Centre and Sutton Valance Prep School.

9.8.3 Scenario 2: Adding additional pitch capacity at South Park

- **Rationale:** There is a peak-time deficit of 5.5 hours per week at Maidstone Hockey Club's existing pitch in South Park. The club would like to install a second pitch to create additional capacity at the site.
- *Advantages:* The advantages of this scenario are as follows:
 - The club is struggling to accommodate its current matchday programme and the shortage of peak-time capacity at weekends causes problems.
 - Adding additional capacity at an established club site where all teams can play on a cohesive basis is preferable to providing an extra pitch at a separate location.
 - Whilst there is sufficient existing spare artificial grass pitch capacity in the borough to meet all hockey needs to 2031, the existing pitches are not in the optimum locations to serve this demand. The spare capacity is located in Marden and Sutton Valance, rather than Maidstone where 70% of the borough's population is based, so another Maidstone-based pitch would improve accessibility and provide Maidstone Hockey Club with a more coherent model for delivering its pitch requirements.
- *Disadvantages:* The disadvantages of this scenario are as follows:
 - There are a number of planning sensitivities in relation to providing an extra pitch adjacent to the existing clubhouse.

- South Park is public open space, so there may be objections to converting a part of it to a fenced-off artificial grass pitch.
- There is insufficient unmet hockey demand from Maidstone HC at present to fully utilise an additional pitch.
- **Conclusions:** Despite the difficulties in accommodating an additional pitch at South Park, coupled with the limited amounts of unmet demand and the potential to utilise available capacity at other local pitches pitches, the feasibility of pursuing this option should be investigated further.

9.8.4 Scenario 3: Meeting Maidstone Hockey Club's needs at a new site

- **Rationale:** Given the sensitivities in providing a second pitch in South Park and the imminent need to resurface the existing pitch, moving the club to a new location more suitable to accommodating two pitches, a clubhouse and ancillary facilities would represent an alternative way of meeting Maidstone Hockey Club's needs.
- *Advantages:* The advantages of this scenario are as follows:
 - The club is struggling to accommodate its current matchday programme and the shortage of peak-time capacity at weekends causes problems.
 - Adding additional capacity at an established club site where all teams can play on a cohesive basis is preferable to providing an extra pitch at a separate location.
 - Whilst there is sufficient existing spare artificial grass pitch capacity in the borough to meet all hockey needs to 2031, the existing pitches are not necessarily in the optimum locations to serve this demand. The spare capacity is located in Marden and Sutton Valance, rather than Maidstone where 70% of the borough's population is based, so another Maidstone-based pitch would improve accessibility.
 - The site sensitivities at South Park would be circumvented.
- **Disadvantages:** The disadvantages of this scenario are as follows:
 - There is insufficient unmet hockey demand from Maidstone HC at present to fully utilise an additional pitch.
 - This option would be costly, particularly if it involved land purchase.
 - There are no currently identified alternative sites and there may be competition for any that do become available, with other clubs like Maidstone Rugby Club also currently seeking to move.
 - The Club does not support this option and is not giving it active consideration.
- *Conclusions:* The difficulties in identifying and securing an alternative site, coupled with the limited amounts of unmet demand and the potential to utilise available capacity at the other local pitches, makes this option sub-optimal at present.

9.9 Policy recommendations

9.9.1 Introduction

The recommendations in relation to hockey are made in the context of the National Planning Policy Framework (NPPF), which stipulates that existing open space including playing pitches, should not be built upon unless:

- An assessment has taken place which has clearly shown the open space to be surplus to requirements, or;
- The loss resulting from the proposed development would be replaced by equivalent or better provision in terms of quantity and quality, in a suitable location, or;
- The development is for alternative sport and recreation provision, the needs for which clearly outweighs the loss.

The following recommendations are arranged under the three main headings of 'protect', 'enhance' and 'provide'.

9.9.2 Protect

Recommendation 1 - Safeguarding existing provision: The Maidstone Playing Pitch Strategy comprises a robust and evidence-based assessment of current and future needs for hockey in the borough. The Strategy has identified a need to maintain local hockey pitch capacity and to this extent, it will be important for all current community-used pitches to be retained. It is therefore recommended that existing planning policies continue to support the retention of all sites, based upon the evidence in the Playing Pitch Strategy. If proposals to move hockey pitches, or to convert them into '3G' football turf pitches (or similar surfaces that are unsuitable for hockey use) come forward, this should be subject to planning consent and will only be permissible if:

- The applicant can demonstrate to the satisfaction of England Hockey that there is sufficient capacity at alternative pitches in the borough to meet all current and future needs, or
- The pitch is replaced and meets policy exception E4 of Sport England's Playing Fields Policy. This states that 'the playing field or playing fields which would be lost as a result of the proposed development must be replaced by a playing field or playing fields of an equivalent or better quality and of equivalent or greater quantity, in a suitable location and subject to equivalent or better management arrangements, prior to the commencement of development'.

Recommendation 2 - Security of tenure: Two of the hockey pitch sites with community use in Maidstone do not have security of tenure. Whilst there are no known threats of eviction, the loss of access to the Sutton Valence pitches would create a local deficit in provision. It is therefore recommended that efforts be made to secure formal Community Use Agreements, to ensure that all current capacity can be assured.

9.9.3 Enhance

Recommendation 3 - Resurfacing existing pitches: The pitches in Maidstone and Sutton Valance will all need resurfacing in the near future. Whilst the pitch operators are believed to have made financial provision for this, it is recommended all should be encouraged to continue to ensure that the quality of pitch surfaces is maintained in the longer-term.

Recommendation 4 - Developer contributions (enhancements): Most of the additional demand for hockey arising from the proposed housing development in Maidstone to 2031, should be accommodated at existing pitches and enhancements to changing provision and access arrangements would facilitate this. It is therefore recommended that the action plan in the Maidstone Playing Pitch Strategy be used as the basis for determining facility enhancements that demonstrably relate to the scale and location of specific developments and that an appropriate level of financial contributions be sought under Section 106 or CIL arrangements, to cover the capital and revenue implications of the enhancements. To facilitate this, specific larger playing pitch projects should be listed as 'relevant infrastructure', under CIL Regulation 123.

9.9.4 Provide

Recommendation 5 - New facilities: Maidstone Hockey Club is seeking to develop a second pitch at its South Park site. There are a number of practical difficulties to overcome and by using one of the Marden pitches for occasional match play the club is able to meet all current demand. However, 70% of the population of the borough lives in Maidstone town and all of the spare pitch capacity is located elsewhere. It is therefore recommended that the feasibility of additional pitch provision at South Park be re-examined as demand from additional housing developments in the area emerges.

Recommendation 6 - Developer contributions (new provision): As indicated above, some of the extra demand for hockey arising from the proposed housing development in Maidstone to 2031, may need to be accommodated through the provision of new pitches and facilities. It is recommended that the action plan in the Maidstone Playing Pitch Strategy be used as the basis for determining which proposed new facilities demonstrably relate to the scale and location of specific developments and that an appropriate level of financial contributions be sought under Section 106 or CIL arrangements, to cover their capital and revenue cost implications. To facilitate this, specific larger playing pitch projects should be listed as 'relevant infrastructure', under CIL Regulation 123.

9.10 Action Plan

9.10.1 Introduction

In the context of the high-level recommendations above, the tables below set out the hockey action plan to guide the implementation of the strategy. The abbreviations stand for MBC - Maidstone Borough Council and EH - England Hockey. The capital cost estimates are based upon Sport England's Facility Costs - Second Quarter of 2018' (2018).

9.10.2 Key strategic actions

Issues	Action	Lead	Partners	Cost estimates	Priority
Securing developer	Ensure that policy provision is	MBC	Hockey	-	High
contributions	made to secure developer		Clubs		
	contributions towards new and		Developers		
	improved hockey facilities.				

9.10.3 Site specific actions

Site	Issues	Action	Lead	Partners	Cost estimates	Priority
Marden Cricket and Hockey Club	No current issues	No action required	-	-	-	1
South Park, Maidstone	 Site overused in the peak period Pitch needs resurfacing Informal football use is damaging the pitch surface and goals located on site 	 Resurface pitch Review options for making additional pitch provision Dialogue with MBC on diverting informal football use 	MBC	Maidstone HC EH	£100,000 for pitch resurfacing	High
Sutton Valence Prep. School	No security of tenurePitch needs resurfacing	Investigate security of tenureResurface pitch	Sutton Valence Prep. School	MBC	£100,000 for pitch resurfacing	Medium
Sydney Wooderson Sports Centre	No security of tenurePitch needs resurfacing	Investigate security of tenureResurface pitch	Sutton Valence School	MBC	£100,000 for pitch resurfacing	Medium

10 AMERICAN FOOTBALL NEEDS IN MAIDSTONE

10.1 Organisational context

- **British American Football:** British American Football is the governing body of the sport and supports the development of the game in Maidstone.
- Affiliated American Football clubs: There are two British American Football -affiliated clubs in Maidstone, Maidstone Pumas and Kent Phoenix.

10.2 Strategic context

10.2.1 National American Football strategy

British American Football's strategic plan From School Yard to Super Bowl' (2013) contains the following priorities of relevance to Maidstone:

Vision: 'To develop an infrastructure which is capable of developing and sustaining the widest possible participation and interest in the game of football; facilitating the development of talent to the highest competitive levels; and is recognised both in Great Britain and internationally as being defined by endeavour and excellence in all areas'.

Priority: The priority is 'to grow participation and membership. Integrated interventions funded and delivered by the British American Football Association and key partners will provide greater access to, retention within, and enhanced development of, our participation pathway'.

The 'Football Pathway': This contains three elements:

- *Touchdown Football':* This is the collective term for programmes designed to introduce people to the sport whether as players, coaches, officials or other. The programmes seek to deliver wider participation across both the community and education contexts.
- *In the Huddle*? This involves a range of interventions involving clubs and a range of stakeholders which support the development of football within the community with a specific focus upon youth participation.
- *National Talent Programme: This involves the development of talent at national level.

Facilities Issues: These are identified as follows:

- There is a paucity of facilities at grassroots level, with athletes often having to play on community pitches adapted from other sports and often with inappropriate markings and changing facilities.
- There is often no stakeholder ownership in community facilities and their associated social facilities so no extra revenue can be raised through bar takings and other social events.

10.2.2 Neighbouring local authorities

There are no American Football teams based in neighbouring local authorities to Maidstone. The only other teams in Kent are based in Canterbury and Orpington.

10.2.3 Implications of the strategic context

American Football is still seeking to develop as a sport in the UK and Maidstone is one of the few places in Kent where the game can be played.

10.3 American Football demand

10.3.1 British American Football-affiliated clubs and teams

The following local clubs affiliate to British American Football:

Club	Home ground	Adult teams	Junior teams
Kent Phoenix AFC	Shepway Green	0	3
Maidstone Pumas AFC	New Line Learning Academy	1	0
TOTALS	-	1	3

10.3.2 The nature of American Football demand

The structure of American Football in the UK is different from many of the more established pitch sports and this impacts upon the patterns of demand and the related pitch requirements:

- The game is played all year round, but competitive matches are principally played between March and September.
- The two main versions of the game involve 'Contact Football', for age groups from Under 17 to adults and for males and females, which is played on a 120-yard x 60-yard pitch and 'Flag Football', played from Under 11 to adults and for males and females (which is non-contact but 'tackling' involves removing a detachable flag from an opponent), which is played on an 80-yard x 40-yard pitch.
- Because of the geographical isolation of many clubs, competitive fixtures tend to be played on a 'tournament' basis when teams gather to play several games on one day at a central venue. This involves the provision of formally marked out pitches, which are usually overmarked on grass football or rugby pitches on a temporary basis.
- Training takes place on a weekly basis, but this does not necessarily require formal pitch American Football pitch provision all-weather pitches, grass pitches, multi-use games areas and sports halls are all used for this purpose.

10.3.3 Demand trends

• **National trends:** Sport England's 'Active People' survey national data indicates that the number of adults who played American Football in the four weeks prior to each survey has fallen in the period since 2005.

2006/7	2007/8	2008/9	2009/10	2010/1	2011/2	2012/3	2013/4	2014/5	2015/6	% Change
45,500	37,800	30,600	38,500	19,500	24,500	38,300	35,200	25,000	28,600	-16,900

• **Local trends:** Maidstone Pumas have had a broadly stable adult membership since the club formed in 1997. Kent Phoenix have increased their junior membership to around 50 players and ten coaches.

10.3.4 Displaced demand

Consultation with the local clubs indicated that all members are drawn from within Maidstone borough.

10.3.5 Unmet demand

Unmet demand takes a number of forms:

- Teams may have access to a pitch for matches but nowhere to train or vice versa.
- Some pitches may be unavailable to the community.
- The poor quality and consequent limited capacity of pitches in the area and/or a lack of provision and ancillary facilities which meet a certain standard of play/league requirement.

Consultation with local clubs indicated that whilst Maidstone Pumas are happy with their facilities at New Line Learning Academy, Kent Invicta believe that they could expand further with additional facility capacity.

10.3.6 Latent demand

Whereas unmet demand is known to currently exist latent demand is demand that evidence suggests may be generated from the current population should they have access to more or better provision. Kent Invicta believe that there is some evidence of latent demand in the borough at present, although this is anecdotal.

10.4 American Football pitch supply in Maidstone

10.4.1 Quantity

Pitch provision used for American Football in Maidstone is as follows:

Facility	Address	Pitch type
New Line Learning Academy	Boughton Lane, Maidstone ME15 9QL	Adult rugby
Shepway Green	Cumberland Ave, Maidstone ME15 7JP	American Football

10.4.2 Quality

The qualitative analysis of the above pitches was conducted using the football and rugby sport-specific non-technical visual inspections produced by England Hockey for Sport England's *Playing Pitch Strategy Guidance*' (2013). The assessment generated the following scores:

Site	Drainage	Maintenance
New Line Learning Academy	D0	M1

Site	Pitch	Changing	Comments
Shepway Green	Poor	Standard	'Poor' quality pitch with litter and dog fouling.

10.4.3 Pitch maintenance

The maintenance of the pitches used for American Football in the borough is organised by the managers of each facility.

10.4.4 Pitch hire charges

Maidstone Pumas AFC pay £50 per hour to hire the New Line Learning Academy rugby pitch and Kent Phoenix AFC pay £30 per hour to hire the football pitch at Shepway Green.

10.4.5 Ownership, management and security of access

Shepway Green has secured community access.

Site	Ownership	Management	Security of access
New Line Learning Academy	New Line Learning Academy	New Line Learning Academy	Unsecured
Shepway Green	Maidstone Borough Council	Maidstone Borough Council	Secured

10.4.6 Geographical distribution

Both the pitches used for American Football are in Maidstone town, but as such are relatively central to the borough.

10.4.7 The views of stakeholders on pitch supply

Consultation with Maidstone Pumas AFC established that the facilities they use at the New Line Learning Academy meet all their requirements.

Consultation with Kent Phoenix AFC identified the following key issues:

- **Demand profile:** The club trains and operates year-round (excluding December and August). Youth American Football is based upon playing a small number of Tournament events at which teams attend to play multiple games. The club is geographically well-located to create a Regional hub for American Football.
- Existing use: At present the club trains on Sunday mornings from 1000 1300, using a training area comparable to an adult football pitch. It has an average turnout of 30 players aged 8-18 each week. with capacity to double this number without requiring more space. The club would like to increase the training sessions to include mid-weeks.
- Future use: The club is based at Shepway Community Centre, adjacent to Shepway Green, to work with local Youth organisations through SALUS (the community enterprise that runs the centre) to recruit players, develop links and promote American Football. This provides indoor facilities for the club to access during training sessions, as well as opportunities to provide classroom training and development. It is working with SALUS and MBC to investigate opportunities to develop the outdoor multi-use games area, to bring it up to the specification for American Football.

• Facilities needs: The club uses an area the size of an adult football for its training. The area is not marked and it does not require any goalposts. With access to the community centre, the club does not require use of the changing rooms at Shepway Green. For events, the club requires a further similar sized area at Shepway Green (no goal posts required) and the club would mark the pitches.

10.5 Assessment of current needs

To assess whether the current supply of pitches is adequate to meet existing demand an understanding of the situation at all sites available to the community needs to be developed. This is achieved by providing a brief overview for each site, which comprises

- A comparison between the carrying capacity of a site and how much demand currently takes place there. The carrying capacity of a site is defined as the amount of play it can regularly accommodate without adversely affecting its quality and use. Demand is defined in terms of the number of 'match equivalent' sessions at each site.
- An indication of the extent to which pitches are being used during their peak periods.

The site overviews identify the extent to which pitches are

- **Being overplayed:** Where use exceeds the carrying capacity.
- Being played to the level the site can sustain: Where use matches the carrying capacity.
- **Potentially able to accommodate some additional play:** Where use falls below the carrying capacity.

Given the use of the pitches used for American Football by other sports, the assessment of used capacity includes consideration of other pitch users to establish their carrying capacity.

Site	Pitches	Users	Weekly	Weekly	Weekly	Peak	Peak	Peak
			capacity	demand	balance	capacity	demand	balance
New Line	1	Academy use	1.0	2.0	-1.0	1.0	1.0	Balanced
Learning		Kent Phoenix AFC						
Academy		Maidstone Pumas AFC						
Shepway Green	1	Kent Phoenix AFC	1.0	1.5	-0.5	1.0	1.5	-0.5

The assessment shows that both pitches are overused on a weekly basis and that peak demand exceeds supply at Shepway Green. This is partly due to the poor quality and consequent limited carrying capacity of the pitch.

10.6 Assessment of future needs

10.6.1 Population growth

MBC's 'Strategic Housing Market Assessment' (2015) confirmed the objectively assessed housing need for the borough over the period 2011 to 2031 as 17,660 dwellings. Of these 8,335 have already been built or granted planning permission. This scale of development will increase the borough's population by 22,380 to 177,523 people by 2031. This will represent an increase of 14.4% over the 2011 census figure.

10.6.2 Potential changes in demand

Notwithstanding the data from the 'Active People' survey, which shows a fall of 37% in adult participation in the game since 2005, the emphasis on youth development in Maidstone makes it reasonable to project future needs based upon current demand levels (with any falling adult rates offset by increasing youth participation).

10.6.3 Site-specific pressures

Both the current pitches used for American Football in Maidstone are poor quality and overused. In both cases, increased capacity is required to sustain existing activity levels.

10.6.4 Potential changes in supply

Proposals to provide additional '3G' pitch capacity to address football, rugby union and rugby league needs would also potentially benefit American Football. Improvements to the Multi-use games area at Shepway Green Community Centre would add training facility capacity at that site.

10.6.5 Existing spare capacity

There is no spare capacity at pitches used for American Football in Maidstone at present.

10.6.6 Future American Football pitch needs

Future American Football pitch needs are modelled below using 'Team Generation Rates' (TGRs), which identify how many people in a specified age group in the borough are required to generate one team. These are then applied to projected changes in population to identify the likely number of teams in the future.

Team type	Age	Current	Current	TGR	Population	Teams	Extra	Extra
	range	population	teams		2031	2031	teams	pitches
Adult male	18-45	27,720	1	1: 27,720	31,712	1	0	0
Adult female	18-45	28,270	0	-	32,341	0	0	0
Boys junior	8-17	8,623	3	1: 2,874	9,865	3	0	0
Girls junior	8-17	8,687	0	-	9,938	0	0	0

Projected future demand by 2031 does not involve any additional team formation.

10.7 Key findings and issues

10.7.1 What are the main characteristics of current supply and demand?

- Overuse of two pitches: Both pitches are overused on a weekly basis and that peak
 demand exceeds supply at Shepway Green. This is partly due to the poor quality and
 consequent limited carrying capacity of both pitches.
- **Kent Phoenix AFC:** The club would like to expand its current activities by developing partnerships at Shepway Community Centre and extending its use of the adjacent Shepway Green.

10.7.2 Is there enough accessible and secured community use to meet current demand?

The pitch at New Line Learning Academy does not have secured community access and there is already insufficient capacity at both pitches used for American Football to meet all current demand.

10.7.3 Is the accessible provision of suitable quality and appropriately maintained?

Both pitches are rated as 'poor' quality, which further limits their carrying capacity.

10.7.4 What are the main characteristics of future supply and demand?

- **Population growth:** The population of the borough is projected to increase by 22,380 people by 2031. This represents an increase of 14.4% over the 2011 census figure.
- **Changes in demand:** The projected increase in population will not generate any additional teams by 2031.
- **Changes in supply:** Proposals to provide additional '3G' pitch capacity to address football, rugby union and rugby league needs would also potentially benefit American Football. Improvements to the Multi-use games area at Shepway Green Community Centre would add training facility capacity at that site.
- **Existing spare capacity:** There is a current collective deficit of 0.5 pitches in the peak period.
- *Future needs:* There are no projected additional future needs.

10.7.5 Is there enough accessible and secured provision to meet future demand?

Once the existing deficit of 0.5 pitches in the peak period has been met, there will be no additional pitch needs by 2031.

10.8 Scenario Testing

10.8.1 Introduction

Based upon the key findings and issues identified above, a number of scenarios have been examined, to identify the optimum approach to addressing needs.

10.8.2 Scenario 1: Improving grass pitch capacity

• **Rationale:** Improving the quality of the two grass pitches currently used for American Football in Maidstone would improve their carrying capacity and eliminate the current deficit.

- *Advantages:* The advantages of this scenario are as follows:
 - Both clubs could continue to use their current sites, where the ancillary facilities already meet their respective needs.
 - The cost of improving the drainage of grass pitches is relatively inexpensive and both pitches could potentially accommodate three or four match equivalents per week if the highest quality and maintenance ratings are achieved.
- **Disadvantages:** The disadvantages of this scenario are that the peak-time pitch capacity would remain unaltered, so there would still be a deficit of 0.5 pitches at Shepway Green in the peak period.
- **Conclusions:** Grass pitch improvements would not increase peak-time capacity sufficiently to meet current and future needs.

10.8.3 Scenario 2: Adding additional '3G' pitch capacity

- **Rationale:** There is a shortage of pitch capacity in Maidstone for football, rugby league and rugby union, that could be addressed by '3G' pitch provision that, with a rugby-based construction specification, could also meet the needs of American Football.
- Advantages: The advantages of this scenario are as follows:
 - The additional capacity provided by an artificial, all-weather surface would provide 25 hours per week of peak-time use.
 - The summer competitive seasons of rugby league and American Football complement the winter playing seasons for football and rugby, to create opportunities for complementary programming.
 - Basing both American Football clubs at a single '3G' pitch site would have the benefit of encouraging closer pathways between the youth and adult versions of the game.
- *Disadvantages:* The disadvantages of this scenario are as follows:
 - Both American Football clubs would have to leave their current sites, where the ancillary facilities support their activity programmes.
 - The cost of '3G' pitch provision is relatively high currently in the order of £850,000.
- *Conclusions:* Provision of a '3G' pitch to meet the needs of a range of sports offers an attractive option for enhancing local capacity.

10.9 Policy recommendations

10.9.1 Introduction

The recommendations in relation to American Football are made in the context of the National Planning Policy Framework (NPPF) which stipulates that existing open space including playing pitches, should not be built upon unless:

- An assessment has taken place which has clearly shown the open space to be surplus to requirements, or;
- The loss resulting from the proposed development would be replaced by equivalent or better provision in terms of quantity and quality, in a suitable location, or;
- The development is for alternative sport and recreation provision, the needs for which clearly outweighs the loss.

The following recommendations are arranged under the three main headings of 'protect', 'enhance' and 'provide'.

10.9.2 Protect

Recommendation 1 - Safeguarding existing provision: The Maidstone Playing Pitch Strategy comprises a robust and evidence-based assessment of current and future needs for American Football in the borough. The Strategy has identified a need to maintain local pitch capacity and to this extent, it will be important for all current community-used pitches to be retained. It is therefore recommended that existing planning policies continue to support the retention of all sites, based upon the evidence in the Playing Pitch Strategy. In the event that proposals to move pitches used for American Football do come forward, this will only be permissible they are replaced and meet policy exception E4 of Sport England's Playing Fields Policy. This states that 'the playing field or playing fields which would be lost as a result of the proposed development must be replaced by a playing field or playing fields of an equivalent or better quality and of equivalent or greater quantity, in a suitable location and subject to equivalent or better management arrangements, prior to the commencement of development'.

Recommendation 2 - Security of tenure: One of the sites used for American Football in Maidstone does not have security of tenure. Whilst there are no known threats of eviction, the loss of access to the New Line Learning Academy pitch would create a local deficit in provision. It is therefore recommended that efforts be made to secure a formal Community Use Agreement, to ensure that all current capacity can be assured.

10.9.3 Enhance

Recommendation 3 - Improving existing 'poor' quality provision: Pitch drainage is poor at Shepway Green and the New Line Learning Academy, which compromises usage capacity. Subject to resolving the security of tenure issues, it is recommended that the Academy should be supported to apply for external funding for pitch capacity enhancements, including the receipt of developer contributions (see below), subject to the resolution of the development of alternative options such as a '3G' pitch.

Recommendation 4 - Developer contributions (enhancements): The additional demand for American Football arising from the proposed housing development in Maidstone to 2031, will need be accommodated be enhancing current pitch capacity. It is therefore recommended that the action plan in the Maidstone Playing Pitch Strategy be used as the basis for determining facility enhancements that demonstrably relate to the scale and location of specific developments and that an appropriate level of financial contributions be sought under Section 106 or CIL arrangements, to cover the capital and revenue implications of the enhancements. To facilitate this, specific larger playing pitch projects should be listed as 'relevant infrastructure', under CIL Regulation 123.

10.9.4 Provide

Recommendation 5 - New facilities: Given the lack of capacity at the current sites, it is recommended that options for new provision should be investigated, either through providing additional '3G' pitch capacity or improved grass pitch carrying capacity at the current sites used.

Recommendation 6 - Developer contributions (new provision): As indicated above, some of the extra demand for American Football arising from the proposed housing development in Maidstone to 2031, will need to be accommodated through the provision of new pitches and facilities. It is recommended that the action plan in the Maidstone Playing Pitch Strategy be used as the basis for determining which proposed new facilities demonstrably relate to the scale and location of specific developments and that an appropriate level of financial contributions be sought under Section 106 or CIL arrangements, to cover their capital and revenue cost implications. To facilitate this, specific larger playing pitch projects should be listed as 'relevant infrastructure', under CIL Regulation 123.

10.10 Action Plan

10.10.1 Introduction

In the context of the high-level recommendations above, the tables below set out the hockey action plan to guide the implementation of the strategy. The abbreviations stand for MBC - Maidstone Borough Council and BAF - British American Football. The capital cost estimates are based upon Sport England's *Facility Costs - Second Quarter of 2018' (2018).

10.10.2 Key strategic actions

Issues	Action	Lead	Partners	Cost estimates	Priority
Increasing pitch	Commission a feasibility study to	MBC	Maidstone	£20,000 for feasibility	High
capacity	establish the options for expanding		Pumas	study to cover all	
	local pitch capacity, including an		Kent	sports.	
	artificial grass pitch shared with		Phoenix	£850,000 got new	
	other sports.		BAF	artificial grass pitch.	
	Subject to the outcome of the		(other	£500,000 for	
	feasibility study, provide new		governing	changing facilities.	
	community-secured facilities.		bodies of		
	·		sport)		
Securing	Ensure that policy provision is made	MBC	American	-	High
developer	to secure developer contributions		Football		
contributions	towards new and improved		Clubs		
	American Football facilities.		Developers		

10.10.3 Site specific actions

Site	Issues	Action	Lead	Partners	Cost estimates	Priority
New Line Learning Academy	Poor quality pitchNo security of tenure	 Improve pitch quality Investigate security of tenure 	New Line Learning Academy	Maidstone Pumas	£10,000 for pitch drainage	Medium
Shepway Green	Poor quality pitchMUGA needs resurfacing	Improve pitch qualityResurface MUGA	MBC	Kent Phoenix SALUS	£10,000 for pitch drainage £20,000 for MUGA	Medium

11 LACROSSE NEEDS IN MAIDSTONE

11.1 Organisational context

- *English Lacrosse Association:* The English Lacrosse Association is the governing body of the sport and supports the development of the game in Maidstone.
- Maidstone Lacrosse Club: The club affiliates to the English Lacrosse Association, is the
 premier lacrosse club in Kent and is based at the War Memorial Playing Field in Sutton
 Valance.

11.2 Strategic context

11.2.1 National Lacrosse strategy

The English Lacrosse Association's strategic plan National Lacrosse Strategy: Delivering More 2016 - 2020' (2016) contains the following priorities of relevance to Maidstone:

Vision: 'For Lacrosse to be recognised as a major team sport in England'.

Market positioning: The English Lacrosse Association will focus on male and female participation in the age range 10 - 30. This will encompass:

- School lacrosse to age 18, including after-school INTO programmes.
- Community Club expansion, using the INTO programmes on a 12-month a year basis.

Key priorities:

- Raising the profile of lacrosse.
- Expanding the lacrosse community.
- Improving world-level competitive performance.
- Being an effective organisation.

Facilities Issues: There is an identified action to develop greater access to appropriate facilities.

11.2.2 Neighbouring local authorities

There are no community-based Lacrosse clubs in neighbouring local authorities to Maidstone, although the games is played at education sites at Kent University's Tonbridge Campus and schools in Sevenoaks and Cranbrook.

11.2.3 Implications of the strategic context

Lacrosse is still seeking to expand as a sport and Maidstone is the only community club in Kent where the game can be played.

11.3 Lacrosse demand

11.3.1 Maidstone Lacrosse Club

The club has the following teams and also runs a junior section:

Club	Home ground	Men's teams	Women's teams
Maidstone Lacrosse Club	War Memorial Playing Field	2	1
	Sydney Wooderson Sports Centre		

11.3.2 Demand trends

- **National trends:** Sport England's 'Active People' survey does not record adult participation levels in Lacrosse but the number of members nationally affiliating to the English Lacrosse Association increased from 8,000 in 2009 to 17,000 in 2017.
- Local trends: Maidstone Lacrosse Club was established as a single men's team in 2008, added a second men's team in 2013 and a women's team in 2014. A junior programme was launched in 2015., so local participation figures have matched national growth trends.

11.3.3 Displaced demand

Consultation with the club indicated that some members are drawn from outside Maidstone borough, in particular players from the University of Kent.

11.3.4 Unmet demand

Unmet demand takes a number of forms:

- Teams may have access to a pitch for matches but nowhere to train or vice versa.
- Some pitches may be unavailable to the community.
- The poor quality and consequent limited capacity of pitches in the area and/or a lack of provision and ancillary facilities which meet a certain standard of play/league requirement.

Consultation with the club indicated that it is happy with the current facilities that it uses and that pitch capacity and availability does not constrain membership levels.

11.3.5 Latent demand

Whereas unmet demand is known to currently exist latent demand is demand that evidence suggests may be generated from the current population should they have access to more or better provision. There is no evidence of latent demand in the borough at present.

11.4 Lacrosse pitch supply in Maidstone

11.4.1 Quantity

Pitch provision used for Lacrosse in Maidstone is as follows:

Facility	Address	Pitch type
War Memorial Playing Field	North Street, Sutton Valance ME17 3HT	Adult football pitch
Sydney Wooderson Sports Centre	North St., Sutton Valence ME17 3HN	Sand-dressed AGP

11.4.2 Quality

The qualitative analysis of the above pitches was conducted using the football and hockey sport-specific non-technical visual inspections produced by the FA and England Hockey for Sport England's *Playing Pitch Strategy Guidance* (2013). The assessment generated the following scores:

Site	Pitch	Changing
War Memorial Playing Field	Standard	Poor
Sydney Wooderson Sports Centre	Standard	Good

11.4.3 Pitch maintenance

The maintenance of the pitches used for lacrosse in the borough is organised by the managers of each facility.

11.4.4 Ownership, management and security of access

The War Memorial Playing Field has secured community access, but the Sydney Wooderson Sports Centre does not.

Site	Ownership	Management	Security of access
War Memorial Playing Field	Sutton Valance Parish	Sutton Valance Parish	Secured
	Council	Council	
Sydney Wooderson Sports Centre	Sutton Valance School	Sutton Valance School	Unsecured

11.4.5 Geographical distribution

Both the pitches used for lacrosse are in Sutton Valance which is relatively central to the borough.

11.4.6 The views of stakeholders on pitch supply

Consultation with the South-east Regional Co-ordinator for England Lacrosse confirmed that:

- Kent is a priority in terms of development for the South East.
- England Lacrosse will be launching a new junior development programme, which will identify facilities to form small hubs where junior players can play Lacrosse. This is in the early stages and the governing body is unsure where the Kent hubs will be located.
- Lacrosse is a 'lodger' sport and can use any of the playing fields available (football, rugby or hockey).
- The most significant barrier to participation is access to floodlit areas for midweek training.

Consultation with the Chair of Maidstone Lacrosse Club confirmed that:

• The club plays competitive fixtures on Saturdays during the winter playing season at the War Memorial Playing Field in Sutton Valance. This involves over-marking a lacrosse pitch on the adult football pitch at the site. The changing facilities at the War Memorial Playing Field are poor quality.

- The club trains on the artificial hockey pitch at the Sydney Wooderson Sports Centre, with junior training in the sports hall at the same site.
- Current facilities provision meets all the club's needs.

11.5 Assessment of current needs

To assess whether the current supply of pitches is adequate to meet existing demand an understanding of the situation at all sites available to the community needs to be developed. This is achieved by providing a brief overview for each site, which comprises

- A comparison between the carrying capacity of a site and how much demand currently takes place there. The carrying capacity of a site is defined as the amount of play it can regularly accommodate without adversely affecting its quality and use. Demand is defined in terms of the number of 'match equivalent' sessions at each site.
- An indication of the extent to which pitches are being used during their peak periods.

The site overviews identify the extent to which pitches are

- **Being overplayed:** Where use exceeds the carrying capacity.
- Being played to the level the site can sustain: Where use matches the carrying capacity.
- **Potentially able to accommodate some additional play:** Where use falls below the carrying capacity.

Given the use of the pitches used for lacrosse by other sports in addition, the assessment of used capacity includes consideration of other pitch users to establish their carrying capacity.

• War Memorial Playing Field adult football pitch:

Site	Pitches	Users	Weekly	Weekly	Weekly	Peak	Peak	Peak
			capacity	demand	balance	capacity	demand	balance
War Memorial	1	Fisherman's Arms FC	2.0	2.0	Balanced	1.0	1.0	Balanced
Playing Field		Mangravet FC						
		Maidstone Lacrosse Club						

• Sydney Wooderson Sports Centre artificial grass pitch:

Site	Users	Peak capacity	Peak demand	Peak balance
Sydney Wooderson Sports Centre	Sutton Valance HC	25.0	8.5	+9.5
	Cobdown HC		5.0	
	Maidstone Lacrosse		2.0	

The assessment shows that the grass football pitch at the War Memorial Playing Field is currently used to capacity, but that there is some spare peak time capacity at the artificial grass pitch at the Sydney Wooderson Sports Centre.

11.6 Assessment of future needs

11.6.1 Population growth

MBC's 'Strategic Housing Market Assessment' (2015) confirmed the objectively assessed housing need for the borough over the period 2011 to 2031 as 17,660 dwellings. Of these 8,335 have already been built or granted planning permission. This scale of development will increase the borough's population by 22,380 to 177,523 people by 2031. This will represent an increase of 14.4% over the 2011 census figure.

11.6.2 Potential changes in demand

The rapid increases in participation in lacrosse in the past decade suggest that demand for the sport is likely to continue to increase, albeit from a low base.

11.6.3 Site-specific pressures

There are no known site-specific pressures at either of the pitches currently used by Maidstone Lacrosse Club, although the War Memorial Playing Field has no spare capacity to accommodate additional use.

11.6.4 Potential changes in supply

There are no known proposed changes to the supply of pitches used by Maidstone Lacrosse Club, although there is no secured community use at the Sydney Wooderson Sports Centre pitch, which is also likely to need to be re-surfaced in the relatively near future.

11.6.5 Existing spare capacity

There is some limited spare capacity at pitches at the Sydney Wooderson Sports Centre pitch.

11.6.6 Future lacrosse pitch needs

Future lacrosse pitch needs are modelled below using 'Team Generation Rates' (TGRs), which identify how many people in a specified age group in the borough are required to generate one team. These are then applied to projected changes in population to identify the likely number of teams in the future.

Team type	Age	Current	Current	TGR	Population	Teams	Extra	Extra
	range	population	teams		2031	2031	teams	pitches
Adult male	18-45	27,720	2	1: 13,860	31,712	2	0	0
Adult female	18-45	28,270	1	1: 28,270	32,341	1	0	0
Juniors	8-17	17,310	1	1: 17,310	19,803	1	0	0

Projected future demand by 2031 does not involve any additional team formation.

11.7 Key findings and issues

11.7.1 What are the main characteristics of current supply and demand?

The grass pitch at War Memorial Playing Field is currently used to capacity, but there is some spare capacity at the artificial grass pitch at the Sydney Wooderson Sports Centre.

11.7.2 Is there enough accessible and secured community use to meet current demand?

The pitch at the Sydney Wooderson Sports Centre does not have secured community access, so in the event that access was withdrawn, there would be insufficient provision to meet the needs of Lacrosse.

11.7.3 Is the accessible provision of suitable quality and appropriately maintained?

The changing facilities at the War Memorial Playing Field are rated as 'poor' quality, which detracts from the overall user experience. The pitch carpet at the Sydney Wooderson Sports Centre is rated as 'average' but is likely to need to be replaced in the relatively near future.

11.7.4 What are the main characteristics of future supply and demand?

- **Population growth:** The population of the borough is projected to increase by 22,380 people by 2031. This represents an increase of 14.4% over the 2011 census figure.
- *Changes in demand:* The projected increase in population will generate one additional team by 2031.
- Changes in supply: There are no proposed changes in pitch supply that will directly impact upon the needs of Maidstone Lacrosse Club, although since pitch usage is shared with football and hockey respectively, the needs of lacrosse will need to be overlaid with the other sports.
- **Existing spare capacity:** There is current spare capacity equivalent to 0.38 artificial grass pitches in the peak period at the Sydney Wooderson Sports Centre.
- **Future needs:** Additional future needs equate to demand equivalent to 0.5 grass pitches and 0.1 artificial grass pitches.

11.7.5 Is there enough accessible and secured provision to meet future demand?

With supply and demand of the grass pitch at War Memorial Playing Field balanced, there will be a deficit of 0.5 grass pitches for Lacrosse by 2031.

11.8 Scenario Testing

11.8.1 Introduction

Based upon the key findings and issues identified above, a scenario has been examined, to identify the optimum approach to addressing needs.

Ploszajski Lynch Consulting Ltd.

11.8.2 Scenario 1: Improving grass pitch capacity

- **Rationale:** Improving the quality of the grass pitch currently used for Lacrosse would improve its carrying capacity and eliminate the current deficit.
- *Advantages:* The advantages of this scenario are as follows:
 - The club could remain at its exiting site.
 - The cost of improving the drainage of grass pitches is relatively inexpensive and the pitch could potentially accommodate two additional match equivalents per week if the highest quality and maintenance ratings are achieved.
- **Disadvantages:** The disadvantages are that the changing facilities at War Memorial Playing Field are rated as 'poor' so will also need to be improved to optimise site usage.
- *Conclusions:* Grass pitch improvements and new or refurbished changing facilities at War Memorial Playing Fields would meet current and future needs.

11.9 Policy recommendations

11.9.1 Introduction

The recommendations in relation to Lacrosse are made in the context of the National Planning Policy Framework (NPPF) which stipulates that existing open space including playing pitches, should not be built upon unless:

- An assessment has taken place which has clearly shown the open space to be surplus to requirements, or;
- The loss resulting from the proposed development would be replaced by equivalent or better provision in terms of quantity and quality, in a suitable location, or;
- The development is for alternative sport and recreation provision, the needs for which clearly outweighs the loss.

The following recommendations are arranged under the three main headings of 'protect', 'enhance' and 'provide'.

11.9.2 Protect

Recommendation 1 - Safeguarding existing provision: The Maidstone PPS comprises a robust, evidence-based assessment of current and future needs for lacrosse in the borough. The Strategy identifies a need to maintain local pitch capacity so it will be important for all current community-used pitches to be retained. It is therefore recommended that existing planning policies continue to support the retention of all sites, based upon the evidence in the Playing Pitch Strategy. In the event that proposals to replace pitches used for lacrosse do come forward, this will only be permissible they are replaced and meet policy exception E4 of Sport England's Playing Fields Policy. This states that 'the playing field or playing fields which would be lost as a result of the proposed development must be replaced by a playing field or playing fields of an equivalent or better quality and of equivalent or greater quantity, in a suitable location and subject to equivalent or better management arrangements, prior to the commencement of development'.

Recommendation 2 - Security of tenure: One of the sites used for lacrosse in Maidstone does not have security of tenure. Whilst there are no known threats of eviction, the loss of access to the Sydney Wooderson Sports Centre pitch would create a local deficit in provision. It is therefore recommended that efforts be made to secure a formal Community Use Agreement, to ensure that all current capacity can be assured.

11.9.3 Enhance

Recommendation 3 - Improving existing 'poor' quality provision: The changing facilities at War Memorial Playing Fields are rated as 'poor', which compromises the user experience. Subject to resolving the security of tenure issues, it is recommended that Sutton Valance Parish Council should be supported to apply for external funding for pitch capacity enhancements, including the receipt of developer contributions (see below).

Recommendation 4 - Developer contributions (enhancements): The additional demand for lacrosse arising from the proposed housing development in Maidstone to 2031, will need be accommodated be enhancing current pitch capacity. It is therefore recommended that the action plan in the Maidstone Playing Pitch Strategy be used as the basis for determining facility enhancements that demonstrably relate to the scale and location of specific developments and that an appropriate level of financial contributions be sought under Section 106 or CIL arrangements, to cover the capital and revenue implications of the enhancements. To facilitate this, specific larger playing pitch projects should be listed as 'relevant infrastructure', under CIL Regulation 123.

11.9.4 Provide

Recommendation 5 - New facilities: Whilst improvements to the existing sites used for Lacrosse in the borough should meet all needs, if these cannot be implemented for any reason, it is recommended that options for new provision should be investigated.

Recommendation 6 - Developer contributions (new provision): As indicated above, if the extra demand for lacrosse arising from the proposed housing development in Maidstone to 2031, needs to be accommodated through the provision of new pitches and facilities, it is recommended that the action plan in the Maidstone Playing Pitch Strategy be used as the basis for determining which proposed new facilities demonstrably relate to the scale and location of specific developments and that an appropriate level of financial contributions be sought under Section 106 or CIL arrangements, to cover their capital and revenue cost implications. To facilitate this, specific larger playing pitch projects should be listed as 'relevant infrastructure', under CIL Regulation 123.

11.10 Action Plan

11.10.1 Introduction

In the context of the high-level recommendations above, the tables below set out the hockey action plan to guide the implementation of the strategy. The abbreviations stand for MBC - Maidstone Borough Council and MLC - Maidstone Lacrosse Club. The capital cost estimates are based upon Sport England's 'Facility Costs - Second Quarter of 2018' (2018).

11.10.2 Key strategic actions

Issues	Action	Lead	Partners	Cost estimates	Priority
Securing developer	Ensure that policy provision is	MBC	MLC	-	High
contributions	made to secure developer		Developers		
	contributions towards new and		_		
	improved lacrosse facilities.				

11.10.3 Site specific actions

Site	Issues	Action	Lead	Partners	Cost estimates	Priority
			_			
War	Poor quality	Provide new	Sutton	MLC	£200,000	High
Memorial	changing facilities	changing facilities	Valance	Football		
Playing Field			Parish	Foundation		
			Council			
Sydney	• No security of	• Secure	Sutton	MBC	£100,000 for	Medium
Wooderson	tenure	Community Use	Valence		pitch	
Sports Centre	• Pitch needs	Agreement	School		resurfacing	
	resurfacing	Resurface pitch				

12 APPLYING AND REVIEWING THE STRATEGY

12.1 Introduction

This section identifies the applications of the Maidstone Playing Pitch Strategy (PPS) and the mechanisms for reviewing it to ensure that it remains robust and up-to-date.

12.2 Strategy applications

The success of the PPS will be determined by how it is used. While the use of the PPS should be led by the Maidstone Borough Council, its application and delivery should be the responsibility of the project steering group involving other key local stakeholders including Sport England and the governing bodies of the pitch sports. The PPS has a number of applications:

12.2.1 Sports development planning

The PPS can be applied to help:

- Highlight, justify and make the case for sports development activities with particular sports, groups and clubs and in particular areas.
- Identify current and future trends and changes in the demand for individual sports and how they are played.
- Inform the work, strategies and plans of sporting organisations active in the area.
- Advocate the need to work with specific educational establishments to secure community use of their site(s).
- Develop and/or enhance school club links by making the best use of school sites where they have spare capacity and are well located to meet demand.

12.2.2 Planning policy

The PPS can be applied to help:

- Develop new, and review the effectiveness of existing, local planning policy (e.g. Local and Neighbourhood Plans) in line with paragraph 73 of the National Planning Policy Framework (NPPF).
- The implementation of local planning policy to meet the needs of the community in line with paragraph 74 of the NPPF.

12.2.3 Planning applications

The PPS can be applied to help:

• Inform the development of planning applications which affect existing and/or proposed new sports facilities provision.

- Inform pre-application discussions to ensure any subsequent planning applications maximise their benefit to sport and are developed in line with national (e.g. NPPF paragraph 74) and local planning policy.
- Sports clubs and other organisations provide the strategic need for development proposals
 thereby potentially adding support to their application(s) and saving them resources in
 developing such evidence.
- Maidstone Borough Council to assess planning applications affecting existing and/or proposed new playing pitch provision in line with national (e.g. NPPF paragraph 74) and local planning policy.
- Sport England and other parties respond to relevant planning application consultations.

The PPS can also be applied to help Maidstone Borough Council to meet other relevant requirements of the NPPF including:

- Taking account of and supporting local strategies to improve health, social and cultural wellbeing for all, and deliver sufficient community and cultural facilities and services to meet local needs (NPPF paragraph 17 - Core Planning Principles).
- Delivering the social, recreational, cultural facilities and services the community needs (NPPF paragraph 70).
- Planning positively for the development and infrastructure required in the area to meet the objectives, principles and policies of the framework (NPPF paragraph 157).
- Working with public health leads and health organisations to understand and take account
 of the health status and needs of the local population, including expected future changes,
 and any information about relevant barriers to improving health and well-being (NPPF
 paragraph 171).

12.2.4 Community Infrastructure Levy (CIL)

The PPS can be applied to help:

- Advocate the need for playing pitch provision to be taken into account when the local authority is developing and/or reviewing an approach to the CIL (Charging Schedule including the Regulation 123 list and Infrastructure Delivery Plan) and the wider benefits of doing so (e.g. improving health and wellbeing).
- Provide prioritised infrastructure requirements for sports facilities provision including deliverable sport, area and site-specific projects with costings (where known).

12.2.5 Funding bids

The PPS can be applied to help:

- Provide the evidence base and strategic need to support funding bids by a range of parties to a variety of potential funding sources.
- Inform potential bidders of the likely strategic need for their project.

12.2.6 Facility and asset management

The PPS can be applied to help:

- Ensure a strategic approach is taken to the provision and management of playing pitches.
- Inform the current management, strategies and plans of playing pitch providers e.g. local authorities (within the study area and neighbouring areas), leisure trusts and educational establishments.
- Share knowledge of how sites are managed and maintained, the lessons learnt and good practice.
- Highlight the potential of asset transfers and ensure any proposed are beneficial to all parties.
- Provide additional protection for particular sites over and above planning policy, for example through deeds of dedication.
- Resolve issues around security of tenure.

12.2.7 Public health

The PPS can be applied to help:

- Understand how the community currently participates in sport, the need for playing pitches and how this may evolve.
- Raise awareness of and tackle any barriers to people maintaining and increasing their participation.
- Highlight and address any inequalities of access to provision within the study area.
- Provide evidence to help support wider health and well-being initiatives.

12.2.8 Co-ordinating resources and investment

The PPS can be applied to help:

- Raise awareness of the current resources and investment (revenue and capital) going into the management, maintenance and improvement of playing pitch provision.
- Co-ordinate the current and any future resources and investment to ensure the maximum benefit to sport and that value for money is secured.

• Ensure the current and any future resources and investment are complimentary and do not result in their inefficient use.

12.2.9 Capital programmes

The PPS can be applied to help:

- Provide the evidence base to justify the protection and investment in playing pitch provision.
- Influence the development and implementation of relevant capital programmes (e.g. school refurbishment and new build programmes).

12.3 Monitoring delivery

A process should be put in place to ensure regular monitoring of how the recommendations and action plan are being delivered. This monitoring should be led by Maidstone Borough Council and supported by all members of, and reported back to, the steering group. Understanding and learning lessons from how the PPS has been applied should also form a key component of monitoring its delivery.

12.4 Keeping the strategy robust and up-to-date

Along with ensuring that the PPS is used and applied, a process should be put in place to keep it robust and up to date. This will expand the life of the PPS, providing people with the confidence to continue to both use it and attach significant value and weight to its key findings and issues, along with its recommendations and actions.

Sport England advocates that the PPS should be reviewed regularly from the date it is formally signed off by the steering group. This will help to maintain the momentum and commitment built up when developing the PPS. Taking into account the time to develop the PPS this should also help to ensure that the original supply and demand information is no more than two years old without being reviewed.

Sport England guidance advocates that the reviews should highlight:

- How the delivery of the recommendations and action plan has progressed and any changes required to the priority afforded to each action (e.g. the priority of some may increase following the delivery of others).
- How the PPS has been applied and the lessons learnt.
- Any changes to particularly important facilities and/or sites in the area (e.g. the most used or high-quality sites for a particular sport) and other supply and demand information, what this may mean for the overall assessment work and the key findings and issues.
- Any development of a specific sport or particular format of a sport.
- Any new or emerging issues and opportunities.

Sports Facilities and Playing Pitch Strategies

Stage 1: Equality Impact Assessment

1. What are the main aims purpose and outcomes of the policy change and how do these fit with the wider aims of the organization?

In accordance with the requirements of the National Planning Policy Framework, the Sports Facilities Strategy and the Playing Pitch Strategy identify current supply and demand for sports facilities/pitches throughout the borough, and forecast future demand to 2031 based on the population growth set out in the Maidstone Borough Local Plan (adopted 2017). Using a base date of 2016, the balance between supply and demand for each type of facility is assessed, in terms of the quantity, quality, accessibility and availability of the borough's indoor and outdoor sports facilities and playing pitches. The strategies ascertain the need for new facilities and upgrades to existing facilities, and include a number of alternative options/ recommendations as to how future demand may be met.

The strategies have been prepared by consultants PLC, using Sport England guidance, and have been developed in consultation with Sport England, Maidstone Leisure Trust, local sports facilities providers, neighbouring local authorities, Kent Sport, the governing bodies of sport, local sports clubs, parish councils, schools, and MBC's Strategic Planning and Leisure teams.

The objectives of the strategies are to:

- Provide an evidence base for use in planning, investment and sports development decisions.
- Refer to, and be in general accordance with, relevant national (including the National Planning Policy Framework), regional, sub-regional and local policies and priorities.
- Provide a clear picture of existing supply, surpluses, deficit and anticipated future demand for pitches by sport and age bracket.
- Assess the current supply of playing pitches including private facilities, with insight into the quality of these facilities and services, identifying possible future supply, including broad location and opportunities for opening up private sites for community use.
- Make reference to provision of facilities immediately adjacent to the Borough to ensure a full picture of local provision is available.
- Identify ways to increase opportunities for participation in sport and physical activity.
- Consult with key established user groups such as local teams, the local Sport and Physical Activity Alliance, the governing bodies of the pitch sports (NGB's), schools and education establishments and local key partners to apply local feedback to contextualise the results.

The strategies form part of the evidence base for the review of the adopted Maidstone Borough Local Plan 2017, but also inform the Council's future work streams and bids for external grant funding.

2. How do these aims affect our duty to:

- Eliminate unlawful discrimination, harassment and victimization and other conduct prohibited by the act.
- Advance equality of opportunity between people who share a protected characteristic and those who do not.
- Foster good relations between people who share a protected characteristic and those who do not.

During the preparation of the strategies statistical data was collected from a variety of sources, including Kent County Council, Maidstone Borough Council, Sport England, parish councils, and the sports providers and club users of facilities who have assisted in developing the strategies.

- Age: Data was collected on age, i.e. adult and youth club users.
- Sex (gender): Data was collected on sex, i.e. male and female users.
- Disability: Data was collected on access by disabled users.

The strategies concluded that, in some cases, the capacity of existing facilities could be extended by improvements to playing surfaces to increase carrying capacity, provision of floodlights for some outdoor facilities, and extended and reconfigured changing facilities to cater for simultaneous adult/junior and male/female usage. Further, poor quality or a lack of changing facilities reduces the quality of the playing experience, and may present child protection issues in relation to simultaneous male and female and adult and junior use of changing provision, deterring some potential participants. The extent of full disabled access to each facility, including the provision of access ramps, dedicated changing, toilets and car parking was considered as part of the overall qualitative assessment of facilities.

There is no evidence to support the following characteristics:

- Race
- · Religion or belief
- Gender reassignment
- Marital and civil partnership status
- Pregnancy and maternity
- Sexual orientation

3. What aspects of the service change including how it is delivered or accessed could contribute to inequality?

The strategies will be published on the website as part of the Council's technical evidence base. The findings and recommendations of the strategies will be given consideration through the review of the Maidstone Borough

Local Plan and as part of the work programme for HCL Committee. Their implementation could have implications for three of the nine protected characteristics: age, sex and disability.

The potential for inequality during the preparation of the Local Plan review is mitigated by (a) a minimum of two rounds of mandatory public consultation in accordance with national planning regulations, and (b) the Council's Statement of Community Involvement which sets out how the Council will undertake consultation on its plans. HCL Committee will introduce appropriate measures for any recommendations implemented through its work programme.

The equality impact will therefore be considered in more detail at a later stage as part of the democratic decision making processes. Public consultation will support and inform consideration of equalities impact so any necessary mitigations can be identified.

4. Will the policy have an impact (positive or negative) upon the lives of people, including particular communities and groups who have protected characteristics? What evidence do you have for this?

The implementation of the strategies through the Local Plan review and the HCL Committee work programme should have a positive impact for all residents, including those with protected characteristics, because the provision of new and improved sports facilities and pitches will be of benefit to all sectors of the community.

Local priorities as outlined in Kent Sport's 'Toward an Active Framework 2017' 9 key themes focus on Age, Sex and Disability and Diversity in general. Alignment with these local equalities priorities going forward and an ongoing commitment through consultation to build on our equalities evidence base should help ensure a positive impact.

This impact assessment will remain a live document that is revisited and updated going forward on this basis.

If the answer to the second question has identified potential impacts and you have answered yes to any of the remaining questions then you should carry out a full EQIA set out as stage 2 below.

Stage 2: Equality Impact Assessment

Name of Policy/Service/Function
Purpose
What are you trying to achieve with the policy / service / function?
Who defines and manages it?
Who do you intend to benefit from it and how?
,
What could prevent people from getting the most out of the policy / service /
function?

How will you get your customers involved in the analysis and how will you tell people about it?
Evidence
How will you know if the policy delivers its intended outcome / benefits?
How satisfied are your customers and how do you know?
What existing data do you have on the people that use the service and the wider population?
What other information would it be useful to have? How could you get this?
Are you breaking down data by equality groups where relevant (such as by

gender, age, disability, ethnicity, sexual orientation, marital status, religion and belief, pregnancy and maternity)?
Are you using partners, stakeholders, and councillors to get information and feedback?
Impact
Are some people benefiting more – or less - than others? If so, why might this be?
Actions
If the evidence suggests that the policy / service / function benefits a particular group – or disadvantages another - is there a justifiable reason for this and if so, what is it?
Is it discriminatory in any way?

Is there a possible impact in relationships or perceptions between different parts
of the community?
of the community.
What measures can you put in place to reduce disadvantages?
,
Do you need to consult further?
Have you identified any notantial improvements to sustamor service?
Have you identified any potential improvements to customer service?
Who should you tell about the outcomes of this analysis?

Have you built the actions into your Service Plan or Policy Implementation Plan with a clear timescale?
When will this assessment need to be repeated?

STRATEGIC PLANNING SUSTAINABILITY & TRANSPORTATION COMMITTEE

5th February 2019

Maidstone Local Plan Review: Call for Sites Information Pack including a New Garden Communities Prospectus

Final Decision-Maker	Strategic Planning Sustainability & Transportation Committee	
Lead Head of Service/Lead Director	Rob Jarman, Head of Planning & Development	
Lead Officer and Report Author	Sarah Lee, Principal Planning Officer (Strategic Planning)	
Classification	Public	
Wards affected	All	

Executive Summary

This report actions the Committee's decision of October 2018 to receive and approve the outline of the Call for Sites Information Pack. The Call for Sites is an important early step for the Local Plan Review. The information pack will provide valuable background information for those submitting potential development sites during the Call for Sites exercise. In addition to background information (part 1) and the submission form (part 3), a New Garden Settlement Prospectus (part 2) gives specific guidance for those promoting such large scale proposals in view of their particular complexity. The report also includes the proposed assessment form which will be used to evaluate the planning merits of the submitted sites. The Call for Sites is scheduled to open on Thursday 28th February.

This report makes the following recommendations to Strategic Planning Sustainability & Transportation Committee

That:

- 1. The Call for Sites Information Pack content, attached as Appendix 1, be agreed.
- 2. Delegated authority be granted to the Head of Planning & Development to finalise the Call for Sites documentation for publication.
- 3. The criteria in the Site Assessment Form, attached as Appendix 2, be agreed for the evaluation of potential sites in the Strategic Land Availability Assessment.

Timetable	
Meeting	Date
Strategic Planning, Sustainability & Transportation Committee	5th February 2019

Maidstone Local Plan Review: Call for Sites Information Pack including a New Garden Communities Prospectus

1. INTRODUCTION AND BACKGROUND

Call for Sites

- 1.1 One of the key evidence documents for the Local Plan Review is the Strategic Land Availability Assessment (SLAA). This is a technical document which evaluates the planning merits of potential development sites to help with their selection for the Local Plan Review (LPR).
- 1.2 A key, early step in the SLAA process is to undertake a Call for Sites exercise. The purpose of the Call is to find out about available land by issuing an invitation for potential sites for consideration. The Call for Sites will encompass the following uses;
 - Housing (including specialist housing e.g. housing for the elderly)
 - Offices (Use class B1a), Research & development (B1b), Light industry (B1c), General industry (B2-7) and Storage & distribution (B8)
 - Retail
 - Commercial leisure uses (e.g. hotels, gyms, cinemas)
 - Gypsy & Traveller/Travelling Showpeople accommodation
 - Nursing and care homes

Content of the Information Pack

- 1.3 This report actions the Committee's decision of October 2018 to receive and approve the outline of the Call for Sites Information Pack. The information pack is intended to provide key context, information sources and guidance which could help guide and frame the site submissions. The motivation is to encourage a diversity of sites to be submitted and for the submissions to be well thought out and supported, where possible, with appropriate technical studies.
- 1.4 The documents are aimed at landowners, developers, land promoters and their agents. The outline of the information pack (Appendix 1) has three main parts;
 - Background information
 - A New Garden Communities Prospectus
 - Submission form and guidance
- 1.5 **Background information**: In addition to introductory sections, the key aspects of this section are as follows;
 - a) A summary of our current knowledge on the amount and types of new development which the LPR will need to plan for. A more refined understanding of needs will emerge as the evidence base for the LPR is compiled (e.g. Strategic Housing Market Assessment; Economic Needs assessment; Gypsy & Traveller Accommodation Assessment);

- b) Commentary on the different types of sites. These concepts have been discussed informally at the Members' LPR workshops on 3rd September and 26th November 2018;
- c) Explanation of the adopted Local Plan's 'dispersed' strategy;
- d) Information about key national and local level environmental constraints which could impact on both the location and form of new development; and
- e) Acknowledgement that, in addition to those which are actively promoted through the Call for Sites, other sources of sites will be explored.
- 1.6 **New Garden Communities Prospectus:** The 2018 National Planning Policy Framework (NPPF) highlights that new garden communities can play a particular role in areas of high housing demand¹. New communities are an opportunity to plan for growth in a particularly comprehensive and coordinated fashion. In view of their complex nature and additional information requirements, a specific 'prospectus' has been prepared which covers the following topics;
 - a) A general description of the principles and qualities of new garden communities, drawing on what the Government and the Town & County Planning Association have said on the subject;
 - Further considerations relevant to this borough in particular. This includes some specific underpinning themes on page 18 of the Prospectus which the Committee may wish to give particular consideration to;
 - c) The potential role/s that MBC could take in the delivery of a new garden community;
 - d) The importance of deliverability and viability; and
 - e) Submission requirements. In addition to completing the standard Call for Sites submission form (see below), those submitting garden community proposals will be strongly encouraged to support their proposal with additional detail, in particular on infrastructure requirements and delivery, design, mix of uses, delivery trajectory and relevant technical studies.
- 1.7 Submission form and guidance: The guidance includes information on the technical studies which would be most useful to provide in support of submissions. Transport Assessment and Landscape and Visual Impact Assessment are likely to be of greatest value; the relevance of other technical reports will depend on the specific characteristics of the site (e.g. heritage assessment; minerals assessment; flood risk assessment). Those submitting sites are encouraged to demonstrate how barriers to their site's successful development can be overcome.
- 1.8 In July 2018 Council resolved that conceptual masterplanning should precede the Call for Sites. Since this decision, Members have received information and discussed the different conceptual types of sites which could contribute to the Local Plan Review² and the Information Pack elaborates further with analysis of what contribution these sites make in the

-

¹ Paragraph 72

² SPST 9th October 2018 and also the Members' LPR workshops on 3rd September and 26th November 2018

current Local Plan and their potential strengths and limitations. As outlined elsewhere, the potential spatial options will evolve as the Local Plan Review progresses; a key input will be the availability of land which is what the Call for Sites helps to answer. The Call for Sites is a 'policy off' exercise which should not itself be impacted by pre-judgements on potential spatial options.

Site assessment form

- 1.9 The planning merits of the submitted sites need to be evaluated using consistent and objective criteria and an assessment form created for this purpose is included in Appendix 2. The criteria largely mirror those used for the SLAA for the adopted Local Plan as the core planning considerations are little changed.
- 1.10 In addition to testing whether a candidate site is 'suitable' in planning terms, sites will also be assessed for their 'achievability' and their 'availability'. Together these factors would help the council to determine whether development of the required quality and type to meet identified needs is likely to be delivered on the ground.
- 1.11 The intention is that the assessment of the submitted sites will be led by MBC Planning. In terms of external expertise, KCC Highways officers have offered their technical support to review transport assessments and the KCC Minerals & Waste team has similarly agreed to help in respect of minerals assessments. KCC Archaeology and Ecology teams and the Environment Agency provided technical input to the site assessments for the adopted Local Plan and the potential for such targeted expert input will be explored again.
- 1.12 The fact a site receives a favourable assessment through the SLAA does not, of itself, mean that the site will go forward for inclusion in the LPR and/or that it must be granted planning permission in the future. The SLAA will inform the content of the LPR but, whilst important, it is not the end of the story. Other influences include the evidential studies on future development needs, the testing of infrastructure implications and deliverability (viability) considerations as well as the findings of Sustainability Appraisal (incorporating Strategic Environmental Assessment) and how the selection of sites and the selection of a preferred spatial strategy iterate and align.
- 1.13 Also, the Call for Sites is not the only source of potential sites and as a parallel exercise officers will explore other channels. The National Planning Practice Guidance provides some insight on this matter and lists other potential sources such as surplus public sector land, vacant and under-used land and buildings and withdrawn/refused planning applications (provided the principle of development was accepted). Sites revealed through these other sources will be assessed in the same manner, using the proforma from Appendix 2.

Next steps

- 1.14 Subject to the Committee's decision, the Call for Sites documents will be finalised. Delegated authority to the Head of Planning & Development is sought to;
 - Complete those sections of text currently explained in outline ('Brief background to the LPR'; 'Next steps'; 'Maidstone at a glance');
 - Format the documents to presentation standard, including all graphical content;
 - Minor wording/structural changes
- 1.15 As previously noted, the Call for Sites is aimed at landowners, developers, land promoters and their agents. It will be publicised using the following channels;
 - a) Notification sent to those on our Local Plan consultation database this includes landowners, developers and agents;
 - b) Letters (by email) to all parishes councils and North Loose Neighbourhood Forum;
 - c) Emails to MBC Councillors;
 - d) Notification to public sector landowners (e.g. KCC; NHS Trust; Network Rail; Ministry of Defence; Ministry of Justice etc.) and Registered Providers;
 - e) Notification to MBC Property and Economic Development & Regeneration teams
 - f) Article in Borough Insight (March edition);
 - g) Business representative groups;
 - h) Gypsy & Traveller representative groups;
 - i) Publication on the MBC website; and
 - j) Press release and public notice.
- 1.16 Those who have sent in site details early, pre-empting the Call for Sites, will be contacted and asked to make a formal submission using the form.
- 1.17 The Call for Sites will open on Thursday 28th February 2019 with the request that sites are submitted on/before Friday 24th May.

2. AVAILABLE OPTIONS

Information pack

- 2.1 Option A That the content of the information pack and the Call for Sites is progressed as outlined in the report and Appendix 1.
- 2.2 Option B That the information pack is not progressed or its content is substantially amended.
- 2.3 Option C That the publication of the Information Pack and the Call for Sites is delayed or deferred.
- 2.4 The purpose of the pack is to help inform those making Call for Sites submissions. The Call for Sites itself is integral to the Local Plan Review process as meaningful progress with the plan is contingent on

understanding which land is feasible and acceptable for development. Whilst there is no requirement in national policy or guidance that an information pack should accompany a Call for Sites, it is considered to have a worthwhile purpose, potentially helping to frame the content of the submissions and encouraging the submission of supporting technical studies.

2.5 Delay to the Call for Sites exercise will adversely impact on the timetable for the LPR agreed by Council in July 2018 as the information it generates is integral to the progression of the plan. The assessment of sites is a time-consuming process it its own right (based on the experience of the adopted Local Plan) and needs to be commenced early in the plan preparation process. Having an understanding of which land is potentially available and suitable for development enables the identification of potential spatial options to iterate and evolve. Also, meaningful progression of other aspects of the evidence base, such as infrastructure implications (including highways modelling) and air quality modelling, relies on information about locations/amounts of new development which in turn is contingent on the SLAA process.

Site assessment form

- 2.6 Option A that the criteria in the site assessment form in Appendix 2 is agreed.
- 2.7 Option B that the criteria in the site assessment form are not agreed, or are altered to include non-planning considerations.
- 2.8 In respect of the assessment form, officers advice is that there is no realistic alternative to using a standard form of some kind to ensure the planning merits of sites are evaluated in a transparent and consistent manner. To be objective and 'sound', the consideration factors must be limited to planning matters.

3. PREFERRED OPTION AND REASONS FOR RECOMMENDATIONS

3.1 For the reasons set out above, in both cases **Option A** is the recommended approach.

4. RISK

4.1 The risks associated with this proposal, including the risks if the Council does not act as recommended, have been considered in line with the Council's Risk Management Framework. We are satisfied that the risks associated are within the Council's risk appetite and will be managed as per the Policy.

5. CROSS-CUTTING ISSUES AND IMPLICATIONS

Issue	Implications	Sign-off
Impact on Corporate Priorities	Accepting the recommendations will 'add value' to the process of identifying sites for the Local Plan Review which in turn impacts positively across the full range of Strategic Plan Priorities 'Embracing growth and enabling infrastructure'; 'Safe, clean and green'; 'Homes and communities' and 'A thriving place'.	Rob Jarman, Head of Planning & Development
Risk Management	Already covered in the risk section.	Rob Jarman, Head of Planning & Development
Financial	The proposals set out in the recommendation are all within already approved budgetary headings and so need no new funding for implementation.	Section 151 Officer & Finance Team
Staffing	We will deliver the recommendations with our current staffing.	Rob Jarman, Head of Planning & Development
Legal	The approach presented accords with national policy and guidance and will ensure conformity with the plan making Regulations in regard to the development of the LPR.	Cheryl Parks, Mid Kent Legal Services (Planning)
Privacy and Data Protection	Accepting the recommendations will increase the volume of data held by the Council. We will hold that data in line with the General Data Protection Regulations and locally adopted policies.	Cheryl Parks, Mid Kent Legal Services (Planning)
Equalities	No equalities impact identified.	Equalities and Corporate

		Policy Officer.
Public Health	We recognise that the recommendations will not negatively impact on population health or that of individuals.	Rob Jarman, Head of Planning & Development
Crime and Disorder	No implications.	Rob Jarman, Head of Planning & Development
Procurement	No implications.	Rob Jarman, Head of Planning & Development

6. REPORT APPENDICES

The following documents are to be published with this report and form part of the report:

- Appendix 1: Outline for the Call for Sites Information Pack comprising background information, new garden communities' prospectus and submission form and guidance.
- Appendix 2: Site assessment proforma

7. BACKGROUND PAPERS

Nil.

TITLE PAGE:

Call for Sites Information Pack incorporating the 'New Garden Communities Prospectus' and Call for Sites Submission forms and guidance

This Information Pack has 3 components;

A – Essential background information - comprising context and key information on the types of candidate sites and locations and which follows the council's preparations for this early stage of the Local Plan Review process.

B – New Garden Communities Prospectus – the council wishes to provide as much guidance as possible to those considering submissions for urban extensions and new settlements to enable the council to give full consideration to these forms of new development, given their potential scale and implications. The council's guidance aligns with the Government's approach to these forms of development.

C – Call for Sites submission form and guidance on making a submission – in order for submissions to be considered fully, they should be submitted on the Call for Sites submission form, having regard to the associated guidance.

******************************* Photos/Illustration of construction scheme**********

<u>Section A – Background Information</u>

1 – Brief background on the Local Plan Review.

[This section will cover why the MBLP is being reviewed, it will explain the key stages for the Local Plan Review and outline the overall timetable.]

2 - Purpose and scope of the Call for Sites.

This Call for Sites exercise is the starting point for a piece of key evidence for the Local Plan Review, the Strategic Land Availability Assessment. The purpose of the Call for Sites is to gain information about potential sites for inclusion (allocation) in the Local Plan Review.

The council is inviting submissions for sites which could be suitable for;

- Housing (including specialist housing e.g. housing for the elderly)
- Offices (use class B1a)
- Research & development (B1b)
- Light industry (B1c)
- General industry (B2)
- Storage & distribution (B8)
- Retail
- Commercial leisure uses (e.g. hotels, gyms, cinemas)
- Gypsy & Traveller/Travelling Showpople accommodation
- Nursing and care homes

A submission could be relate to an individual site or it could cover a more expansive area suitable for a new garden community with a mix of uses and a diversity of housing types and tenures to deliver a substantial, sustainable new community.

The submission of a site, or even a favourable assessment of a site, does not mean that the site will automatically go forward for inclusion in the Local Plan Review and/or that it will be granted planning permission in the future. The planning merits of the sites submitted will be assessed using a consistent methodology and criteria. The site assessments will be compiled into the Strategic Land Availability Assessment as an evidential study to inform the content of the Local Plan Review.

3 – What do we know currently about the amount and type of development that will be needed?

Number and types of new housing: The Government's standardised method for calculating the number of new homes results in a minimum 'working' figure of approximately 1,200 homes/year for the borough. This figure, which will apply from 2022 when the Local Plan Review is adopted, is a significant uplift compared with the current Local Plan requirement of 883 homes/year. This inflated rate would need to be sustained for the council to maintain

its 5 year housing land supply and to continue to pass the government's Housing Delivery Test.

The time horizon for the Local Plan Review will be to at least 2037 to give the plan a 15 year time period at adoption. It is possible it will extend beyond 2037, particularly if this fits with accommodating large-scale development with long lead-in times. The exact requirement figure is also likely to change as a result of data updates and, more fundamentally, because the Government intends to revise its standardised approach.

As part of the Local Plan Review, the council will also undertake a Strategic Housing Market Assessment. This will address specific and specialist housing needs, such as;

- Affordable housing
- Plots of land suitable for custom and self-build housing there are currently 293
 people on the Self-build Register who have expressed an interest in self-build in the
 borough. 41 of these have selected Maidstone borough as their first choice location.
 3 associations, representing groups of potential self-builders, are also on the
 register.
- Housing for the elderly. This would include sheltered and extra-care housing but could also include housing which is designed, or can be easily adapted, so that older people can live in their own homes for longer.
- Build to Rent
- Care and nursing homes

If you consider that your site is particularly suited towards a specialist type of housing, please explain this in your submission.

Land and premises for business: As part of the Local Plan Review, the council will undertake work to help understand the nature and scale of future demand for new business land and premises.

Whilst information on exact requirements is yet to come, at this stage we can say that the Local Plan Review is likely to be particularly concerned with planning for offices (use classes B1a & b), industry (B1c and B2) and storage & distribution uses (B8), and also retail and commercial leisure uses (e.g. cinemas, gyms, hotels). The 2018 NPPF also highlights the potential for clusters or networks to be created of knowledge and data-driven, creative and high technology industries.

Land for Gypsy & Travellers' accommodation: The Call for Sites also encompasses land which could be suitable for Gypsy and Traveller and/or Travelling Showpeople accommodation. We will be undertaking a new Gypsy and Traveller Accommodation Assessment which will confirm how many additional pitches will be needed over the plan period.

Those promoting housing sites and locations, including new garden communities, should positively consider how Traveller pitches could be incorporated within their proposals.

4 - Types of candidate sites

Initial work undertaken by the council indicates that there are a number of site and broad location types which could be submitted through the Call for Sites exercise. It is possible, or even likely, that a blend of these types of sites and broad locations will feature in the Local Plan Review.

********INSERT A DIAGRAM SHOWING THE DIFFERENT APPROACHES ******

To provide context for submissions, the types of sites and broad locations are set out below;

Maidstone Town centre – sustaining the town centre as a focus for commercial activity – offices, shopping, entertainment and leisure – is likely to be instrumental to its future. The 2018 NPPF re-affirms a 'town centre first' approach to planning for 'main town centre uses'¹.

At the same time, increased levels of housing could help to revitalise the town centre – new residents would have easy access to the mix of attractions and facilities on their doorstep, whether they work in the town or use the good public transport links to work elsewhere.

The 2018 NPPF now incorporates a specific section about making the best use of land which, amongst other things, expects Local Plans to achieve significantly higher housing densities in town centres. A balance needs to be struck, however, between achieving increased densities and creating good quality places to live. Poor quality, high density development can lead to unacceptable issues in terms of internal space, access to outside communal green space and an unrealistic approach to parking demand for example.

The current town centre boundary can be found at page 32 of the adopted Local Plan and can also be found on the Policies Map using the following link; http://maidstone.addresscafe.com/app/exploreit/Default2017.aspx

Those submitting town centre sites should actively consider how to address such concerns and also consider whether the site has particular potential for mixed use development.

4 | Page

¹ Retail development (including warehouse clubs and factory outlet centres); leisure, entertainment and more intensive sport and recreation uses (including cinemas, restaurants, drive-through restaurants, bars and pubs, nightclubs, casinos, health and fitness centres, indoor bowling centres and bingo halls); offices; and arts, culture and tourism development (including theatres, museums, galleries and concert halls, hotels and conference facilities).

[photos of MBLP	town centre schemes	to he inserted	1
IDIIOLOS OI IVIDLE	town tentre striemes	to be inserted	l

Rest of Maidstone urban area – The 'rest of the urban area' comprises those parts of Maidstone beyond the town centre. The adopted Local Plan allocates a number of sites in this part of town, generally former institutional or commercial sites. There may be further such opportunities to be submitted through this Call for Sites exercise, including sites which are no longer suitable for their current use which could be re-purposed through the Local Plan Review, or ones which could be used more intensively.

We would also be interested to hear of housing estate renewal and regeneration schemes, likely to be led by Registered Providers, which could add to the number of new homes as well as upgrade the quality of existing housing stock.

[photos of MBLP	MUA schemes to be	inserted]
-----------------	-------------------	-----------

Edge of Maidstone – sites at the edge of Maidstone could contribute to modest outwards extension of the town. Such sites are most likely to be greenfield in nature. If your submission includes development that would be classed as an urban extension, please refer to the New Garden Communities heading below and the Garden Communities Prospectus in Section B of this document.

Possible issues that such sites could raise – and which those submitting sites should consider - include the ease of access to services and facilities and impact on the landscape setting of the town and countryside.

[photos of	MBLP edge of N	Maidstone schem	າes to be inser	ted1
The second secon				

In and at the edge of the most sustainable villages – As part of the Local Plan Review, we will confirm the hierarchy of settlements by looking at available services and facilities. In the adopted Local Plan, the hierarchy is as follows;

1 - Maidstone

2- Rural Service Centres

Marden, Staplehurst, Headcorn, Harrietsham, Lenham.

3 - Larger Villages

Sutton Valence, Boughton Monchelsea, Yalding, Coxheath, Hollingbourne

Those submitting sites in or adjacent to one these villages, or elsewhere, should actively consider how accessible the site is to key services and facilities (schools, healthcare, shops, public transport etc) and how, if needed, this can be improved. The 2018 NPPF confirms that housing in rural areas "should be located where it will enhance or maintain the vitality of rural communities. Planning policies should identify opportunities for villages to grow and thrive, especially where this will support local services".

......[photos of MBLP village schemes to be inserted]......

Countryside sites – new housing sites in the countryside, away from the identified villages and removed from services and public transport connections generally score more poorly in sustainability terms.

Those submitting such sites are recommended to clearly demonstrate how the sustainability shortcomings of their site will be addressed.

......[photos of MBLP countryside schemes to be inserted]......

New Garden Communities – new settlements and major urban extensions are a potential way to help meet the housing challenge the borough faces. This is an approach which has not been followed in Maidstone borough previously and so the council has produced a New Garden Communities Prospectus to provide as much guidance as possible to those considering submissions for urban extensions and new settlements.

New garden communities need to be of a sufficient scale to deliver meaningful supporting infrastructure. The Government defines 'garden villages' as being of between 1,500 and 10,000 homes and 'garden towns' as being of 10,000+ homes².

The benefits of new garden communities could include:

- new settlements or neighbourhoods which can be comprehensively planned and coordinated from the outset;
- a single location where the houses will be built out over a number of years, resulting in a significant number of new homes overall;
- an integrated approach to the supporting infrastructure, facilities and mix of uses is achieved as part of the overall masterplanning for the new settlement or neighbourhood; and,
- the prospect of achieving mixed, balanced communities through the supply of a range of types and tenures of housing.

_

² Garden Communities Prospectus, August 2018

The council is keen to receive submissions for new garden communities, recognising that the 2018 NPPF specifically highlights the role that such an approach can play in areas of high housing demand like Maidstone.

Small sites - the 2018 NPPF includes a new requirement for Local Plans to identify sites for at least 10% of the housing requirement on small sites of 1ha or less. We would welcome the submissions for such small sites (noting that the lower site size threshold for submissions is 5 dwellings/0.25ha).

[photos of small site schemes to be inserted]
Brownfield sites – we would also welcome brownfield site submissions. The 2018 NPPF ncludes the expectation that best use will be made of brownfield sites.
[photos of brownfield schemes to be inserted]

5 – Local Plan Review Spatial Strategy

The current, adopted Local Plan follows a 'dispersed' approach to the distribution of new development in the borough. Housing allocations are primarily focused in and at the edge of Maidstone town (67%) with lesser amounts at the borough's main villages (24%) and very limited numbers on sites in the countryside (8%). The plan identifies larger scale 'broad locations' at Lenham (1,000 homes) and Invicta Barracks (1,300 homes) and in the town centre (940 homes).

This dispersed approach has, and continues to be, a highly deliverable one; the Council is currently meeting and exceeding its requirements for both the housing delivery test and the 5-year housing land supply. The diversity of sites and locations means that a number of different housebuilders can be building on different sites at the same time, serving differing segments of the local housing market. Supply is not dependent on a limited number of housebuilders. The dispersed approach has also meant that best use can be made of the capacity within existing facilities and infrastructure.

The table below shows how many homes have and will be built in the borough between 2011 and 2031 as a result of the adopted Local Plan compared with the 'baseline' at 2011. When the growth is 'annualised' it reveals the relative, average scale of growth year on year.

	2011 baseline number of homes ³	Estimated additional homes at 2031 (excl. future windfall)	Equivalent to x%/year	% share of additional homes
Maidstone	1,195	2,174	9.1%	13%
Town Centre ⁴				
Maidstone	45,008	9,338	1.1%	54%
Urban Area				
Rural Service	5,832	3,512	3%	20%
Centres				
Larger Villages	3,066	734	1.2%	4%
Countryside	12,489	1,456	0.6%	8%

Lenham Broad Location is an example where detailed plan-making is being progressed through a neighbourhood plan, led by Lenham Parish Council. The parish council has appointed its own expert support and is working positively to advance a neighbourhood plan which will provide for 1,000 new homes and associated infrastructure. Consultation on the 'pre-submission' neighbourhood plan finished in October 2018 and the parish council is on track to produce its draft plan early in 2019.

Further information is awaited from the Ministry of Defence in order that further planning around Maidstone Barracks can be undertaken and the council is continuing to work with the Defence Infrastructure Organisation in that regard. We are also now experiencing development coming forward at the Springfield sites at the edge of Maidstone Town Centre.

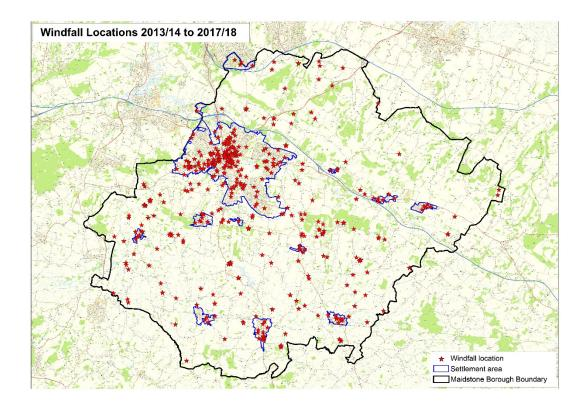
A key aspect of the Local Plan Review will be to identify and test alternative ways that the new development requirements can be met (i.e. the different spatial options). Work on potential strategies is ongoing and options will iterate and evolve as more information and evidence comes forward as the LPR progresses. Knowledge of the availability of sites revealed by the Call for Sites will be an important input to the decisions around what are reasonable and realistic spatial options.

It is also important to note that windfall (non-allocated) development makes an important contribution to Maidstone's housing land supply. The dispersal of windfall development generally matches the dispersed strategy contained in the adopted Local Plan and is illustrated in the below map.

-

³ Estimated figure using Local Land & Property Gazetteer records

⁴ Boundaries are as defined in the adopted Local Plan



'Business as usual' i.e. the dispersed approach is, on the face of it, a potential option. It is possible, or maybe even likely, that a continuation of this current approach would not secure the uplift in supply needed as a result of the Government's new housing requirements. A different or adapted approach may be needed and this could include a new garden community or communities and indeed a 'blended' approach may be the way forwardwhereby a diversity of smaller sites in combination with a new community or communities ensures that the inflated annual rate supply of new homes can be sustained.

...... [Photos of Maidstone schemes to be inserted]......

<u>6 – Environmental constraints information</u>

The council has undertaken work illustrating key national and local constraints that apply to the borough. The map provided further on in this document illustrates the location of nationally significant environmental designations in the borough;

- Special Areas of Conservation (SAC)
- Sites of Special Scientific Interest (SSSI)
- Green Belt
- Kent Downs Area of Outstanding Natural Beauty (AONB)
- Conservation Areas
- Flood risk zones (FZ)
- Ancient woodland

You may also wish to refer to the Local Plan Policies Map, via the link below, which sets out the precise boundaries of these designations;

http://maidstone.addresscafe.com/app/exploreit/Default2017.aspx

The location and details of listed buildings, scheduled ancient monuments and historic parks and gardens can be searched for on Historic England's website using link below;

https://historicengland.org.uk/listing/the-list/map-search?clearresults=true

Information on archaeological sites and buildings can be found here;

http://webapps.kent.gov.uk/KCC.HeritageMaps.Web.Sites.Public/Default.aspx

The 2018 NPPF confirms that veteran trees are an 'irreplaceable habitat'. It also signals, in respect of development on agricultural land, that areas of poorer agricultural land quality should be preferred to those of a higher quality (Grades 1,2,3a). The boundaries of the post 1988 agricultural land classifications and the agricultural land classification (provisional) can be accessed from the Department for Environmental, Food & Rural Affairs interactive map, via the link below:

https://magic.defra.gov.uk/MagicMap.aspx

The map provided further on in this document shows the location of designations which have a particular local significance;

- Landscapes of Local Value (LLV) designated in the current Maidstone Borough Local Plan.
- Air Quality Management Area (AQMA)
- Local Nature Reserves (LNR) and Local Wildlife Sites (LWS)

The precise locations of the Landscapes of Local Value, Local Nature Reserves and Local Wildlife Sites can be interrogated on the council's interactive Policies Map, via the link below;

http://maidstone.addresscafe.com/app/exploreit/Default2017.aspx

The Maidstone AQMA boundaries can be viewed on the Department for Environmental, Food & Rural Affairs interactive map, via the link below;

https://uk-air.defra.gov.uk/aqma/maps

Parts of the borough are identified as Minerals Safeguarding Areas in the Kent Minerals & Waste Local Plan prepared by Kent County Council. The plan setting out the implications of this designation and a map showing the extent of the safeguarding areas are available here;

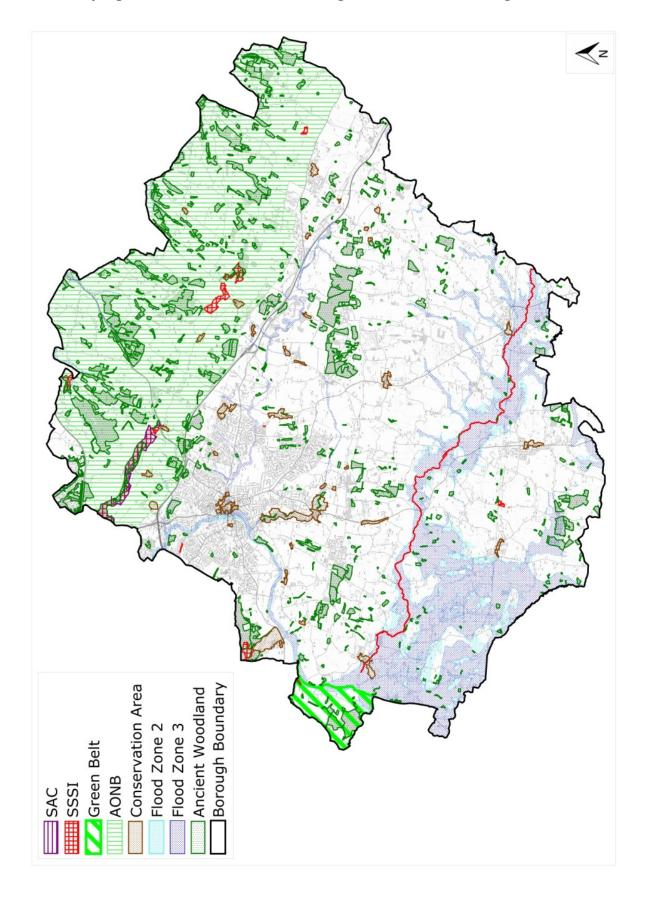
https://www.kent.gov.uk/about-the-council/strategies-and-policies/environment-waste-and-planning-policies/planning-policies/minerals-and-waste-planning-policy

Appendix 1

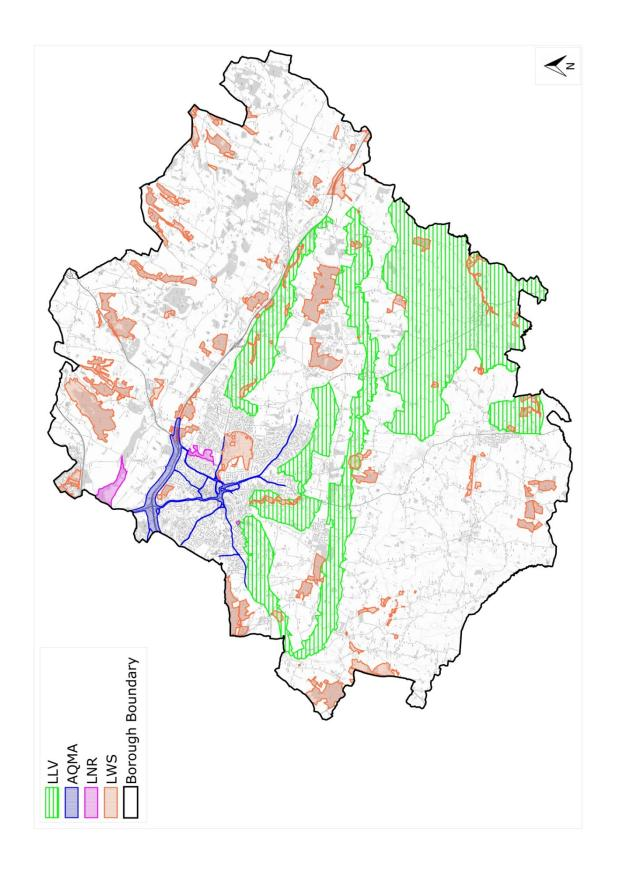
Alternatively, the minerals safeguarding areas can be view via the Local Plan interactive map, via the link below;

 $\underline{\text{http://maidstone.addresscafe.com/app/exploreit/Default2017.aspx}}$

Nationally significant environmental designations in the borough



Locally significant environmental designations in the borough



7 – Other sources of supply

There are also several other forms of development supply that the Council will consider as part of the Local Plan Review and will feed into the Strategic Land Availability Assessment. This includes planning applications that have been refused or withdrawn, land in the local authority's ownership and surplus and likely to become surplus public sector land. The full list is set out in the government's National Planning Policy Guidance:

https://assets.publishing.service.gov.uk/government/uploads/system/uploads/attachment_data/file/575032/Type of site and potential data source.pdf

8 - Next steps

[This will explain that proposals will be objectively assessed by MBC, and include general timelines for the Local Plan Review]

TITLE PAGE Section B – New Garden Communities Prospectus <u>Introduction</u> The council wishes to provide as much guidance as possible to those considering submissions for urban extensions and new settlements. This will allow the council to give full consideration to these forms of new development, given their potential scale and implications. The council's guidance aligns with the government's approach to these forms of development. We are keen to receive submissions for new garden communities, recognising that the 2018 NPPF specifically highlights the role that such an approach can play in areas of high housing demand like Maidstone. In order for submissions to be considered fully, they should be submitted on the Call for Sites submission form, having regard to the associated guidance as well as the matters set out in this Prospectus. ****** Illustration of urban space *****************

Maidstone at a glance

[Short description of the borough, main attributes, travelling distances/times to London/ports etc,]

****** Map showing the borough in its wider context, including proximity to London, proximity to key links and direction arrow to ports etc. ****************

New Garden Communities – A Potential Role in Maidstone Borough?

******* Illustration – a positive new urban street scene **********

New Garden Communities – Description and Principles

New garden communities need to be of a sufficient scale to deliver meaningful supporting infrastructure. The Government defines 'garden villages' as being of between 1,500 and 10,000 homes and 'garden towns' as being of 10,000+ homes⁵. They can be new, freestanding settlements or a new neighbourhood created through a major extension to an existing urban area. In either case, they are areas which are comprehensively planned and co-ordinated from the outset where the new homes and other forms of development will be built over an extended number of years.

⁵ Paragraph 5, Garden Communities Prospectus 2018 MHCLG

New garden communities also offer the prospect of achieving mixed, balanced communities through the supply of a range of types and tenures of housing and a highly integrated approach to the provision of supporting infrastructure, facilities and mix of uses. This integration, co-ordination and delivery-focus are likely to be best achieved by taking a masterplanning approach to the delivery of the new garden community.

Within its Garden Communities Prospectus, the Government has an inspirational view of what garden communities can be⁶;

"We want to see vibrant, mixed use communities where people can live, work and play for generations to come – communities which view themselves as the conservation areas of the future. Each will be holistically planned, self-sustaining and characterful."

The council wishes to draw attention in particular to the Garden Community qualities that are contained in the Government's prospectus. These are provided in the following extract:

"Garden community qualities

High quality place-making is what makes garden communities exemplars of large new developments, and all proposals must set out a clear vision for the quality of the community and how this can be maintained in the long-term, for instance by following Garden City principles. Although we are not imposing a particular set of development principles on local areas, we do expect proposals to demonstrate how they will meet and embed the key qualities below.

- a. **Clear identity** a distinctive local identity as a new garden community, including at its heart an attractive and functioning centre and public realm.
- b. **Sustainable scale** built at a scale which supports the necessary infrastructure to allow the community to function self-sufficiently on a day to day basis, with the capacity for future growth to meet the evolving housing and economic needs of the local area.
- c. **Well-designed places** with vibrant mixed use communities that support a range of local employment types and premises, retail opportunities, recreational and community facilities.
- d. **Great homes** offer a wide range of high quality, distinctive homes. This includes affordable housing and a mix of tenures for all stages of life.
- e. **Strong local vision and engagement** designed and executed with the engagement and involvement of the existing local community, and future residents and businesses. This should include consideration of how the natural and historic environment of the local area is reflected and respected.

-

⁶ Paragraph 3, Garden Communities Prospectus 2018 MHCLG

- f. **Transport** –integrated, forward looking and accessible transport options that support economic prosperity and wellbeing for residents. This should include promotion of public transport, walking, and cycling so that settlements are easy to navigate, and facilitate simple and sustainable access to jobs, education, and services.
- g. **Healthy places** designed to provide the choices and chances for all to live a healthy life, through taking a whole systems approach to key local health & wellbeing priorities and strategies.
- h. **Green space** generous, accessible, and good quality green and blue infrastructure that promotes health, wellbeing, and quality of life, and considers opportunities to deliver environmental gains such as biodiversity net gain and enhancements to natural capital.
- i. **Legacy and stewardship arrangements** should be in place for the care of community assets, infrastructure and public realm, for the benefit of the whole community.
- j. **Future proofed** designed to be resilient places that allow for changing demographics, future growth, and the impacts of climate change including flood risk and water availability, with durable landscape and building design planned for generations to come. This should include anticipation of the opportunities presented by technological change such as driverless cars and renewable energy measures. "7

********** Image of good garden community ************

The Council also wishes to draw attention to the Town & Country Planning Association 'Garden city principles'⁸;

"The Garden City Principles are a distillation of the key elements that have made the Garden City model of development so successful, articulated for a 21st century context. Taken together, the principles form an indivisible and interlocking framework for the delivery of high-quality places.

A Garden City is a holistically planned new settlement which enhances the natural environment and offers high-quality affordable housing and locally accessible work in beautiful, healthy and sociable communities. The Garden City Principles are an indivisible and interlocking framework for their delivery, and include:

- Land value capture for the benefit of the community.
- Strong vision, leadership and community engagement.
- Community ownership of land and long-term stewardship of assets.
- Mixed-tenure homes and housing types that are genuinely affordable.

ш

⁷ Paragraph 13, Garden Communities Prospectus 2018 MHCLG

⁸ https://www.tcpa.org.uk/garden-city-principles

- A wide range of local jobs in the Garden City within easy commuting distance of homes.
- Beautifully and imaginatively designed homes with gardens, combining the best of town and country to create healthy communities, and including opportunities to grow food.
- Development that enhances the natural environment, providing a comprehensive green infrastructure network and net biodiversity gains, and that uses zero-carbon and energy-positive technology to ensure climate resilience.
- Strong cultural, recreational and shopping facilities in walkable, vibrant, sociable neighbourhoods.
- Integrated and accessible transport systems, with walking, cycling and public transport designed to be the most attractive forms of local transport."

The council believes that the above mentioned qualities and principles should act as a key point of reference for those considering proposals for urban extensions or new settlements.

New Garden Communities – Further Considerations

The council is keen to ensure that submissions are genuinely **deliverable** and will expect the **land value uplift** to be used to fund essential infrastructure. An important dimension will be how developers/landowners will work with the council in this regard – will the homes will be delivered through clear partnership arrangements to capture land value to secure all necessary infrastructure?

Local community engagement, involvement and support is also likely to be instrumental to delivering a successful proposal. Those people who are most closely impacted by the new garden community proposal will need an understanding of the benefits that the development will bring and will likely welcome opportunities for meaningful influence on the specific details of the proposal. Arrangements for the stewardship of community assets could be important in sustaining their benefits for the whole community in the longer term.

In addition to its regulatory role as planning authority, the council would also want and need to take a role as **community leader**, potentially taking on the role of advocate for the new garden community (or communities) both locally and more widely, in particular with funding bodies.

****** Imag	e of community	, engagement	· ************************************

An important aspect to achieving a mixed and balanced community will be ensuring that the **new homes match the diversity of local needs** and offer variety and choice, including in terms of affordability and tenure. This will likely include specialist provision in response to evidenced needs, such as housing for the elderly, serviced plots for custom and self-build and Gypsy & Traveller pitches.

A successful garden community is likely to contain a **genuine mix of uses.** Making realistic provision for additional employment floorspace will mean that some residents will be able to work locally. A local centre can contain a range of local shops, services and facilities; leisure and community uses; open space; formal recreation space and sports facilities. **Supporting facilities and services** that the residents will also need should be considered within the development as a whole, including schools, health centres, sports and leisure facilities, community buildings.

****** Image/photo of community hub *********

A new garden community is a particular opportunity to set an exceptional standard of building and urban design. Some underpinning **themes** which a new garden community should have particular regard to are;

- Creating a distinctive place to live at a sustainable scale which responds to local character in the heart of Kent
- Providing a clear, holistic masterplan that places the new development in an integrated way within it surrounding area
- Giving residents the best opportunities to follow healthy lifestyles, allowing
 activity to be built into their daily lives and providing opportunities to buy and
 grow healthy food along with ensuring that health services are close at hand
- That generous amounts of green space, landscaping, trees and hedgerows are
 integrated into the design of the development with the purposes of achieving
 biodiversity net gain, an attractive setting for development, informal recreational
 space, and attractive walking and cycling links
- Integrated and accessible transport choices, with a particular emphasis on active modes (walking and cycling), public transport and low emission technologies
- Buildings and places designed with a strong focus on energy efficiency, reduced carbon emissions and climate change mitigation.
- Exceptional connectivity through superfast broadband

<u>New Garden Communities – The Role of MBC</u>

As noted earlier in the prospectus, an important dimension will be how developers/landowners will work with the council. The council echoes the Government's proposition that "strong local leadership is crucial to developing and delivering a long-term vision for these new communities"⁹.

If a new garden community or communities are to be part of the preferred way forward in this borough, roles for the council could include the following;

⁹ Paragraph 11, Garden Communities Prospectus 2018 MHCLG

- Local planning authority establishing the planning policy framework for the new community, directing its detailed masterplanning and delivering consents through the development management process
- Partner (possibly a lead partner) to secure funding from Governmental agencies
- Advocate for the new garden community, including with other public sector bodies and neighbouring authorities
- Active role in land assembly
- Investor, including as a possible landowner
- Role as an overarching 'master-developer'

Your submissions should set out how you will work with the council to bring forward your new garden community.

Deliverability & viability

This prospectus has already touched on the importance of deliverability. The Government identifies "the delivery of a new garden community is a complex, long term project which will deliver homes over a number of decades." ¹⁰ This means that interested parties must have a concerted approach to deliverability from the outset.

Promoters of new garden communities should give particular consideration to how barriers can be overcome and delivery can be accelerated, as well as sustained, over longer time periods. Measures which may be utilised are;

- A clear role for a master developer
- Opportunities for multiple suppliers including SME builders to accelerate and sustain delivery rates.
- Setting out roles, responsibilities, timeframes and commitments of key parties through, for example, a Memorandum of Understanding with the council and/or other key parties. This should progress to a Planning Performance Agreement in due course
- Collaboration between landowners/developers and the council on bids for funding (including forward funding)

Submission requirements

Those submitting proposals for new garden communities to provide between 1,500 and 10,000+ new homes as part of a mixed use development should elaborate on their proposal by providing supporting information covering the matters set out in this prospectus with a particular focus on the following aspects;

.

¹⁰ Paragraph 14, Garden Communities Prospectus 2018 MHCLG

- a plan showing the area covered by the submission, detailing the extent of different landownerships and interests
- the proposal numbers/amount of different types of housing and how the site will deliver a diversity of housing types and tenures
- details of proposed layout of uses across the development and how the development integrates with the adjoining area
- the details of supporting uses, such as employment, local shopping and community facilities, which will be needed as part of the new community, <u>and</u> how these will be delivered in conjunction with the new homes;
- details of the supporting infrastructure schools, healthcare, transport
 improvements, formal and informal green space that will be required to make the
 new community a sustainable and highly desirable place to live, <u>and</u> how this will be
 funded and delivered in conjunction with the new homes;
- how best use will be made of the existing physical and social infrastructure in the locality;
- the scope for environmental benefits to be achieved in conjunction with the development, for example gains in biodiversity through the creation of new habitats;
- a development trajectory for the site, specifying the measures that will be employed to accelerate housing delivery rates;
- any significant constraints to development and how these will be overcome;
- Programme of technical studies to evidence the proposal likely to include
 - Transport & highways
 - Ecology and protected habitats and species
 - Arboricultural and hedge surveys
 - Heritage including archaeology
 - Flood risk assessment and hydrology
 - Ground conditions and contamination
 - Air quality
 - Utilities and services
 - Topography
 - Landscape and visual impact
 - Minerals
- Your expectations of the council and how you will work collaboratively with the council in the delivery of the proposal; and
- What delivery vehicle and governance arrangements you envisage using.

Responses to these points should be provided as part of the 'additional information' section of the Call for Sites submission form.

<u>SECTION C – Submission guidance notes and submission form</u>

In order for submissions to be considered fully, they should be submitted on the Call for Sites submission form, having regard to the associated guidance contained in this and previous sections of the Call for Sites Information Pack.

Guidance Notes on making a submission

For your site to be considered, please complete the dedicated Call for Sites form for each site you wish to submit. The form is available to download here; (weblink to be added).

Please ensure you include a map (preferably on an OS base and at 1:1250 scale) outlining the exact boundaries of the whole site and distinguishing the part(s) that you consider suitable for development.

Site size threshold: This Call for Sites, is for sites capable of delivering 5 or more dwellings or economic development on sites of 0.25 hectares (or 500 square metres of floor space) and above in line with the thresholds in the NPPG.

Supporting Studies: You are strongly encouraged to submit relevant technical reports, akin to what might be required at outline planning application stage, in support of your submission. The studies should focus on the high level impacts of the site's development (based on an indicative scheme) and identify what measures will be put in place to address those impacts. The following are likely to be particularly relevant;

• **Transport Assessment** – Previous experience has shown that the impact of proposed developments on the existing highways network can often be the critical consideration.

For larger schemes where a Transport Assessment (TA) is required it is important to show that the cumulative impact of developments is transparently considered in the submission. This will normally involve, at least, localised modelling of impacts (particularly junctions) on a cumulative basis and the commensurate mitigation should the cumulative impact be above the design capacity of the network. Mitigation may well be a combination of capacity improvements (capable of passing the safety audits) and delivering robust sustainable transport".

For smaller sites of up to 100 dwellings a Transport Statement (TS) would provide the appropriate level of detail.

All TS/TA reports should be prepared in accordance with the planning practice guidance on 'Travel Plans, Transport Assessments and Statements' (March 2014,

Ministry of Housing, Communities and Local Government). Consideration must be given to whether a suitable and safe access can be created with the public highway (including additional emergency/secondary access points for larger sites in accordance with Manual for Streets and Kent Design Guide) in addition to investigation of road safety implications, accessibility to sustainable transport infrastructure and services and, particularly importantly, network capacity impacts.

Site promoters are encouraged to seek advice from the Highway Authority. A preapplication charge will apply for a formal written response (see link below).

https://www.kent.gov.uk/waste-planning-and-land/planning-applications/planning-advice/highway-pre-application-advice

Landscape & Visual Impact Assessment — A landscape and visual appraisal should be submitted in all cases where sites are in, or adjacent to, sensitive landscapes (land with an international, national, regional or local designation). In other cases, submissions should include an assessment of viewpoints.

The reports should focus on a baseline study and identification of constraints and opportunities with an appraisal of direct and indirect landscape and visual effects and consider the potential for mitigation and enhancement. Visual assessments should establish where the site is visible from, who the receptors are, and the nature of those views and visual amenity.

The scope and content will vary on a case by case basis but should broadly comply with the principles of the Guidelines for Landscape and Visual Impact Assessment, third edition (GLVIA 3).

Other assessments which may be relevant according to the specific characteristics of the site and/or the use proposed are;

- Flood Risk Assessment
- Phase 1 habitat survey
- Tree survey
- Minerals Assessment a site within a minerals safeguarding area which has the
 potential to sterilise the mineral shall be accompanied by a Minerals Assessment
 (unless it is covered by one of the exceptions in Policy DM 7 (as amended) of the
 Kent Minerals and Waste Local Plan 2013-30. Further information on the scope and
 content can be found in the Minerals and Waste Safeguarding Supplementary
 Planning Document which is available here: <a href="https://www.kent.gov.uk/about-the-council/strategies-and-policies/environment-waste-and-planning-policies/pl

<u>policies/minerals-and-waste-planning-policy#tab-1</u>. Proposals which would adversely affect the continued lawful operation of minerals management, transportation and production facilities and waste management facilities are also covered (see Policy DM8 of the KMWLP).

- Town centre uses sequential and impact assessments in accordance with the NPPF
- Air Quality Impact Assessment

Note on availability: It is important that the submission includes confirmation from the landowner (or the person in legal control of the site) that the site will be available for the development being proposed. This is key to demonstrating that the site is genuinely available.

Addressing barriers to development: those submitting sites should take a pro-active approach to identifying possible barriers to the successful development of their site and how these can and will be addressed in conjunction with their proposal.

Please submit your site form, plan and supporting information by xx date to;

- By email to ldf@maidstone.gov.uk; or
- By post to;

Strategic Planning – Call for Sites
Maidstone Borough Council
Maidstone House
King Street
Maidstone

ME15 6JQ

SUBMISSION FORM

Internal use only:	
Site reference:	Respondent id:

Section 1: Contact details

		Please tick
1. Name		
2. Organisation		
3. Address		
4. Telephone no.		
5. Email address		
6. Your status (please tick all	Land Owner	
that apply)	Planning consultant	
	Land agent	
	Registered Social Landlord	
	Developer	
	Other (please specify below)	

If you are representing another person, please provide their name, address and contact details:

	Please tick
7. Name	
8. Organisation	
9. Address	
10.Telephone no.	

	T	
11.Email address		
12.Their status (please tick all	Land Owner	
that apply)	Planning consultant	
	Land agent	
	Registered Social Landlord	
	Developer	
	Other (please specify below)	
13.Do you have the		
landowners		
permission to		
submit this		
submit this site? 14. If you are n landowner,	not the landowner, or are not working on behalf or the site is in multiple ownerships then please name, address and contact details of the (s):	
submit this site? 14. If you are not landowner, provide the	or the site is in multiple ownerships then please name, address and contact details of the	
submit this site? 14. If you are not landowner, provide the	or the site is in multiple ownerships then please name, address and contact details of the	
submit this site? 14. If you are not landowner, provide the	or the site is in multiple ownerships then please name, address and contact details of the	
submit this site? 14. If you are not landowner, provide the	or the site is in multiple ownerships then please name, address and contact details of the	
submit this site? 14. If you are not landowner, provide the	or the site is in multiple ownerships then please name, address and contact details of the	
submit this site? 14. If you are not landowner, provide the	or the site is in multiple ownerships then please name, address and contact details of the	
submit this site? 14. If you are not landowner, provide the	or the site is in multiple ownerships then please name, address and contact details of the	
submit this site? 14. If you are not landowner, provide the	or the site is in multiple ownerships then please name, address and contact details of the	
submit this site? 14. If you are not landowner, provide the	or the site is in multiple ownerships then please name, address and contact details of the	

Section 2: Site details

		Please tick
15.Site name		
16.Site address		
17.Grid reference (Easting/Northing)		
18.Site area (ha)		
19.Description of site characteristics (e.g existing buildings, points of access, boundaries)		
20.Current land use		
21.Is the site brownfield / greenfield		
22.Relevant planning history (please quote planning application references)		
23.What uses is the site being promoted for: (Please tick all that apply and for mixed use sites the percentage for each use)	Housing Specialist housing (e.g. extra care, students, sheltered housing, self-build custom house build, please specify) Office(B1a) Research and Development (B1b) Light industry (B1c) General Industry(B2) Specialist Industrial (B3 to B7)	

Storage and Distribution (B8)

Retail

(Please specify)

Leisure

(e.g. hotels, gym, night clubs, please specify)

Gypsy and Traveller / Travelling Showpeople pitches

Community uses

(e.g day nurseries, schools, colleges, libraries, public halls, medical or health services, please specify)

Other

(please specify)

Please attach a map (preferably on an ordnance survey base and at 1:1250 scale) outlining the exact boundaries of the whole site and the part(s) that may be suitable for development.

Section 3: Suitability

		Please tick
24.Accessibility (please tick all that apply and provide known details)	Access (e.g. where does the site have access to the highway and what is the access)	
	Public Transport (type and proximity)	
	Services (e.g. education, health, shops)	
	Utilities (e.g. gas, electric, water, sewage, broadband)	
	Other (please specify below)	
25.Policy constraints (Please tick all that apply and provide	Area of Outstanding Natural Beauty	
details)	Ancient Woodland	
	Sites of Special Scientific Interest	
	Green Belt	
	MBLP Landscapes of Local Value (Policy SP17)	
	Local Nature Reserves	

	Local Wildlife Sites	
	Special Area of Conservation	
	Heritage (e.g. Conservation Area, Listed buildings)	
	Archaeology	
	Tree Preservation Order(s) / Veteran Trees	
	Air Quality Management Area	
	Other (please specify below)	
26. Tangible and	Flood risk	
infrastructure constraints (please tick all that apply and provide details)	Drainage	
	Contamination /pollution	
	Land stability	
	Public Rights of Way	

	Utilities (underground)	
	Pylons	
	Hedgerows	
	Ecology (including ponds)	
	Neighbour/residential amenity	
	Other (please specify below)	
27.Please provide details on how identified constraints will be overcome (e.g. through mitigation) Please attach studies as separate documents to this form		

Section 4: Availability

Commencement: Completions:

Section 5: Achievability

34.Would the development be new build, involve a conversion or both?	
35.On housing sites would the development provide affordable housing? (Please state types)	
36.Are you aware of any exceptional issues that may affect site viability? (please specify)	
37.What, if any measures may be required to make the site viable for the development proposed?	

Section 6: Additional Information

This section of the submission form should be used to provide any other information in support of your site.

For those making submissions for new garden communities, please use this section to explain how you meet the requirements set out in the Prospectus in Section B of this Information Pack. In particular, please remember to explain how you will work with the council to deliver your new garden communities proposal.

W:\LOCAL PLAN REVIEW\Evidence Base\Strategic Land Availability Assessment\Call for Sites\Call for Sites Information Pack incorporating a New Garden Communities Prospectus v5.docx

1. SITE INFORMATION	
Reference number	
Site name/address	
Landowner	
Agent	
Greenfield/Brownfield	
Site area (ha)	
Proposal yield	
Site location	
Town Centre, Urban, adjacent to	
urban, MBLP Rural Service	
Centre, adjacent to MBLP Rural	
Service Centre. MBLP Larger	
Village, MBLP adjacent to Larger	
Village, Rural	
Site source (e.g. Call for Sites)	

2. SITE ASSESSMENT/SUITABI	LITY
Site description (including	
topography and surrounding land	
uses)	
Current use	
Planning and other designations	
(AONB, greenbelt etc)	
Planning history	
Has site previously been	
considered in Local Plan Inquiry	
Landscape/townscape impact –	
including reference to Landscape	
Character Assessment 2012 (inc.	
long distance views); cumulative	
landscape impact; existing	
screening	
Ecological Impacts (inc. SSSI & local wildlife sites within or	
adjacent to site)	
Trees (inc. TPO, ancient	
woodland within and adjacent to	
site and veteran trees)	
Agricultural land quality	
Heritage impacts (Listed building,	
conservation area)	
Archaeology (SAM etc.)	
PROW (within or near site)	
Highways	
Site access	
 Impact on wider highway 	
network	
Access to strategic/main	
highway network	

 Availability of public transport/walking/cycling 		
Access to services –		
distances from bus stop/rail		
station/shop/GP/school		
Impacts on existing residential		
amenity		
Availability of utilities		
infrastructure – e.g.		
water/gas/electric/broadband		
Air quality		
Noise		
Land contamination		
Flood Risk (zone/drainage)		
Affordable housing		
Self-build Custom Housing		
building provision		
Density		
Suitability - assessment		
conclusion		
(including any refinements to		
proposal and mitigation required)		
2 AMATIADTITTV		
3. AVAILABILITY Is the whole site available, are		
Is the whole site available, are		
Is the whole site available, are there any barriers for the		
Is the whole site available, are there any barriers for the proposed use:		
Is the whole site available, are there any barriers for the proposed use: e.g.		
Is the whole site available, are there any barriers for the proposed use: e.g. • No existing uses		
Is the whole site available, are there any barriers for the proposed use: e.g. • No existing uses • Willing landowner		
Is the whole site available, are there any barriers for the proposed use: e.g. • No existing uses • Willing landowner • Willing developer		
Is the whole site available, are there any barriers for the proposed use: e.g. • No existing uses • Willing landowner • Willing developer • Existing tenancy or lease		
Is the whole site available, are there any barriers for the proposed use: e.g. • No existing uses • Willing landowner • Willing developer • Existing tenancy or lease agreement		
Is the whole site available, are there any barriers for the proposed use: e.g. • No existing uses • Willing landowner • Willing developer • Existing tenancy or lease		
Is the whole site available, are there any barriers for the proposed use: e.g. • No existing uses • Willing landowner • Willing developer • Existing tenancy or lease agreement • Legal constraints		
Is the whole site available, are there any barriers for the proposed use: e.g. No existing uses Willing landowner Willing developer Existing tenancy or lease agreement Legal constraints Planning history	Market	Affordable
Is the whole site available, are there any barriers for the proposed use: e.g. • No existing uses • Willing landowner • Willing developer • Existing tenancy or lease agreement • Legal constraints • Planning history	Market	Affordable
Is the whole site available, are there any barriers for the proposed use: e.g. No existing uses Willing landowner Willing developer Existing tenancy or lease agreement Legal constraints Planning history	Market	Affordable
Is the whole site available, are there any barriers for the proposed use: e.g. • No existing uses • Willing landowner • Willing developer • Existing tenancy or lease agreement • Legal constraints • Planning history Timing (when could the site be delivered)	Market	Affordable
Is the whole site available, are there any barriers for the proposed use: e.g. • No existing uses • Willing landowner • Willing developer • Existing tenancy or lease agreement • Legal constraints • Planning history Timing (when could the site be delivered) Now – 2027	Market	Affordable
Is the whole site available, are there any barriers for the proposed use: e.g. No existing uses Willing landowner Willing developer Existing tenancy or lease agreement Legal constraints Planning history Timing (when could the site be delivered) Now – 2027 2027-2032 2032-2037 Availability conclusion	Market	Affordable
Is the whole site available, are there any barriers for the proposed use: e.g. No existing uses Willing landowner Willing developer Existing tenancy or lease agreement Legal constraints Planning history Timing (when could the site be delivered) Now – 2027 2027-2032 2032-2037 Availability conclusion (developer assessment valid, any	Market	Affordable
Is the whole site available, are there any barriers for the proposed use: e.g. No existing uses Willing landowner Willing developer Existing tenancy or lease agreement Legal constraints Planning history Timing (when could the site be delivered) Now - 2027 2027-2032 2032-2037 Availability conclusion (developer assessment valid, any barriers to development and	Market	Affordable
Is the whole site available, are there any barriers for the proposed use: e.g. No existing uses Willing landowner Willing developer Existing tenancy or lease agreement Legal constraints Planning history Timing (when could the site be delivered) Now – 2027 2027-2032 2032-2037 Availability conclusion (developer assessment valid, any	Market	Affordable
Is the whole site available, are there any barriers for the proposed use: e.g. No existing uses Willing landowner Willing developer Existing tenancy or lease agreement Legal constraints Planning history Timing (when could the site be delivered) Now - 2027 2027-2032 2032-2037 Availability conclusion (developer assessment valid, any barriers to development and	Market	Affordable

4. ACHIEVABILITY	
Identification of any abnormal	
costs or other constraints to development which would prevent	
or delay this site being delivered	
Achievability conclusion	
5. CONCLUSIONS	
Suitability	
Availability	
Availability	
Deliverability	
,	
Overall conclusion	
Actual yield	